



Middlesex Water Company was incorporated as a water utility company in 1897 and owns and operates regulated water utility and wastewater systems in New Jersey, Delaware and Pennsylvania. The Company also operates water and wastewater systems under contract on behalf of municipal and private clients in New Jersey and Delaware.

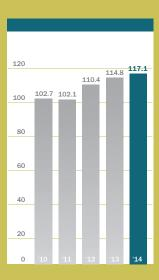
The Company's common stock trades on the NASDAQ Global Select Market under the symbol MSEX.

OUR VISION

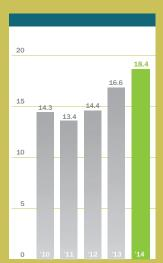
FINANCIAL HIGHLIGHTS

(Millions of Dollars, Except per Share Data)			
	2014	2013	2012
Operating Revenues	\$117.1	\$114.8	\$110.4
Operations and Maintenance Expenses	59.1	60.7	60.5
Depreciation	11.4	11.0	10.4
Income and Other Taxes	22.1	20.8	19.2
Interest Charges	5.6	5.8	6.7
Net Income	18.4	16.6	14.4
Earnings Applicable to Common Stock	18.3	16.4	14.2
Basic Earnings per Share	1.14	1.04	0.90
Diluted Earnings per Share	1.13	1.03	0.90
Cash Dividends Paid per Share	0.76	0.75	0.74
Utility Plant	583.4	556.8	535.6
Return on Average Common Equity	9.5%	8.9%	8.0%

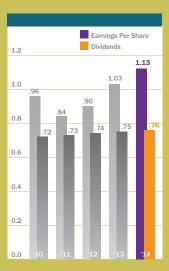
OPERATING REVENUES



INCOME



EARNINGS AND DIVIDENDS



WATER NO OTHER RESOURCE HAS ITS TREMENDOUS POWER TO QUENCH, TO HEAL, TO GROW, TO SOOTHE, TO CLEANSE, TO ENERGIZE, TO PROTECT, AND TO SUSTAIN LIFE ITSELF.



DEAR VALUED SHAREHOLDER:

Perceptions have been shared with me over time that the water and wastewater industry is a "sleepy" business. Those perceptions have never been more misguided than in the current environment. Dynamic changes in technology, business models and mindsets around the value of water and its relationship to wastewater and energy are all contributing to an evolution that is increasingly providing opportunity for investors and customers. Middlesex Water Company has embraced this evolution and your management team is working to capitalize on these opportunities for the benefit of all our stakeholders; our shareholders, our customers and our employees. "The Power of Water" is truly a theme that has vast operational and financial implications to the lives and businesses of so many individuals and entities that are becoming increasingly interconnected


around the globe as to "all things water."


As a water utility for over 118 years, and a steward of water resources, we're humbled by the tremendous responsibility of bringing clean, safe drinking water to hundreds of thousands of people across several states. We take this responsibility seriously and work tirelessly and transparently to deliver this resource so necessary to human survival. Our complementary skills in the wastewater business, and more recently our partnership in the renewable energy business, are additional examples of the logical convergence of these services in a manner that benefits shareholders and customers alike.

Investor-owned entities still comprise a relatively small portion of the overall water and wastewater market. Increased national attention on aging utility infrastructure, the loss of critical utility skills to a retiring baby boomer generation, a continually-increasing

8,990
HYDRANTS
MAINTAINED









focus on the need to protect our environment and the role of renewable energy in the water and wastewater sectors are all contributing to increased awareness of the vital role that wellcapitalized, well-managed investor-owned water and wastewater utilities can play in meeting these challenges. My recently completed term in 2014 as President of the National Association of Water Companies has provided me with a number of opportunities to speak on behalf of your Company, and our industry, in advocating for private sector solutions to the many challenges and opportunities facing our industry in the coming years. As we work at Middlesex Water Company to deliver profitable growth in this continually-evolving environment, we do not compromise the faithful execution of our operational plans for service quality and financial results. Some highlights from our achievements in these areas in 2014 are described below.

PURSUING NEW OPPORTUNITIES

We completed the multi-year process to assume ownership for the next 50 years of the water system at Dover Air Force Base in Dover, Delaware in October. Through this rigorous process, we have established your Company as a credible partner to the U.S. Department of Defense as we are now providing high-quality service in full operation at the Base. We are pursuing additional opportunities in this area as the military is seeking to privatize the water and wastewater operations at a number of additional facilities throughout the country.



Services we provide are essential to ensuring adequate fire protection, economic growth and quality of life.

meetersterieridessississiste

Renewable energy projects that are complementary to our water and wastewater businesses remain a strategic focus as the traditional silos across the water, wastewater and energy sectors continue to break down. The water and wastewater industries are increasingly recognizing the inherent synergies in these vital utility services. Although occurring slowly, legislation and regulation are also beginning to reflect this dynamic in various parts of the country, and are increasingly serving as catalysts for high quality projects that produce benefits for investors, customers and the environment. Technologies such as anaerobic digestion, bio-fuels and others are providing exciting business opportunities and are becoming increasingly important catalysts to accelerating investor interest in the design, construction and operation of these projects.

MAINTAINING RELIABLE AND SUSTAINABLE UTILITY SERVICES

Although the growth opportunities we are pursuing are exciting, we never lose sight of the critically important work that continues in our regulated utility operations to maintain reliability and overall quality, and to help ensure our utility services are sustainable for the long term. In 2014, various capital projects were implemented in furtherance of these objectives. The general categories of capital projects included: 1) utility infrastructure replacements, 2) additional sources of supply as a result of wellfield rehabilitation, 3) interconnection of previously independent systems in Delaware,

4) treatment plant upgrades, 5) information technology infrastructure upgrades and 6) various other improvements of a more routine nature. In addition, we installed more than 1,500 new service lines to accommodate organic customer growth.

We completed an additional phase of our annual RENEW program in New Jersey in 2014 where we cleaned and cement-lined over 25,800 linear feet of previously unlined 6-inch and 8-inch cast iron pipe and upsized smaller mains to increase pressure and flows. We continue to rehabilitate, rather than replace, these mains where cleaning and lining is determined to be the most operationally and financially prudent approach.

TIMELY RECOVERY FOR INFRASTRUCTURE INVESTMENT

A fundamental element of continued delivery of financial results for shareholders is effective navigation of the utility rate-setting process. Our capital programs are designed to ensure we spend no more and no less than necessary to sustain reliable utility service both for today and for the next generation. Timely and adequate rate Decisions from our economic regulators are essential to meeting these needs, and are equally important to providing proper recognition of the critical role of our shareholders in deploying capital for these infrastructure investments. Our regulators recognized this dynamic in rendering Decisions in two important proceedings in 2014, one for Middlesex Water Company in New Jersey and another for

Tidewater Utilities, Inc. in Delaware. Our ability to reach reasonable settlements with all parties in these proceedings, as opposed to fully litigating these proceedings, resulted in new rates becoming effective sooner than would have otherwise occurred, and in amounts that may have been at greater risk in protracted fully litigated proceedings.

Regulation at the Federal level has brought additional attention in recent years to the importance of sound corporate governance practices. While your Company has always employed professional governance processes, we continue to benchmark our governance model against market trends and we continue to implement prudent refinements. Our Enterprise Risk Management program that has been in place since 2007 is not only mature but it continues to be a cornerstone in our overall corporate governance framework, with Board-level responsibility for helping to identify and manage enterprise risk.

A WELL-TRAINED WORKFORCE

We continue to invest in our employees' training and development, and we continue to reap the benefits of their hard work in terms of both operational excellence and acknowledgment of their contributions by third parties outside the Company. In 2014, various employees were recognized for their ongoing leadership roles across a variety of industry, community and philanthropic efforts.

We made further investments in our employees in 2014 by launching a formal mentoring program. The program is intended to identify and nurture talent for further value to customers and shareholders while simultaneously seeking to provide additional career development opportunities for program participants.

Your Board of Directors approved an increase in the Common dividend for the 42nd consecutive year. Our history of annual dividend increases, while simultaneously growing earnings in amounts sufficient to maintain various financial metrics.

continued to demonstrate our long-standing ability to return value to shareholders on a current and sustained basis.

In order to further enhance services for our shareholders, we migrated our registrar and transfer agent functions to Broadridge Corporate Issuer Solutions, Inc. This change resulted in the addition of various electronic and other resources available to accommodate our shareholders' needs.

We were joined in March by Jay L. Kooper, Vice President, General Counsel and Secretary. Jay's legal background is supplemented by his considerable experience in the energy and regulatory arenas.

I would like to thank Dr. John C. Cutting, Ph.D., who will be retiring from your Board of Directors after 18 years of dedicated service, effective with the 2015 Annual Meeting of Shareholders. Dr. Cutting's engineering, project management and scientific background have been invaluable to the Board, as was his leadership as Chair of the Pension Committee and his service on the Board's Audit and Ad Hoc Pricing Committees. The Board, officers and employees of the Middlesex Water family of companies are deeply grateful for his professional expertise, enthusiastic support and long record of outstanding service.

We look forward to advancing progress on our plans and strategies in 2015 and we thank you for your continued loyal support.

Dennis W. DollChairman, President and

Chief Executive Officer





UNITED STATES SECURITIES AND EXCHANGE COMMISSION

WASHINGTON, DC 20549

FORM 10-K

(Mark One)		ECTION 13 OR 15(d) OF THE SECURITIES EXCHANGE ACT OF 1934 al year ended December 31, 2014	1
		OR O SECTION 13 OR 15(d) OF THE SECURITIES EXCHANGE ACT OF	
Ш	1934	O SECTION 13 OR 15(d) OF THE SECURITIES EACHANGE ACT OF	
	For the transition period from	to	
	Commi	ission File Number 0-422	
		EX WATER COMPANY registrant as specified in its charter)	
	New Jersey	<u>22-1114430</u>	
	(State of Incorporation)	(IRS employer identification no.)	
	(Address of princip	Road, Iselin New Jersey 08830 al executive offices, including zip code) (732) 634-1500 ephone number, including area code)	
	Securities registere	ed pursuant to Section 12(b) of the Act:	
	Title of Each Class: Common Stock, No Par Value	Name of each exchange on which registered: The NASDAQ Stock Market, LLC	
	Securities registered	d pursuant to Section 12(g) of the Act: None	
Indicate b	by check mark if the registrant is a well-kn	own seasoned issuer, as defined in Rule 405 of the Securities Act.	
		Yes □ No ☑	
Indicate b	by check mark if the registrant is not require	red to file reports pursuant to Section 13 or Section 15(d) of the Act.	
		Yes □ No ☑	
Exchange Act		ed all reports required to be filed by Section 13 or 15(d) of the Securities or for such shorter period that the registrant was required to file such tents for the past 90 days. Yes \square No \square	
File required t		tted and posted on their corporate web site, if any, every Interactive Data e 405 of Regulation S-T during the preceding 12 months (or for such it and post such files). Yes No No	
not be contain		s pursuant to Item 405 of Regulation S-K is not contained herein, and ve, in definitive proxy or information statements incorporated by reference in 10-K. ☑	
Indicate by ch	neck mark whether the registrant is a larg	e accelerated filer, an accelerated filer, a non-accelerated filer or a sma	ller
reporting com La	pany. Irge accelerated filer Accelerated filer	ler ☑ Non-accelerated filer □ Smaller reporting company □	
	Indicate by check mark whether the regist	trant is a shell company (as defined in Rule 12b-2 of the Act). Yes □ No ☑	
	market value of the voting stock held by arket price of \$20.81 per share.	non-affiliates of the registrant at June 30, 2014 was \$334,100,263 based	on
The number o	f shares outstanding for each of the registra	ant's classes of common stock, as of February 28, 2015:	

Documents Incorporated by Reference

Common Stock, No par Value 16,129,050 shares outstanding

Proxy Statement to be filed in connection with the Registrant's Annual Meeting of Stockholders to be held on May 19, 2015, which will be filed with the Securities and Exchange Commission within 120 days of the end of our 2014 fiscal year, is incorporated by reference into Part III.

MIDDLESEX WATER COMPANY FORM 10-K

INDEX

		PAGE
Forward-	Looking Statements	1
PART I		2
Item 1.	Business:	2
	Overview	2
	Financial Information	4
	Water Supplies and Contracts	4
	Employees	5 5
	Competition	
	Regulation	6
	Seasonality	9
	Management	9
	Risk Factors	10
	Unresolved Staff Comments	15
	Properties	16
	Legal Proceedings	17
Item 4.	Mine Safety Disclosures	17
PART II		18
Item 5.	Market for the Registrant's Common Equity, Related Stockholder	
	Matters and Issuer Purchases of Equity Securities	18
Item 6.	Selected Financial Data	20
Item 7.	Management's Discussion and Analysis of	
	Financial Condition and Results of Operations	20
Item 7A.	Qualitative and Quantitative Disclosure About Market Risk	33
Item 8.	Financial Statements and Supplementary Data	34
Item 9.	Changes in and Disagreements with Accountants on	
	Accounting and Financial Disclosure	63
Item 9A.	Controls and Procedures	63
Item 9B.	Other Information	65
PART II	I	65
Item 10.	Directors, Executive Officers and Corporate Governance	65
Item 11.	Executive Compensation	65
Item 12.	Security Ownership of Certain Beneficial Owners	
	and Management and Related Stockholder Matters	65
Item 13.	Certain Relationships and Related Transactions, and	
	Director Independence	65
Item 14.	Principal Accountant Fees and Services	65
PART IV		66
Item 15.	Exhibits and Financial Statement Schedules	66

Signatures Exhibit Index

FORWARD-LOOKING STATEMENTS

Certain statements contained in this annual report and in the documents incorporated by reference constitute "forward-looking statements" within the meaning of Section 21E of the Securities Exchange Act of 1934 and Section 27A of the Securities Act of 1933. Middlesex Water Company (the "Company") intends that these statements be covered by the safe harbors created under those laws. These statements include, but are not limited to:

- statements as to expected financial condition, performance, prospects and earnings of the Company;
- statements regarding strategic plans for growth;
- statements regarding the amount and timing of rate increases and other regulatory matters, including the recovery of certain costs recorded as regulatory assets;
- statements as to the Company's expected liquidity needs during the upcoming fiscal year and beyond and statements as to the sources and availability of funds to meet its liquidity needs;
- statements as to expected customer rates, consumption volumes, service fees, revenues, margins, expenses and operating results;
- statements as to financial projections;
- statements as to the expected amount of cash contributions to fund the Company's retirement benefit plans, anticipated discount rates and rates of return on plan assets;
- statements as to the ability of the Company to pay dividends;
- statements as to the Company's compliance with environmental laws and regulations and estimations of the materiality of any related costs;
- statements as to the safety and reliability of the Company's equipment, facilities and operations;
- statements as to the Company's plans to renew municipal franchises and consents in the territories it serves;
- statements as to trends; and
- statements regarding the availability and quality of our water supply.

These forward-looking statements are subject to risks, uncertainties and other factors that could cause actual results to differ materially from future results expressed or implied by the forward-looking statements. Important factors that could cause actual results to differ materially from anticipated results and outcomes include, but are not limited to:

- the effects of general economic conditions;
- increases in competition in the markets served by the Company;
- the ability of the Company to control operating expenses and to achieve efficiencies in its operations;
- the availability of adequate supplies of water;
- actions taken by government regulators, including decisions on rate increase requests;
- new or additional water quality standards;
- weather variations and other natural phenomena:
- risks in pursuing acquisitions;
- acts of war or terrorism;
- significant changes in the pace of housing development in Delaware;
- the availability and cost of capital resources; and
- other factors discussed elsewhere in this annual report.

Many of these factors are beyond the Company's ability to control or predict. Given these uncertainties, readers are cautioned not to place undue reliance on any forward-looking statements, which only speak to the Company's understanding as of the date of this report. The Company does not undertake any obligation to release publicly any revisions to these forward-looking statements to reflect events or circumstances after the date of this annual report or to reflect the occurrence of unanticipated events, except as may be required under applicable securities laws.

For an additional discussion of factors that may affect the Company's business and results of operations, see Item 1A - Risk Factors.

PART I

Item 1. Business.

Overview

Middlesex Water Company (Middlesex) was incorporated as a water utility company in 1897 and owns and operates regulated water utility and wastewater systems in New Jersey, Delaware and Pennsylvania. Middlesex also operates water and wastewater systems under contract on behalf of municipal and private clients in New Jersey and Delaware.

The terms "the Company," "we," "our," and "us" refer to Middlesex Water Company and its subsidiaries, including Tidewater Utilities, Inc. (Tidewater) and Tidewater's wholly-owned subsidiaries, Southern Shores Water Company, LLC (Southern Shores) and White Marsh Environmental Systems, Inc. (White Marsh). The Company's other subsidiaries are Pinelands Water Company (Pinelands Water) and Pinelands Wastewater Company (Pinelands Wastewater) (collectively, Pinelands), Utility Service Affiliates, Inc. (USA), Utility Service Affiliates (Perth Amboy) Inc., (USA-PA), Tidewater Environmental Services, Inc. (TESI) and Twin Lakes Utilities, Inc. (Twin Lakes).

The Company's principal executive offices are located at 1500 Ronson Road, Iselin, New Jersey 08830. Our telephone number is (732) 634-1500. Our internet website address is http://www.middlesexwater.com. We make available, free of charge through our internet website, reports and amendments filed or furnished pursuant to Section 13(a) or 15(d) of the Securities Exchange Act of 1934, after such material is electronically filed with or furnished to the United States Securities and Exchange Commission (the SEC).

Middlesex System

The Middlesex System in New Jersey provides water services to approximately 60,000 retail customers, primarily in eastern Middlesex County, New Jersey and provides water under wholesale contracts to the City of Rahway, Townships of Edison and Marlboro, the Borough of Highland Park and the Old Bridge Municipal Utilities Authority. The Middlesex System treats, stores and distributes water for residential, commercial, industrial and fire protection purposes. The Middlesex System also provides water treatment and pumping services to the Township of East Brunswick under contract. The Middlesex System produced approximately 59% of our 2014 consolidated operating revenues.

The Middlesex System's retail customers are located in an area of approximately 55 square miles in Woodbridge Township, the City of South Amboy, the Boroughs of Metuchen and Carteret, portions of the Township of Edison and the Borough of South Plainfield in Middlesex County and, to a minor extent, a portion of the Township of Clark in Union County. Retail customers include a mix of residential customers, large industrial concerns and commercial and light industrial facilities. These customers are located in generally well-developed areas of central New Jersey.

The contract customers of the Middlesex System comprise an area of approximately 110 square miles with a population of approximately 219,000. Contract sales to Edison, Old Bridge, Marlboro and Rahway are supplemental to the existing water systems of these customers. Middlesex is the sole source of water for Highland Park and East Brunswick.

Middlesex provides water service to approximately 300 customers in Cumberland County, New Jersey. This system is referred to as Bayview, and is not physically interconnected with the Middlesex System. Bayview produced less than 1% of our 2014 consolidated operating revenues.

Tidewater System

Tidewater, together with its wholly-owned subsidiary, Southern Shores, provides water services to approximately 40,000 retail customers for residential, commercial and fire protection purposes in over 375 separate communities in New Castle, Kent and Sussex Counties, Delaware. White Marsh is a wholly-owned subsidiary of Tidewater

that is unregulated as to rates and operates 42 water and wastewater systems under contracts that serve approximately 4,000 residential customers. White Marsh owns two commercial properties that are leased to Tidewater as its administrative office campus and its field operations center. The Tidewater System produced approximately 27% of our 2014 consolidated operating revenues.

Utility Service Affiliates-Perth Amboy

USA-PA operates the City of Perth Amboy, New Jersey's (Perth Amboy) water and wastewater systems under a 20-year agreement, which expires in 2018. USA-PA serves approximately 11,000 homes and businesses, most of which are served by both the water and wastewater systems. Under the agreement, USA-PA receives fixed fees, and may receive variable fees, based on customer revenue growth. Fixed fee revenues increase over the term of the 20-year contract based upon a schedule of rates. USA-PA produced approximately 9% of our 2014 consolidated operating revenues.

In connection with the agreement with Perth Amboy, USA-PA entered into a 20-year subcontract with a wastewater operating company for the operation and maintenance of the Perth Amboy wastewater collection system. The subcontract provides for the sharing of certain fixed and variable fees and operating expenses.

Pinelands System

Pinelands Water provides water services to approximately 2,500 residential customers in Burlington County, New Jersey. Pinelands Water produced less than 1% of our 2014 consolidated operating revenues. Pinelands Water is not physically interconnected with the Middlesex System.

Pinelands Wastewater provides wastewater services to approximately 2,500 residential customers. Under contract, it also services one municipal wastewater system in Burlington County, New Jersey with approximately 200 residential customers. Pinelands Wastewater produced approximately 1% of our 2014 consolidated operating revenues.

Utility Service Affiliates, Inc.

USA operates the Borough of Avalon, New Jersey's (Avalon) water utility, sewer utility and storm water system under a ten-year operations and maintenance contract expiring in 2022. USA serves approximately 6,000 Avalon homes and businesses, most of which are served by both the water and wastewater systems. In addition to performing day to day operations, USA is responsible for billing, collections, customer service, emergency responses and management of capital projects funded by Avalon.

USA also provides unregulated water and wastewater services under contract with several New Jersey municipalities.

Under a marketing agreement with HomeServe USA (HomeServe), USA offers residential customers in New Jersey and Delaware a menu of water and wastewater related home maintenance programs. HomeServe is a leading provider of such home maintenance service programs. USA receives a service fee for the billing, cash collection and other administrative matters associated with HomeServe's service contracts. The agreement expires in 2021.

USA produced approximately 2% of our 2014 consolidated operating revenues.

TESI System

TESI provides wastewater services to approximately 3,300 residential retail customers in Kent and Sussex Counties, Delaware. TESI produced approximately 2% of our 2014 consolidated operating revenues.

Twin Lakes System

Twin Lakes provides water services to approximately 120 residential customers in Shohola, Pennsylvania. Twin Lakes produced less than 1% of our 2014 consolidated operating revenues.

\$16,633

\$14,396

Financial Information

Net Income

Consolidated operating revenues, operating income and net income are as follows:

	(Thousands of Dollars)						
	Years Ended December 31,						
	<u>2014</u>	<u>2013</u>	<u>2012</u>				
Operating Revenues	\$117,139	\$114,846	\$110,379				
Operating Income	\$34,392	\$30,970	\$27,647				

\$18,445

Operating revenues were earned from the following sources:

	Years End	Years Ended December 31,							
	<u>2014</u>	<u>2014</u> <u>2013</u>							
7	40.4.07	46.604	46404						
Residential	48.4 %	46.6 %	46.1 %						
Commercial	10.0	9.9	9.8						
Industrial	6.7	7.6	8.8						
Fire Protection	9.3	9.3	9.5						
Contract Sales	11.3	12.4	13.0						
Contract Operations	11.5	12.0	11.1						
Other	2.8	2.2	1.7						
Total	100.0 %	100.0 %	100.0 %						

Water Supplies and Contracts

Our New Jersey, Delaware and Pennsylvania water supply systems are physically separate and are not interconnected. In New Jersey, the Pinelands System and Bayview System are not interconnected with the Middlesex System or each other. We believe that we have adequate sources of water supply to meet the current service requirements of our present customers in New Jersey, Delaware and Pennsylvania.

Middlesex System

Our Middlesex System, which produced approximately 14.3 billion gallons in 2014, obtains water from surface sources and wells, or groundwater sources. In 2014, surface sources of water provided approximately 71% of the Middlesex System's water supply, groundwater sources provided approximately 21% from 31 wells and the balance was purchased from a non-affiliated water utility. Middlesex System's distribution storage facilities are used to supply water to customers at times of peak demand, outages and emergencies.

The principal source of surface water for the Middlesex System is the Delaware & Raritan Canal, which is owned by the State of New Jersey and operated as a water resource by the New Jersey Water Supply Authority (NJWSA). Middlesex is under a contract with the NJWSA, which expires November 30, 2023, and provides for average purchases of 27.0 million gallons per day (mgd) of untreated water from the Delaware & Raritan Canal, augmented by the Round Valley/Spruce Run Reservoir System. The untreated surface water is pumped to and treated at the Middlesex Carl J. Olsen (CJO) Water Treatment Plant. Middlesex also has an agreement with a non-

affiliated regulated water utility for the purchase of treated water. This agreement, which expires February 27, 2016, provides for minimum purchase of 3.0 mgd of treated water with provisions for additional purchases.

Tidewater System

Our Tidewater System produced approximately 2.0 billion gallons in 2014 from 162 wells. Tidewater will submit applications to Delaware regulatory authorities for the approval of additional wells as growth, demand and water quality warrant. Tidewater augments its water production with annual purchases of 15.0 million gallons of treated water under contract with the City of Dover, Delaware. Tidewater does not have a central water treatment facility for the 375 separate communities it serves. As the number has grown, many of Tidewater's individual systems have been interconnected forming regional systems that are served by multiple water treatment facilities.

Pinelands Water System

Water supply to our Pinelands Water System is derived from four wells which produced approximately 141.0 million gallons in 2014. The pumping capacity of the four wells is 2.2 mgd.

Pinelands Wastewater System

The Pinelands Wastewater System discharges into the South Branch of the Rancocas Creek through a tertiary treatment plant that provides clarification, sedimentation, filtration and disinfection. The total capacity of the plant is 0.5 mgd, and the system treated approximately 102.9 million gallons in 2014.

Bayview System

Water supply to Bayview customers is derived from two wells, which produced approximately 7.5 million gallons in 2014.

TESI System

The TESI System is comprised of eight wastewater treatment systems in Kent and Sussex Counties, Delaware. The treatment plants provide clarification, sedimentation, and disinfection. The combined total treatment capacity of the plants is 0.7 mgd. The TESI System treated approximately 101.6 million gallons in 2014.

Twin Lakes System

Water supply to Twin Lakes' customers is derived from one well, which produced approximately 25.3 million gallons in 2014.

Employees

As of December 31, 2014, we had a total of 282 employees. No employees are represented by a union. We believe our employee relations are good. Wages and benefits are reviewed annually and are considered competitive within both the industry and the regions where we operate.

Competition

Our business in our franchised service area is substantially free from direct competition with other public utilities, municipalities and other entities. However, our ability to provide contract water supply and wastewater services and operations and maintenance services is subject to competition from other public utilities, municipalities and other entities. Although Tidewater and TESI have been granted exclusive franchises for each of their existing community water and wastewater systems, their ability to expand service areas can be affected by the Delaware Public Service Commission awarding franchises to other regulated water and wastewater utilities with whom we compete for such franchises and for projects.

Regulation

Our rates charged to customers for water and wastewater services, the quality of the services we provide and certain other matters are regulated by the following state utility commissions (collectively, the Utility Commissions):

- New Jersey-New Jersey Board of Public Utilities (NJBPU)
- Delaware-Delaware Public Service Commission (DEPSC)
- Pennsylvania-Pennsylvania Public Utilities Commission (PAPUC)

Our USA, USA-PA and White Marsh subsidiaries are not regulated public utilities. However they are subject to environmental regulation with respect to water and wastewater effluent quality to the extent such services are provided.

We are subject to environmental and water quality regulation by the following regulatory agencies (collectively, the Government Environmental Regulatory Agencies):

- United States Environmental Protection Agency (EPA)
- New Jersey Department of Environmental Protection (NJDEP) with respect to operations in New Jersey
- Delaware Department of Natural Resources and Environmental Control, the Delaware Department of Health and Social Services-Division of Public Health (DEDPH), and the Delaware River Basin Commission (DRBC) with respect to operations in Delaware
- Pennsylvania Department of Environmental Protection (PADEP) with respect to operations in Pennsylvania

In addition, our issuances of equity securities are subject to the prior approval of the NJBPU and require registration with the SEC. Our issuances of long-term debt securities are subject to the prior approval of the appropriate Utility Commissions.

Regulation of Rates and Services

For ratemaking purposes, we account separately for operations in New Jersey, Delaware and Pennsylvania to facilitate independent ratemaking by the applicable Utility Commissions.

In determining our rates, the respective Utility Commissions consider the revenue, expenses, rate base of property used and useful in providing service to the public and a fair rate of return on investments within their separate jurisdictions. Rate determinations by the respective Utility Commissions do not guarantee particular rates of return to us for our New Jersey, Delaware and Pennsylvania operations. Thus, we may not achieve the rates of return permitted by the Utility Commissions. In addition, there can be no assurance that any future rate increases will be granted or, if granted, that they will be in the amounts requested.

Middlesex Rate Matters

In June 2014, Middlesex's application petition to the NJBPU seeking permission to increase base water rates was partially approved, granting an increase in annual operating revenues of \$4.2 million. The originally-filed base water rate increase request of \$10.6 million, filed in November 2013 (subsequently revised to \$8.1 million, primarily resulting from lower employee benefit plan costs), was necessitated by capital investments Middlesex had made, or committed to make, increased operations and maintenance costs and reduced revenues resulting from the expiration of a wholesale water sales contract with the Borough of Sayreville, New Jersey in August 2013. In addition, Middlesex's largest retail water customer, Hess Corporation, ceased its oil refining operations at its Port Reading, New Jersey facility in February 2013. The new base water rates are designed to recover the increased costs and lost revenues, as well as a return on invested capital in rate base of \$208.6 million, based on a return on equity of 9.75%. The rate increase became effective on July 20, 2014.

In May 2014, Middlesex filed a petition with the NJBPU seeking approval of foundational information (Foundational Filing) that would allow for the implementation of a Distribution System Improvement Charge (DSIC). A DSIC is a rate-mechanism that allows water utilities to recover investments in, and generate a return on, capital improvements to their water distribution system made between base rate proceedings. In August 2014, the Foundational Filing was approved by the NJBPU, which allows Middlesex to implement a DSIC rate to recover costs for qualifying projects that are placed in service in the six-month post-approval period. The DSIC rate is allowed to increase in three subsequent six month periods for any additional qualifying projects placed in service during those time periods. The maximum annual revenue allowed to be recovered under the approved Foundational Filing is \$3.6 million. The DSIC rate for the first six-month period costs is expected to become effective in May 2015 and generate \$0.3 of annual revenues.

In July 2012, the NJBPU approved an \$8.1 million increase in Middlesex's annual base water rates. A base rate increase request of \$11.3 million was filed in January 2012 seeking recovery of increased costs of operations, chemicals, fuel, electricity, taxes, labor and benefits, and decreases in industrial and commercial customer demand patterns, as well as capital investment in utility plant.

Tidewater Rate Matters

The DEPSC approved a \$0.8 million increase in Tidewater's annual base water rates, effective August 19, 2014. The originally-filed base water rate increase request of \$3.9 million, filed in November 2013 (subsequently revised to \$2.5 million, primarily resulting from lower employee benefit plan costs), was necessitated by capital investments Tidewater had made, or committed to make, as well as increased operations and maintenance costs. In connection with the rate increase application, Tidewater implemented a DEPSC approved 6.5% interim rate increase, subject to refund, on February 6, 2014. Since the final required and approved rate increase was less than the interim rate increase, Tidewater refunded \$0.4 million of previously deferred revenues to customers in the form of a one-time credit to each customer account.

Effective January 1, 2015, Tidewater implemented a DEPSC-approved DSIC rate increase that is expected to generate revenues of less than \$0.1 million annually.

In April 2014, the DEPSC approved Tidewater's 50-year agreement with the United States Department of Defense for the privatization of the water system of Dover Air Force Base (DAFB) in Dover, Delaware. On October 1, 2014, Tidewater assumed ownership of the DAFB water utility assets and began providing regulated water service to DAFB under Tidewater's DEPSC approved tariff rates.

In June 2012, the DEPSC approved a \$3.9 million increase in Tidewater's annual base water rates. A base rate increase request of \$6.9 million was filed in September 2011 seeking recovery of increased costs for operations, maintenance and taxes, as well as capital investment.

TESI Rate Matters

On October 1, 2013, TESI closed on its DEPSC-approved purchase of the wastewater utility assets of the Plantations development (the Plantations) for \$0.4 million and began providing wastewater services to the 600 residential customers in the Plantations in Delaware. Upon commencing service to the Plantations, annual revenues were approximately \$0.2 million. In October 2014, TESI implemented a 33.5% Plantations base wastewater rate increase (approximately \$0.1 million annually).

In June 2012, the DEPSC approved a \$0.6 million increase in TESI's annual base wastewater rates, a portion of which is to be phased in through 2015. A base rate increase request of \$0.8 million was filed in July 2011 seeking recovery of increased operation and maintenance costs, as well as capital investment.

Pinelands Rate Matters

In March 2013, the NJBPU approved a combined \$0.2 million increase in Pinelands Water and Pinelands Wastewater's annual base water and wastewater revenues. In its initial request, filed in August 2012, Pinelands had sought an increase of \$0.3 million on a combined basis. The rate increase for water service, which is approximately 50% of the approved increase, was phased-in over one year.

Southern Shores Rate Matters

Under the terms of a multi-year DEPSC-approved agreement expiring in 2020, customer rates will increase on January 1st of each year to generate additional annual revenue of \$0.1 million with each increase.

Twin Lakes Rate Matters

The PAPUC approved a \$0.1 million, three-year phased-in base water rate increase effective March 3, 2012. This increase was designed to recover capital investment in the upgrade and renovation of the Twin Lakes System, as well as increased operating costs.

Future Rate Filings

Management monitors the need for rate relief for our regulated subsidiaries on an ongoing basis. When capital improvements (both made and planned) and/or increases in operation and maintenance costs require rate relief, base rate increase requests are expeditiously filed with those subsidiaries' Utility Commissions.

Water and Wastewater Quality and Environmental Regulations

Government environmental regulatory agencies regulate our operations in New Jersey, Delaware and Pennsylvania with respect to water supply, treatment and distribution systems and the quality of the water. They also regulate our operations with respect to wastewater collection, treatment and disposal.

Regulations relating to water quality require us to perform tests to ensure our water meets state and federal quality requirements. In addition, government environmental regulatory agencies continuously review current regulations governing the limits of certain organic compounds found in the water as byproducts of the treatment process. We participate in industry-related research to identify the various types of technology that might reduce the level of organic, inorganic and synthetic compounds found in water. The cost to water companies of complying with the proposed water quality standards depends in part on the limits set in the regulations and on the method selected to treat the water to the required standards. We regularly test our water to determine compliance with existing government environmental regulatory agencies' primary water quality standards.

Treatment of well water in our Middlesex System is by chlorination for primary disinfection purposes. In addition, at certain locations, air stripping is used for removal of volatile organic compounds.

Surface water treatment in our Middlesex System is by conventional treatment; coagulation, sedimentation and filtration. The treatment process includes pH adjustment, chlorination for disinfection, and corrosion control for the distribution system.

Treatment of well water in our Tidewater System is by chlorination for disinfection purposes and, in some cases, pH correction and filtration for nitrate and iron removal and granular activated carbon filtration for organics removal

Treatment of well water in the Pinelands, Bayview and Twin Lakes Systems (primary disinfection only) is performed at individual well sites.

The NJDEP, DEDPH and PADEP monitor our activities and review the results of water quality tests that are performed for adherence to applicable regulations. Other applicable regulations include the Federal Lead and Copper Rule, the Federal Surface Water Treatment Rule and the Federal Total Coliform Rule and regulations for maximum contaminant levels established for various volatile organic compounds.

Seasonality

Customer demand for our water during the warmer months is generally greater than other times of the year due primarily to additional consumption of water in connection with irrigation systems, swimming pools, cooling systems and other outside water use. Throughout the year, and particularly during typically warmer months, demand may vary with temperature and rainfall timing and overall levels. In the event that temperatures during the typically warmer months are cooler than normal, or if there is more rainfall than normal, the customer demand for our water may decrease and therefore, adversely affect our revenues.

Management

This table lists information concerning our executive management team:

Name	Age	Principal Position(s)
Dennis W. Doll	56	President, Chief Executive Officer and Chairman of the Board of
		Directors
A. Bruce O'Connor	56	Vice President, Treasurer and Chief Financial Officer
Richard M. Risoldi	58	Vice President-Operations and Chief Operating Officer
Jay L. Kooper	42	Vice President-General Counsel and Secretary
Bernadette M. Sohler	54	Vice President-Corporate Affairs
Lorrie B. Ginegaw	39	Vice President–Human Resources
Gerard L. Esposito	63	President, Tidewater Utilities, Inc.

Dennis W. Doll – Mr. Doll joined the Company in November 2004 as Executive Vice President and was named President and Chief Executive Officer and became a Director of Middlesex effective January 1, 2006. In May 2010, he was elected Chairman of the Board of Directors of Middlesex. He is also Chairman for all subsidiaries of Middlesex. Prior to joining the Company, Mr. Doll had been employed in various executive leadership roles in the regulated water utility business since 1985. Mr. Doll also serves as a volunteer Director on selected non-profit Boards including the New Jersey Utilities Association, the Water Research Foundation, Raritan Bay Medical Center and the National Association of Water Companies.

A. Bruce O'Connor – Mr. O'Connor, a Certified Public Accountant, joined the Company in 1990 and was named Vice President and Chief Financial Officer in 1996 and Treasurer in 2014. He is Treasurer and a Director of Tidewater, USA, White Marsh and TESI. He is Vice President, Treasurer and a Director of Pinelands Water, USA-PA, Pinelands Wastewater and Twin Lakes.

Richard M. Risoldi – Mr. Risoldi joined the Company in 1989 as Director of Production. He was appointed Assistant Vice President of Operations in 2003. He was named Vice President-Subsidiary Operations in May 2004. In January 2010, he was named Vice President – Operations and Chief Operating Officer. He is a Director of Tidewater, White Marsh and TESI. He also serves as a Director and President of Pinelands Water, USA, USA-PA, Pinelands Wastewater and Twin Lakes.

Jay L. Kooper – Mr. Kooper joined the Company in March 2014 as Vice President and General Counsel and serves as Secretary for the Company and all subsidiaries. Prior to joining the Company, Mr. Kooper held various positions in private and public entities as well as in private law practice, representing electric, gas, water, wastewater, telephone and cable companies as well as municipalities and private clients before 15 state public utility commissions and legislatures, federal agencies and federal and state appellate courts. He is a member of the New Jersey State Bar Association and currently serves as Assistant Secretary of its' Public Utility Law Section.

Bernadette M. Sohler – Ms. Sohler joined the Company in 1994, was named Director of Communications in 2003 and promoted to Vice President-Corporate Affairs in March 2007. She also serves as Vice President of USA. Prior to joining the Company, Ms. Sohler held marketing and public relations management positions in the financial services industry. Ms. Sohler serves as a volunteer director on several non-profit Boards including the

National Association of Water Companies and is the Chair of the New Jersey Utilities Association's Communications Committee.

Lorrie B. Ginegaw – Ms. Ginegaw joined Tidewater in 2004. In September 2005, Ms. Ginegaw was promoted to Human Resources Manager. In May 2007, Ms. Ginegaw was promoted to Director of Human Resources for Middlesex. In March 2012, Ms. Ginegaw was named Vice President-Human Resources. Prior to joining the Company, Ms. Ginegaw worked in various human resources positions in the healthcare and transportation/logistics industries. She is the Chair of the New Jersey Utilities Association's Human Resources Committee and a member of the Middlesex County, New Jersey Workforce Investment Board.

Gerard L. Esposito – Mr. Esposito joined Tidewater in 1998 as Executive Vice President. He was named President of Tidewater and White Marsh in 2003 and President of TESI in January 2005. Prior to joining the Company he worked in various executive positions for Delaware environmental protection and water quality governmental agencies. He is a Director of Tidewater, White Marsh and TESI. Mr. Esposito is a volunteer Director on selected Delaware non-profit, government, and professional Boards, including the Delaware Solid Waste Authority, which he chairs, Port of Wilmington, Delaware Workforce Investment Board, and the University of Delaware Sea Grant Advisory Council, which he chairs.

ITEM 1A. RISK FACTORS.

Our revenue and earnings depend on the rates we charge our customers. We cannot raise utility rates in our regulated businesses without filing a petition with the appropriate Utility Commissions. If these agencies modify, delay, or deny our petition, our revenues will not increase and our earnings will decline unless we are able to reduce costs.

The NJBPU regulates our public utility companies in New Jersey with respect to rates and charges for service, classification of accounts, awards of new service territory, acquisitions, financings and other matters. That means, for example, that we cannot raise the utility rates we charge to our customers without first filing a petition with the NJBPU and going through a lengthy administrative process. In much the same way, the DEPSC and the PAPUC regulate our public utility companies in Delaware and Pennsylvania, respectively. We cannot give assurance of when we will request approval for any such matter, nor can we predict whether these Utility Commissions will approve, deny or reduce the amount of such requests.

Certain costs of doing business are not completely within our control. The failure to obtain any rate increase would prevent us from increasing our revenues and, unless we are able to reduce costs, would result in reduced earnings.

General economic conditions may materially and adversely affect our financial condition and results of operations.

Ongoing economic conditions continue to negatively impact some of our customers' water usage demands, particularly the level of water usage demand by our commercial and industrial customers in our Middlesex System. We are unable to determine when these customers' water demands may return to previous levels, or if the decline in demand will continue indefinitely. If water demand by our commercial and industrial customers in our Middlesex System does not return to previous levels, our financial condition and results of operations could continue to be negatively impacted.

We are subject to environmental laws and regulations, including water quality and wastewater effluent quality regulations, as well as other state and local regulations. Compliance with those laws and regulations requires us to incur costs and we are subject to fines or other sanctions for non-compliance.

Government environmental regulatory agencies regulate our operations in New Jersey, Delaware and Pennsylvania with respect to water supply, treatment and distribution systems and the quality of water. Government environmental regulatory agencies' regulations relating to water quality require us to perform expanded types of testing to ensure that our water meets state and federal water quality requirements. We are

subject to EPA regulations under the Federal Safe Drinking Water Act, which include the Lead and Copper Rule, the maximum contaminant levels established for various volatile organic compounds, the Federal Surface Water Treatment Rule and the Total Coliform Rule. There are also similar NJDEP regulations for our New Jersey water systems. The NJDEP, DEDPH and PADEP monitor our activities and review the results of water quality tests that we perform for adherence to applicable regulations. In addition, Government Environmental Regulatory Agencies are continually reviewing regulations governing the limits of certain organic compounds found in the water as byproducts of treatment.

We are also subject to regulations related to fire protection services in New Jersey and Delaware. In New Jersey there is no state-wide fire protection regulatory agency. However, New Jersey regulations exist as to the size of piping required regarding the provision of fire protection services. In Delaware, fire protection is regulated statewide by the Office of State Fire Marshal.

The cost of compliance with the water and wastewater effluent quality standards depends in part on the limits set in the regulations and on the method selected to implement them. If new or more restrictive standards are imposed, the cost of compliance could be very high and have an adverse impact on our revenues and results of operations if we cannot recover those costs through our rates that we charge our customers. The cost of compliance with fire protection requirements could also be high and make us less profitable if we cannot recover those costs through our rates charged to our customers.

In addition, if we fail to comply with environmental or other laws and regulations to which our business is subject, we could be fined or subject to other sanctions, which could adversely impact our business or results of operations.

We depend upon our ability to raise money in the capital markets to finance some of the costs of complying with laws and regulations, including environmental laws and regulations or to pay for some of the costs of improvements to or the expansion of our utility system assets. Our regulated utility companies cannot issue debt or equity securities without regulatory approval.

We require financing to fund the ongoing capital program for the improvement in our utility system assets and for planned expansion of those systems. We expect to spend approximately \$96 million for capital projects through 2017. We must obtain approval from our economic regulators to sell debt or equity securities to raise money for these projects. If sufficient capital is not available, or the cost of capital is too high, or if the regulatory authorities deny a petition of ours to sell debt or equity securities, we may not be able to meet the costs of complying with environmental laws and regulations or the costs of improving and expanding our utility system assets to the level we believe operationally prudent. This may result in the imposition of fines from environmental regulators or restrictions on our operations which could curtail our ability to upgrade or replace utility system assets.

We rely on our information technology systems to help manage our operations.

Our information technology systems require periodic modifications, upgrades and or replacement which subject us to costs and risks including potential disruption of our internal control structure, substantial capital expenditures, additional administration and operating expenses, retention of sufficiently skilled personnel to implement and operate existing or new systems, and other risks and costs of delays or difficulties in transitioning to new systems or of integrating new systems into our current systems. In addition, challenges implementing new technology systems may cause disruptions in our business operations and have an adverse effect on our business operations, if not anticipated and appropriately mitigated.

We rely on our computer, information and communications technology systems in connection with the operation of our business, especially with respect to customer service and billing, accounting and, in some cases, the monitoring and operation of our operating facilities. Our computer and communications systems and operations could be damaged or interrupted by natural disasters, power loss and internet, telecommunications or data network failures or acts of war or terrorism or similar events or disruptions. Any of these or other events could

cause service interruption, delays and loss of critical data or, impede aspects of operations and therefore, adversely affect our financial results.

There have been an increasing number of cyber security incidents on companies around the world, which have caused operational failures or compromised sensitive corporate data. Although we do not believe our systems are at a materially greater risk of cyber incidents than other similar organizations, such cyber security incidents may result in the loss or compromise of customer, financial or operational data, disruption of billing, collections or normal field service activities, disruption of electronic monitoring and control of operational systems and delays in financial reporting and other management functions. Possible impacts associated with a cyber incident may include remediation costs related to lost, stolen, or compromised data, repairs to data processing systems, increased cyber security protection costs, adverse effects on our compliance with regulatory and environmental laws and regulation, including standards for drinking water, litigation and reputational damage.

Weather conditions and overuse of underground aquifers may interfere with our sources of water, demand for water services and our ability to supply water to customers.

Our ability to meet current and future water demands of our customers depends on the availability of an adequate supply of water. Unexpected conditions may interfere with our water supply sources. Drought and overuse of underground aquifers may limit the availability of ground and/or surface water. Freezing weather may also contribute to water transmission interruptions caused by water main breakage. Any interruption in our water supply could cause a reduction in our revenue and profitability. These factors may adversely affect our ability to supply water in sufficient quantities to our customers. Governmental drought restrictions may result in decreased customer demand for water services and can adversely affect our revenue and earnings.

Our business is subject to seasonal fluctuations, which could affect demand for our water service and our revenues.

Demand for our water during the warmer months is generally greater than during cooler months due primarily to additional consumption of water in connection with irrigation systems, swimming pools, cooling systems and other outdoor water use. Throughout the year, and particularly during typically warmer months, demand may vary with temperature and rainfall levels. In the event that temperatures during the typically warmer months are cooler than normal, or if there is more rainfall than normal, the demand for our water may decrease and adversely affect our revenues.

Our water sources may become contaminated by naturally-occurring or man-made compounds and events. This may cause disruption in services and impose costs to restore the water to required levels of quality.

Our sources of water may become contaminated by naturally-occurring or man-made compounds or other events. In the event that any portion of our water supply is contaminated, we may need to interrupt the use of that water supply until we are able to install treatment capability or substitute the flow of water from an uncontaminated water source through existing interconnections with other water purveyors or through our transmission and distribution systems, where possible. We may also incur significant costs in treating any contaminated water through the use of our current treatment facilities, or development of new treatment methods. Our inability to substitute water supply from an uncontaminated water source, or to adequately treat the contaminated water source in a cost-effective manner, may reduce our revenues and make us less profitable.

We face competition from other water and wastewater utilities and service providers which might hinder our growth and reduce our profitability.

We face risks of competition from other utilities or other entities authorized by federal, state or local agencies to provide utility services. Once a state utility regulator grants a franchise to a utility to serve a specific territory, that utility effectively has an exclusive right to service that territory. Although a new franchise offers some protection against competitors, the pursuit of franchises is often competitive, particularly in Delaware, where new franchises may be awarded to utilities based upon competitive negotiation. Competing entities have challenged, and may

challenge in the future, our applications for new franchises. Also, third parties entering into long-term agreements to operate municipal utility systems may adversely affect our long-term agreements to supply water or wastewater services on a contract basis to municipalities, which could adversely affect our financial results.

We have long-term contractual obligations for water, wastewater and storm water system operation and maintenance under which we may incur costs in excess of payments received.

USA-PA operates and maintains the water and wastewater systems of Perth Amboy under a 20-year contract expiring in 2018. USA operates and maintains the water, wastewater and storm water systems of Avalon under a 10-year contract expiring in 2022. These contracts do not protect us against incurring costs in excess of revenues we earn pursuant to the contracts. There can be no absolute assurance that we will not experience losses resulting from these contracts. Losses under these contracts, or our failure or inability to perform, may have a material adverse effect on our financial condition and results of operations.

We serve as guarantor of performance of an unaffiliated company that will design, construct and operate a leachate pretreatment facility at the Monmouth County Reclamation Center in Tinton Falls, New Jersey.

Middlesex entered into agreements, expiring in 2028, with Applied Water Management, Inc. (AWM), Natural Systems Utilities, LLC, the parent company of AWM, and the County of Monmouth, New Jersey (Monmouth County) for the design, construction and operation of a leachate pretreatment facility at the Monmouth County Reclamation Center in Tinton Falls, New Jersey. Under the terms of the agreements, AWM is obtaining permits and is designing, building and will operate a landfill leachate pretreatment facility. Middlesex is serving the role of guarantor of AWM's performance on the project (the Guaranty), for which Middlesex earns a fee, in addition to providing operational support. Construction of the facility is being financed by Monmouth County and began in September 2014. If asked to perform under the Guaranty, Middlesex could be required to fulfill the construction and operational commitments of AWM. There can be no absolute assurance that we will not experience losses if asked to perform under the Guaranty. Losses from performance under this Guaranty, or our failure or inability to perform, may have a material adverse effect on our financial condition and results of operations.

Capital market conditions and key assumptions may adversely impact the value of our postretirement benefit plan assets and liabilities.

Market factors can adversely affect the rate of return on assets held in trusts to satisfy our future postretirement benefit obligations as well negatively affect interest rates, which impacts the discount rates used in the determination of our postretirement benefit actuarial valuations. In addition, changes in demographics, such as increases in life expectancy assumptions, can increase future postretirement benefit obligations. Any negative impact to these factors, either individually or a combination thereof, may have a material adverse effect on our financial condition and results of operations.

An important element of our growth strategy is the acquisition of water and wastewater assets, operations, contracts or companies. Any pending or future acquisitions we decide to undertake may involve risks.

The acquisition and/or operation of water and wastewater systems is an element of our growth strategy. This strategy depends on identifying suitable opportunities and reaching mutually agreeable terms with acquisition candidates or contract partners. Further, acquisitions may result in dilution of our equity securities, incurrence of debt and contingent liabilities, fluctuations in quarterly results and other related expenses. In addition, the assets, operations, contracts or companies we acquire may not achieve the sales and profitability expected.

The current concentration of our business in central New Jersey and Delaware makes us susceptible to adverse development in local regulatory, economic, demographic, competitive and weather conditions.

Our New Jersey water and wastewater businesses provide services to customers who are located primarily in eastern Middlesex County, New Jersey. Water service is provided under wholesale contracts to the Townships of Edison, East Brunswick and Marlboro, the Borough of Highland Park, the Old Bridge Municipal Utilities Authority, and the City of Rahway in Union County, New Jersey. We also provide water and wastewater services

to customers in the State of Delaware. Our revenues and operating results are therefore subject to local regulatory, economic, demographic, competitive and weather conditions in a relatively concentrated geographic area. A change in any of these conditions could make it more costly for us to conduct our business.

The necessity for ongoing security has and may continue to result in increased operating costs.

Because of continuing physical and operational threats to the health and security of the United States of America, we employ procedures to review and modify, as necessary, physical and other security measures at our facilities. We provide ongoing training and communications to our employees about threats to our water supply, our assets and related systems and our employees' personal safety. Security measures include, but are not limited to, protocols regarding delivery and handling of certain chemicals used in our business. We are at risk for terrorist attacks and have incurred, and will continue to incur, costs for security measures to protect against such risks.

Our ability to achieve organic growth in our market area is dependent on the residential building market. Housing starts are one element that impacts our rate of growth and therefore, may not meet our expectations.

We expect our revenues to increase from customer growth for our regulated water and wastewater operations as a result of anticipated construction and sale of new housing units. If housing starts decline, or do not increase as we have projected, as a result of economic conditions or otherwise, the timing and extent of our organic revenue growth may not meet our expectations, our deferred project costs may not produce revenue-generating projects in the timeframes anticipated and our financial results could be negatively impacted.

There can be no assurance that we will continue to pay dividends in the future or, if dividends are paid, that they will be in amounts similar to past dividends.

We have paid dividends on our common stock each year since 1912 and have increased the amount of dividends paid each year since 1973. Our earnings, financial condition, capital requirements, applicable regulations and other factors, including the timeliness and adequacy of rate increases, will determine both our ability to pay dividends and the amount of those dividends. There can be no assurance that we will continue to pay dividends in the future or, if dividends are paid, that they will be in amounts similar to past dividends.

If we are unable to pay the principal and interest on our indebtedness as it comes due or we default under certain other provisions of our loan documents, our indebtedness could be accelerated and our results of operations and financial condition could be adversely affected.

Our ability to pay the principal and interest on our indebtedness as it comes due will depend upon our current and future performance. Our performance is affected by many factors, some of which are beyond our control.

We believe cash generated from operations and, if necessary, borrowings under existing credit facilities, will be sufficient to enable us to make our debt payments as they become due. If, however, we do not generate sufficient cash, we may be required to refinance our obligations or sell additional equity, which may be on terms that are less favorable than we desire.

No assurance can be given that any refinancing or sale of equity will be possible when needed, or that we will be able to negotiate acceptable terms. In addition, our failure to comply with certain provisions contained in our trust indentures and loan agreements relating to our outstanding indebtedness could lead to a default under these documents, which could result in an acceleration of our indebtedness.

We depend significantly on the technical and management services of our senior management team, and the departure of any of those persons could cause our operating results to temporarily be short of our expectations.

Our success depends significantly on the continued individual and collective contributions of our senior management team. If we lose the services of any member of our senior management, or are unable to attract and retain qualified senior management personnel, our operating results could be negatively impacted.

We are subject to anti-takeover measures that may be used to discourage, delay or prevent changes of control that might benefit non-management shareholders.

Subsection 10A of the New Jersey Business Corporation Act, known as the New Jersey Shareholders Protection Act, applies to us. The Shareholders Protection Act deters merger proposals, tender offers or other attempts to effect changes in control that are not approved by our Board of Directors. In addition, we have a classified Board of Directors, which means only a portion of the Director population is elected each year. A classified Board can make it more difficult for an acquirer to gain control of the Company by voting its candidates onto the Board of Directors and may also deter merger proposals and tender offers. Our Board of Directors also has the ability, subject to obtaining NJBPU approval, to issue one or more series of preferred stock having such number of shares, designation, preferences, voting rights, limitations and other rights as the Board of Directors may fix. This could be used by the Board of Directors to discourage, delay or prevent an acquisition that the Board of Directors determines is not in the best interest of the common stockholders.

ITEM 1B. UNRESOLVED STAFF COMMENTS.

None.

ITEM 2. PROPERTIES.

Utility Plant

The water utility plant in our systems consist of source of supply, pumping, water treatment, transmission and distribution, general facilities and all appurtenances, including all connecting pipes.

The wastewater utility plant in our systems consist of pumping, treatment, collection mains, general facilities and all appurtenances, including all connecting pipes.

Middlesex System

The Middlesex System's principal source of surface supply is the Delaware & Raritan Canal owned by the State of New Jersey and operated as a water resource by the NJWSA.

Water is withdrawn from the Delaware & Raritan Canal at New Brunswick, New Jersey through our intake and pumping station, located on state-owned land bordering the canal. Water is transported through two raw water pipelines for treatment and distribution at our CJO Water Treatment Plant in Edison, New Jersey.

The CJO Water Treatment Plant includes chemical storage and chemical feed equipment, two dual rapid mixing basins, four upflow clarifiers which are also called superpulsators, four underground reinforced chlorine contact tanks, twelve rapid filters containing gravel, sand and anthracite for water treatment and a steel washwater tank. The CJO Water Treatment Plant also includes a computerized Supervisory Control and Data Acquisitions system to monitor and control the CJO Water Treatment Plant and the water supply and distribution system in the Middlesex System. There is an on-site State certified laboratory capable of performing bacteriological, chemical, process control and advanced instrumental chemical sampling and analysis. The firm design capacity of the CJO Water Treatment Plant is 55 mgd (60 mgd maximum capacity). The five electric motor-driven, vertical turbine pumps presently installed have an aggregate capacity of 85 mgd.

In addition, there is a 15 mgd auxiliary pumping station located at the CJO Water Treatment Plant location. It has a dedicated substation and emergency power supply provided by a diesel-driven generator. It pumps from the 10 million gallon distribution storage reservoir directly into the distribution system.

The transmission and distribution system is comprised of 740 miles of mains and includes 23,200 feet of 48-inch reinforced concrete transmission main connecting the CJO Water Treatment Plant to our distribution pipe network and related storage facilities. Also included is a 58,600 foot transmission main and a 38,800 foot transmission main, augmented with a long-term, non-exclusive agreement with the East Brunswick system to transport water to several of our contract customers.

The Middlesex System's storage facilities consist of a 10 million gallon reservoir at the CJO Water Treatment Plant, 5 million gallon and 2 million gallon reservoirs in Edison (Grandview), a 5 million gallon reservoir in Carteret (Eborn) and a 2 million gallon reservoir at the Park Avenue Well Field.

In New Jersey, we own the properties on which the Middlesex System's 31 wells are located, the properties on which our storage tanks are located as well as the property where the CJO Water Treatment Plant is located. We also own our headquarters complex located at 1500 Ronson Road, Iselin, New Jersey, consisting of a 27,000 square foot office building and an adjacent 16,500 square foot maintenance facility.

Tidewater System

The Tidewater System is comprised of 84 production plants that vary in pumping capacity from 46,000 gallons per day to 4.2 mgd. Water is transported to our customers through 693 miles of transmission and distribution mains. Storage facilities include 45 tanks, with an aggregate capacity of 7.2 million gallons. On October 1, 2014, Tidewater began providing DAFB with potable water service and acquired the water utility assets of DAFB, which consisted of 1 production plant, 5 wells, 31 miles of transmission and distribution mains and 2 storage tanks. The Delaware office property, located on an eleven-acre parcel owned by White Marsh, consists of two

office buildings totaling approximately 17,000 square feet. In addition, Tidewater maintains a field operations center servicing its largest service territory area in Sussex County, Delaware. The operations center is located on a 2.9 acre parcel owned by White Marsh, and consists of one building totaling approximately 5,300 square feet.

Pinelands System

Pinelands Water owns well site and storage properties in Southampton Township, New Jersey. The Pinelands Water storage facility is a 1.3 million gallon standpipe. Water is transported to our customers through 18 miles of transmission and distribution mains.

Pinelands Wastewater System

Pinelands Wastewater owns a 12 acre site on which its 0.5 million gallons per day capacity tertiary treatment plant and connecting pipes are located. Its wastewater collection system is comprised of approximately 24 miles of sewer lines.

Bayview System

Bayview owns two well sites, which are located in Downe Township, Cumberland County, New Jersey. Water is transported to its customers through our 4.2 mile distribution system.

TESI System

The TESI System is comprised of eight wastewater treatment systems in Southern Delaware. The treatment plants provide clarification, sedimentation, and disinfection. The combined total capacity of the plants is 0.7 mgd. TESI's wastewater collection system is comprised of approximately 41.9 miles of sewer lines.

Twin Lakes System

Twin Lakes owns two well sites, which are located in the Township of Shohola, Pike County, Pennsylvania. Water is transported to our customers through 3.7 miles of distribution mains.

USA-PA, USA and White Marsh

Our non-regulated subsidiaries, namely USA-PA, USA and White Marsh, do not own utility plant property.

ITEM 3. LEGAL PROCEEDINGS.

The Company is a defendant in lawsuits in the normal course of business. We believe the resolution of pending claims and legal proceedings will not have a material adverse effect on the Company's consolidated financial statements.

ITEM 4. MINE SAFETY DISCLOSURES.

Not applicable.

PART II

ITEM 5. MARKET FOR THE REGISTRANT'S COMMON EQUITY, RELATED STOCKHOLDER MATTERS AND ISSUER PURCHASES OF EQUITY SECURITIES.

The Company's common stock is traded on the NASDAQ Stock Market, LLC, under the symbol MSEX. The following table shows the range of high and low share prices per share for the common stock and the dividend paid to shareholders in such quarter. As of December 31, 2014, there were 1,794 holders of record.

<u>High</u>	Low	Dividend
\$23.68 \$21.76 \$22.01	\$19.50 \$19.60 \$19.78	\$0.1925 \$0.1900 \$0.1900
\$22.09	\$19.06	\$0.1900
<u>High</u>	Low	Dividend
\$22.14 \$22.46 \$20.00	\$20.06 \$19.66 \$18.58	\$0.1900 \$0.1875 \$0.1875 \$0.1875
	\$23.68 \$21.76 \$22.01 \$22.09 High \$22.14 \$22.46 \$20.00	\$23.68 \$19.50 \$21.76 \$19.60 \$22.01 \$19.78 \$22.09 \$19.06 <u>High</u> <u>Low</u> \$22.14 \$20.06 \$22.46 \$19.66

The Company has paid dividends on its common stock each year since 1912. The payment of future dividends is contingent upon the future earnings of the Company, its financial condition and other factors deemed relevant by the Board of Directors at its discretion.

If four or more quarterly dividends are in arrears, the preferred shareholders, as a class, are entitled to elect two members to the Board of Directors in addition to Directors elected by holders of the common stock. In the event dividends on the preferred stock are in arrears, no dividends may be declared or paid on the common stock of the Company.

The Company periodically issues shares of common stock in connection with its Dividend Reinvestment and Common Stock Purchase Plan (the DRP). The Company raised approximately \$1.5 million through the issuance of 0.1 million shares under the DRP during 2014. In February 2015, the Company filed a petition with the NJBPU seeking approval to increase the number of shares authorized under the DRP from 2.3 million shares to 3.0 million shares

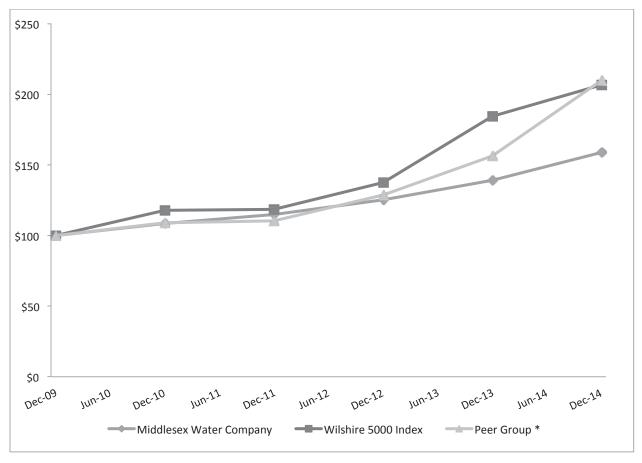
The Company has a stock compensation plan for certain management employees (the 2008 Restricted Stock Plan). The Company maintains an escrow account for 0.1 million awarded shares of the Company's common stock for the 2008 Restricted Stock Plan. Such stock is subject to an agreement requiring forfeiture by the employee in the event of termination of employment within five years of the award other than as a result of retirement, death, disability or change in control. The maximum number of shares authorized for grant under the 2008 Restricted Stock Plan is 0.3 million shares and 0.1 million shares remain available for future awards under the 2008 Restricted Stock Plan.

The Company has a stock compensation plan for its outside directors (the Outside Director Stock Compensation Plan). In 2014, 5,082 shares of common stock were granted and issued to the Company's outside directors under the Outside Director Stock Compensation Plan. The maximum number of shares authorized for grant under the Outside Director Stock Compensation Plan is 100,000. 76,915 shares remain available for future grants under the Outside Director Stock Compensation Plan.

Set forth below is a line graph comparing the yearly change in the cumulative total return (which includes reinvestment of dividends) of a \$100 investment for the Company's common stock, a peer group of investor-owned water utilities, and the Dow Jones Wilshire 5000 Stock Index for the period of five years commencing December 31, 2009. The Dow Jones Wilshire 5000 Stock Index measures the performance of all U.S. headquartered equity securities with readily available price data.

COMPARISON OF 5 YEAR CUMULATIVE TOTAL RETURN

Among Middlesex Water Company, the Dow Jones Wilshire 5000 Stock Index and a Peer Group*



^{*} Peer group includes American States Water Company, Artesian Resources Corp., California Water Service Company, Connecticut Water Service, Inc., SJW Corp., York Water Company and Middlesex.

	December 31,							
	<u>2009</u>	<u>2010</u>	<u>2011</u>	<u>2012</u>	<u>2013</u>	<u>2014</u>		
Middlesex Water Company	100.00	108.55	114.83	125.26	139.11	158.90		
Dow Jones Wilshire 5000 Stock Index	100.00	117.87	118.57	137.68	184.52	206.79		
Peer Group	100.00	109.00	110.28	128.79	156.44	209.96		

ITEM 6. SELECTED FINANCIAL DATA.

CONSOLIDATED SELECTED FINANCIAL DATA (Thousands Except per Share Data)

	2014	2013	2012	2011	2010
Operating Revenues	\$ 117,139	\$ 114,846	\$ 110,379	\$ 102,069	\$ 102,735
Operating Expenses:					
Operations and Maintenance	59,129	60,748	60,458	56,634	55,481
Depreciation	11,444	10,988	10,409	9,746	9,244
Other Taxes	12,174	12,140	11,865	11,488	11,413
Total Operating Expenses	82,747	83,876	82,732	77,868	76,138
Operating Income	34,392	30,970	27,647	24,201	26,597
Other Income (Expense), Net	(403)	91	857	2,149	1,444
Interest Charges	5,607	5,807	6,725	6,376	6,925
Income Taxes	9,937	8,621	7,383	6,527	6,786
Net Income	18,445	16,633	14,396	13,447	14,330
Preferred Stock Dividend	151	190	206	206	207
Earnings Applicable to Common Stock	\$ 18,294	\$ 16,443	\$ 14,190	\$ 13,241	\$ 14,123
Earnings per Share:					
Basic	\$ 1.14	\$ 1.04	\$ 0.90	\$ 0.85	\$ 0.96
Diluted	\$ 1.13	\$ 1.03	\$ 0.90	\$ 0.84	\$ 0.96
Average Shares Outstanding:					
Basic	16,052	15,868	15,733	15,615	14,654
Diluted	16,226	16,110	15,995	15,877	14,916
Dividends Declared and Paid	\$ 0.763	\$ 0.753	\$ 0.743	\$ 0.733	\$ 0.723
Total Assets	\$ 575,772	\$ 530,341	\$ 561,726	\$ 537,536	\$ 489,185
Convertible Preferred Stock	\$ 1,356	\$ 1,806	\$ 2,273	\$ 2,273	\$ 2,273
Long-term Debt	\$ 136,039	\$ 129,798	\$ 131,467	\$ 132,167	\$ 133,844

ITEM 7. MANAGEMENT'S DISCUSSION AND ANALYSIS OF FINANCIAL CONDITION AND RESULTS OF OPERATION.

The following discussion of the Company's historical results of operations and financial condition should be read in conjunction with the Company's consolidated financial statements and related notes.

Management's Overview

Operations

Middlesex Water Company (Middlesex) has operated as a water utility in New Jersey since 1897, in Delaware through our wholly-owned subsidiary, Tidewater Utilities, Inc. (Tidewater), since 1992 and in Pennsylvania through our wholly-owned subsidiary, Twin Lakes Utilities, Inc. (Twin Lakes), since 2009. We are in the business of collecting, treating and distributing water for domestic, commercial, municipal, industrial and fire protection purposes. We also operate two New Jersey municipal water and wastewater systems under contract and provide regulated wastewater services in New Jersey and Delaware through our subsidiaries. We are regulated as to rates charged to customers for water and wastewater services, as to the quality of water service we provide and as to certain other matters in New Jersey, Delaware and Pennsylvania. Only our Utility Service Affiliates, Inc. (USA), Utility Service Affiliates (Perth Amboy), Inc. (USA-PA) and White Marsh Environmental Services, Inc. (White Marsh) subsidiaries are not regulated utilities.

Our New Jersey water utility system (the Middlesex System) provides water services to approximately 60,000 retail customers, primarily in central New Jersey. The Middlesex System also provides water service under contract to municipalities in central New Jersey with a total population of approximately 219,000. We also have an investment in a joint venture, Ridgewood Green RME, LLC, that operates facilities to optimize the production of electricity at the Village of Ridgewood, New Jersey wastewater treatment plant and other municipal facilities. In partnership with our subsidiary, USA-PA, we operate the water supply system and wastewater system for the City of Perth Amboy, New Jersey (Perth Amboy). Our Bayview subsidiary provides water services in Downe Township, New Jersey. Our other New Jersey subsidiaries, Pinelands Water Company (Pinelands Water) and Pinelands Wastewater Company (Pinelands Wastewater) (collectively, Pinelands), provide water and wastewater services to residents in Southampton Township, New Jersey.

USA operates the Borough of Avalon, New Jersey's (Avalon) water utility, sewer utility and storm water system under a ten-year operations and maintenance contract expiring in 2022. In addition to performing day to day operations, USA is responsible for billing, collections, customer service, emergency responses and management of capital projects funded by Avalon. Under a marketing agreement with HomeServe USA (HomeServe), USA offers residential customers in New Jersey and Delaware a menu of water and wastewater related home maintenance programs. HomeServe is a leading provider of such home maintenance service programs. USA receives a service fee for the billing, cash collection and other administrative matters associated with HomeServe's service contracts. The agreement expires in 2021. USA also provides unregulated water and wastewater services under contract with several New Jersey municipalities.

Our Delaware subsidiaries, Tidewater and Southern Shores Water Company, LLC (Southern Shores), provide water services to approximately 40,000 retail customers in New Castle, Kent and Sussex Counties, Delaware. Tidewater's subsidiary, White Marsh, services approximately 4,000 customers in Kent and Sussex Counties through various operations and maintenance contracts.

Our Tidewater Environmental Services, Inc. (TESI) subsidiary provides wastewater services to approximately 3,300 residential retail customers in Kent and Sussex Counties, Delaware.

Our Pennsylvania subsidiary, Twin Lakes, provides water services to approximately 120 retail customers in the Township of Shohola, Pike County, Pennsylvania.

Recent Developments

Middlesex and Tidewater Implement Base Water Rate Increases – In the second quarter of 2014, Middlesex and Tidewater implemented base water rate increases of \$4.2 million and \$0.8 million, respectively. These increases were necessitated by capital investments made, increased operations and maintenance costs and recent industrial and wholesale customer losses by Middlesex, for which we were given appropriate recognition in the base water rate increases. See "*Rates*" below for further discussion of these base water rate increases.

Dover Air Force Base – In April 2014, the Delaware Public Service Commission (the DEPSC) approved Tidewater's 50-year agreement with the United States Department of Defense for the privatization of the water system of Dover Air Force Base (DAFB) in Dover, Delaware. On October 1, 2014, Tidewater assumed ownership of the DAFB water utility assets and began providing regulated water service to DAFB under Tidewater's DEPSC approved tariff rates.

Strategy for Growth

Our strategy is focused on four key areas:

- Acquire investor- and municipally-owned water and wastewater utilities;
- Operate municipal and industrial water and wastewater systems under contract;
- Invest in renewable energy projects that are complementary to the provision of water and wastewater services, and to our core water and wastewater competencies; and
- Invest in other products, services and opportunities that complement our core water and wastewater competencies.

Rates

Middlesex – In June 2014, Middlesex's petition to the New Jersey Board of Public Utilities (NJBPU) seeking permission to increase base water rates was partially approved, granting an increase in annual operating revenues of \$4.2 million. The originally-filed base water rate increase request of \$10.6 million, filed in November 2013 (subsequently revised to \$8.1 million, primarily resulting from lower employee benefit plan costs), was necessitated by capital investments Middlesex had made, or committed to make, increased operations and maintenance costs and reduced revenues resulting from the expiration of a wholesale water sales contract with the Borough of Sayreville, New Jersey in August 2013. In addition, Middlesex's largest retail water customer, Hess Corporation, ceased its oil refining operations at its Port Reading, New Jersey facility in February 2013. The new base water rates are designed to recover the increased costs and lost revenues, as well as a return on invested capital in rate base of \$208.6 million, based on a return on equity of 9.75%. The rate increase became effective on July 20, 2014.

In May 2014, Middlesex filed a Petition with the NJBPU seeking approval of foundational information (Foundational Filing) that would allow for the implementation of a Distribution System Improvement Charge (DSIC). A DSIC is a rate-mechanism that allows water utilities to recover investments in, and generate a return on, capital improvements to their water distribution system made between base rate proceedings. In August 2014, the Foundational Filing was approved by the NJBPU, which allows Middlesex to implement a DSIC rate to recover costs for qualifying projects that are placed in service in the six-month post-approval period. The DSIC rate is allowed to increase in three subsequent six month periods for any additional qualifying projects placed in service during those time periods. The maximum annual revenue allowed to be recovered under the approved Foundational Filing is \$3.6 million. The DSIC rate for the first six-month period costs is expected to become effective in May 2015 and generate \$0.3 of annual revenues.

In July 2012, the NJBPU approved an \$8.1 million increase in Middlesex's annual base water rates. A base rate increase request of \$11.3 million was filed in January 2012 seeking recovery of increased costs of operations, chemicals, fuel, electricity, taxes, labor and benefits, and decreases in industrial and commercial customer demand patterns, as well as capital investment in utility plant.

Tidewater - The DEPSC approved a \$0.8 million increase in Tidewater's annual base water rates, effective August 19, 2014. The originally-filed base water rate increase request of \$3.9 million, filed in November 2013 (subsequently revised to \$2.5 million, primarily resulting from lower employee benefit plan costs), was necessitated by capital investments Tidewater had made, or committed to make, as well as increased operations and maintenance costs. In connection with the rate increase application, Tidewater implemented a DEPSC approved 6.5% interim rate increase, subject to refund, on February 6, 2014. Since the final required and approved rate increase was less than the interim rate increase, Tidewater refunded \$0.4 million of previously deferred revenues to customers in the form of a one-time credit to each customer account.

Effective January 1, 2015, Tidewater implemented a DEPSC-approved DSIC rate increase which is expected to generate revenues of less than \$0.1 million annually.

In June 2012, the DEPSC approved a \$3.9 million increase in Tidewater's annual base water rates. A base rate increase request of \$6.9 million was filed in September 2011 seeking recovery of increased costs for operations, maintenance and taxes, as well as capital investment.

TESI - On October 1, 2013, TESI closed on its DEPSC-approved purchase of the wastewater utility assets of the Plantations development (the Plantations) for \$0.4 million and began providing wastewater services to the 600 residential customers in the Plantations in Delaware. Upon commencing service to the Plantations, annual revenues were approximately \$0.2 million. In October 2014, TESI implemented a 33.5% Plantations base wastewater rate increase (approximately \$0.1 million annually).

In June 2012, the DEPSC approved a \$0.6 million increase in TESI's annual base wastewater rates, a portion of which is to be phased in through 2015. A base rate increase request of \$0.8 million was filed in July 2011 seeking recovery of increased operation and maintenance costs, as well as capital investment.

Pinelands - In March 2013, the NJBPU approved a combined \$0.2 million increase in Pinelands Water and Pinelands Wastewater's annual base water and wastewater revenues. In its initial request, filed in August 2012, Pinelands had sought an increase of \$0.3 million on a combined basis. The rate increase for water service, which is approximately 50% of the approved increase, was phased-in over one year.

Southern Shores - Under the terms of a multi-year DEPSC-approved agreement expiring in 2020, customer rates will increase on January 1st of each year to generate additional annual revenue of \$0.1 million with each increase.

Twin Lakes - The Pennsylvania Public Utilities Commission (PAPUC) approved a \$0.1 million, three-year phased-in base water rate increase effective March 3, 2012. This increase was designed to recover capital investment in the upgrade and renovation of the Twin Lakes System, as well as increased operating costs.

Outlook

Revenues in 2015 are expected to be favorably impacted by the full year effect of Middlesex's and Tidewater's base water rate increases awarded in 2014, TESI's Plantations base wastewater rate increase and Tidewater's DAFB contract. In addition, revenues are expected to be favorably impacted by the implementation of the Tidewater DSIC effective since January 1, 2015 and a Middlesex DSIC expected to be effective in the second quarter of 2015. See "*Rates*" above for further discussion on these base rate increases as well as Middlesex's and Tidewater's DSIC requests.

Revenues and earnings are influenced by weather. Changes in water usage patterns, as well as increases in capital expenditures and operating costs, are significant factors in determining the timing and extent of rate increase requests. We continue to implement plans to further streamline operations and further reduce operating costs.

A market-driven lower discount rate, combined with the required adoption of a new mortality table that reflects current life span expectancies, is expected to result in higher employee benefit plan expense in 2015. See Note 7 of the Notes to Consolidated Financial Statements for further discussion of Employee Benefit Plans.

Our ability to increase operating income and net income is based significantly on four factors: weather, adequate and timely rate relief, effective cost management, and customer growth. These factors are evident in the discussions below which compare our results of operations from prior years.

Operating Results by Segment

The Company has two operating segments, Regulated and Non-Regulated. Our Regulated segment contributed approximately 88% of total revenues and approximately 93% of net income over the fiscal years 2012, 2013 and 2014. The discussion of the Company's results of operations is on a consolidated basis, and includes significant factors by subsidiary. The segments in the tables included below are comprised of the following companies:

Regulated- Middlesex, Tidewater, Pinelands, Southern Shores, TESI and Twin Lakes; Non-Regulated- USA, USA-PA, and White Marsh.

Results of Operations for 2014 as Compared to 2013

(In Millions) Years Ended December 31,

		<u>2014</u>		<u>2013</u>				
		Non-			Non-			
	Regulated	Regulated	<u>Total</u>	Regulated	Regulated	<u>Total</u>		
Revenues	\$103.3	\$13.8	\$117.1	\$100.7	\$14.1	\$114.8		
Operations and maintenance expenses	48.2	10.9	59.1	49.4	11.4	60.8		
Depreciation expense	11.2	0.2	11.4	10.8	0.2	11.0		
Other taxes	11.9	0.3	12.2	11.8	0.3	12.1		
Operating income	32.0	2.4	34.4	28.7	2.2	30.9		
Other income (expense), net	(0.3)	(0.1)	(0.4)	0.1	-	0.1		
Interest expense	5.5	0.1	5.6	5.7	0.1	5.8		
Income taxes	8.9	1.0	9.9	7.6	1.0	8.6		
Net income	\$17.3	\$1.2	\$18.5	\$15.5	\$1.1	\$16.6		

Operating Revenues

Operating revenues for the year ended December 31, 2014 increased \$2.3 million from the same period in 2013. This increase was primarily related to the following factors:

- Middlesex System revenues decreased \$0.5 million, primarily due to the following:
 - o Contract Sales to Municipalities decreased by \$1.1 million primarily due to the expiration of the Borough of Sayreville, New Jersey (Sayreville) wholesale contract in August 2013 (\$1.2 million), mitigated for part of 2014 by the NJBPU-approved rate increase implemented in July 2014 and by higher demand for water from customers (collectively \$0.1 million); and
 - o Revenues from General Metered Service (GMS) customers increased \$0.6 million from the same period in 2013, primarily due to the NJBPU-approved rate increase implemented in July 2014 (approximately \$1.7 million) partially offset by decreased GMS customer water demand (approximately \$0.9 million) as a result of unfavorable weather and Hess Corporation (Hess) ceasing its oil refining operations at its Port Reading, New Jersey facility in February 2013;
- Tidewater System revenues increased \$2.5 million, primarily due to the following:
 - o Higher customer water demand;
 - o Increased fees for new customer connections to our water system; and
 - The implementation of DEPSC-approved interim and final base rate increases (see "*Rates-Tidewater*" above for further discussion of the Tidewater base water rate increase);
- TESI's revenues increased \$0.5 million, primarily due to service revenues from the customers of the acquired Plantations wastewater system, which TESI began serving in October 2013, and the phase-in of TESI's 2012 base wastewater rate increase; and
- USA's revenues decreased \$0.4 million, primarily due to a lower level of billable supplemental services under our contract to operate the Avalon water utility, sewer utility and storm water system (see corresponding decrease in "Operations and Maintenance Expense" below; and
- Operating revenues at all other subsidiaries increased \$0.2 million.

Operation and Maintenance Expense

Operation and maintenance expenses for the year ended December 31, 2014 decreased \$1.6 million, primarily related to the following factors:

- Employee benefit expenses decreased \$3.0 million due primarily to lower postretirement employee benefit plan costs resulting from improved performance in 2013 on our investment of retirement plan funds and a higher discount rate used for the actuarially determined 2014 expense;
- Variable production costs decreased \$0.4 million primarily due to lower customer water demand and higher raw water quality in our Middlesex System;
- Expenditures for billable supplemental services related to USA's Avalon contract decreased \$0.4 million (see corresponding decrease in "Operating Revenues" above);
- Severe winter weather in early 2014 resulted in higher water main break costs of \$0.5 million in our Middlesex and Pinelands Systems and higher facilities maintenance expenses of \$0.1 million;
- Inspection, storm preparation, maintenance and repair services increased \$0.4 million at Middlesex's production and transmission and distribution facilities;
- Information technology expenses increased \$0.2 million primarily due to higher licensing and service contract fees;
- Liability insurance expenses increased \$0.2 million;
- Labor costs increased \$0.6 million, primarily related to higher overtime resulting from severe winter weather in our Middlesex System and higher average labor rates; and
- Operation and maintenance expenses for all other categories increased \$0.2 million.

Depreciation

Depreciation expense for the year ended December 31, 2014 increased \$0.5 million from the same period in 2013 due to a higher level of utility plant in service.

Other Taxes

Other taxes for the year ended December 31, 2014 were consistent with the same period in 2013, primarily due to lower revenue related taxes on lower taxable revenues in our Middlesex system offset by higher payroll taxes.

Other Income (Expense), net

Other Income, net for the year ended December 31, 2014 decreased \$0.5 million from the same period in 2013, primarily due to business development costs at our TESI subsidiary.

Interest Charges

Interest charges for the year ended December 31, 2014 decreased \$0.2 million from the same period in 2013, primarily due to lower average interest rates on long-term debt and lower average long-term debt outstanding.

Income Taxes

Income taxes for the year ended December 31, 2014 increased \$1.3 million from the same period in 2013, primarily due to increased operating income in 2014 as compared to 2013 and a higher effective tax rate, resulting from Middlesex's subsidiaries who pay state income taxes contributing a higher percentage of 2014 consolidated pre-tax income.

Net Income and Earnings Per Share

Net income for the year ended December 31, 2014 increased \$1.8 million from the same period in 2013. Basic and diluted earnings per share increased to \$1.14 and \$1.13, respectively for the year ended December 31, 2014 as compared to \$1.04 and \$1.03, respectively, for the year ended December 31, 2013.

Results of Operations for 2013 Compared to 2012

(In Millions) Years Ended December 31,

		<u>2013</u>		<u>2012</u>			
		Non-		Non-			
	Regulated	Regulated	<u>Total</u>	Regulated	Regulated	<u>Total</u>	
Revenues	\$100.7	\$14.1	\$114.8	\$97.8	\$12.6	\$110.4	
Operations and maintenance expenses	49.4	11.4	60.8	50.1	10.4	60.5	
Depreciation expense	10.8	0.2	11.0	10.2	0.2	10.4	
Other taxes	11.8	0.3	12.1	11.6	0.3	11.9	
Operating income	\$28.7	\$2.2	\$30.9	\$25.9	\$1.7	\$27.6	
Other income, net	0.1	-	0.1	0.8	0.1	0.9	
Interest expense	5.7	0.1	5.8	6.6	0.1	6.7	
Income taxes	7.6	1.0	8.6	6.6	0.8	7.4	
Net income	\$15.5	\$1.1	\$16.6	\$13.5	\$0.9	\$14.4	

Operating Revenues

Operating revenues for the year ended December 31, 2013 increased \$4.4 million from the same period in 2012. This increase was primarily related to the following factors:

- Middlesex System revenues increased \$1.7 million due to:
 - o Sales to GMS customers increased by \$1.6 million primarily due to the July 2012 base water rate increase and partially offset by decreased GMS customer demand resulting from:
 - Greater than expected precipitation events during the second and third quarters of 2013;
 - Hess, Middlesex's largest GMS customer, ceasing its oil refining operations at its Port Reading, New Jersey facility in February 2013;
 - o Contract Sales to municipalities were consistent with 2012, primarily due to the July 2012 base water rate increase offset by the loss of Sayreville as a customer in August 2013; and
 - Operating revenues for all other categories increased \$0.1 million;
- Tidewater System revenues increased \$0.8 million, primarily due to:
 - o Increased fixed service charges and increased fees from new water customer connections; and
 - The June 2012 implementation of the final component of its base water rate increase;
 - o Partially offsetting the increases above was lower customer demand resulting from greater than expected precipitation events during the second and third quarters of 2013;
- USA's revenues increased \$1.2 million, primarily due to revenues earned under our contract to operate the Avalon water utility, sewer utility and storm water system, which commenced in July 2012;
- USA-PA's revenues increased \$0.3 million, primarily from scheduled increases in the fixed fees paid under contract with the City of Perth Amboy;
- TESI's revenues increased \$0.3 million, primarily due to the June 2012 base wastewater rate increase; and
- All other subsidiaries' revenues increased \$0.1 million.

Operation and Maintenance Expense

Operation and maintenance expenses for the year ended December 31, 2013 increased \$0.3 million from the same period in 2012. This increase was primarily related to the following factors:

• Labor costs increased \$0.6 million due to lower capitalized payroll in 2013 and higher average labor rates. These increases were partially offset by a workforce reduction in our Delaware operations in March 2012;

- Variable production costs increased \$0.6 million, primarily from higher water treatment costs due to increased precipitation in 2013 as compared to 2012;
- Expenditures for USA's contract operations serving Avalon, commencing July 1, 2012, resulted in a \$0.2 million increase in labor costs and a \$0.8 million increase in direct costs for billable supplemental services;
- Employee benefit expenses decreased \$2.0 million due primarily due to an amendment of the Other Benefits Plan which increases contributions by future retirees; and
- All other operation and maintenance expense categories increased \$0.1 million.

Depreciation

Depreciation expense for the year ended December 31, 2013 increased \$0.6 million from the same period in 2012 due to a higher level of utility plant in service.

Other Taxes

Other taxes for the year ended December 31, 2013 increased \$0.2 million from the same period in 2012, primarily due to increased revenue related taxes on higher taxable revenues in our Middlesex system.

Other Income, net

Other Income, net for the year ended December 31, 2013 decreased \$0.8 million from the same period in 2012, primarily due to costs incurred in 2013 related to potential projects at Middlesex and TESI, lower Allowance for Funds Used During Construction, resulting from lower average construction work in progress balances, and lower rental income partially offset by higher interest income.

Interest Charges

Interest charges for the year ended December 31, 2013 decreased \$0.9 million from the same period in 2012, primarily due to lower average interest rates on long-term debt, resulting from Middlesex's refinancing of \$57.5 million of First Mortgage Bonds in December 2012 and January 2013.

Income Taxes

Income taxes for the year ended December 31, 2013 increased \$1.2 million from the same period in 2012, due to increased operating income in 2013 as compared to 2012.

Net Income and Earnings Per Share

Net income for the year ended December 31, 2013 increased \$2.2 million from the same period in 2012. Basic and diluted earnings per share increased to \$1.04 and \$1.03, respectively, for the year ended December 31, 2013 as compared to \$0.90 for the year ended December 31, 2012.

Liquidity and Capital Resources

Cash flows from operations are largely based on four factors: weather, adequate and timely rate increases, effective cost management and customer growth. The effect of those factors on net income is discussed in the Results of Operations section above.

For the year ended December 31, 2014, cash flows from operating activities decreased \$1.2 million to \$32.6 million. The decrease in cash flows from operating activities primarily resulted from the timing of vendor and interest payments partially offset by higher earnings and timing of income tax payments. The \$32.6 million of net cash flow from operations enabled us to fund all of our utility plant expenditures internally for the period.

For the year ended December 31, 2013, cash flows from operating activities increased \$4.2 million to \$33.8 million. Increased earnings and higher accounts payable, partially offset by higher income tax payments, were

the primary reasons for the increase in cash flow. The \$33.8 million of net cash flow from operations enabled us to fund all of our utility plant expenditures internally for the period.

Increases in certain operating costs impact our liquidity and capital resources. We continually monitor the need for timely rate filing to minimize the lag between the time we experience increased operating and capital costs and the time we receive appropriate rate relief. There can be no assurances however that our regulated subsidiaries' respective Utility Commissions will approve base water and/or wastewater rate increase requests in whole or in part or when the decisions will be rendered.

Capital Expenditures and Commitments

To fund our capital program, we use internally generated funds, short term and long term debt borrowings, proceeds from sales of common stock under our dividend reinvestment program (DRP) and, when market conditions are favorable, proceeds from sales offerings to the public of our common stock.

The table below summarizes our estimated capital expenditures for the years 2015-2017.

	(Millions)							
		2015		2016	2017	201	5-2017	
Distribution System	\$	18.0	\$	17.9 \$	13.7	\$	49.6	
Production System		7.0		11.6	12.7		31.3	
Computer Systems		0.9		2.4	2.1		5.4	
Other		2.7		2.0	4.6		9.3	
Total Estimated Capital Expenditures	\$	28.6	\$	33.9 \$	33.1	\$	95.6	

Our estimated capital expenditures for the items listed above are primarily comprised of the following:

- **Distribution System-**Projects associated with installation and relocation of water mains and service lines, construction of water storage tanks, installation and replacement of hydrants and meters and our RENEW Program, which is our initiative to clean and cement all unlined mains in the Middlesex System. In connection with our RENEW Program, we expect to spend \$5.1 million in 2015 and \$5.0 million in both 2016 and 2017.
- **Production System-**Projects associated with our water production and water treatment plants.
- Computer Systems-Purchase of hardware and software.
- Other-Purchase of vehicles and other transportation equipment, tools, furniture, laboratory equipment, security requirements and other general infrastructure needs.

The actual amount and timing of capital expenditures is dependent on customer growth, residential new home construction and sales and project scheduling.

To pay for our capital program in 2015, we plan on utilizing:

- Internally generated funds;
- Proceeds from the DRP;
- Funds available and held in trust under existing New Jersey State Revolving Fund (SRF) loans (currently, \$1.4 million) and, once the loan transaction is complete, proceeds from the 2015 New Jersey SRF program (up to \$5.0 million). SRF programs provide low cost financing for projects that meet certain water quality and system improvement benchmarks;
- Remaining funds available (\$7.0 million as of December 31, 2014) under Tidewater's October 2014 loan (see "Long-term Debt" below for further discussion of this loan); and
- Short-term borrowings, if necessary, through \$60.0 million of available lines of credit with several financial institutions. As of December 31, 2014, there remains \$41.0 million available to draw upon.

Sources of Liquidity

Short-term Debt. The Company had established lines of credit aggregating \$60.0 million throughout 2014. At December 31, 2014, the outstanding borrowings under these credit lines were \$19.0 million at a weighted average interest rate of 1.17%.

The weighted average daily amounts of borrowings outstanding under the Company's credit lines and the weighted average interest rates on those amounts were \$27.4 million and \$27.7 million at 1.41% and 1.41% for the years ended December 31, 2014 and 2013, respectively.

Long-term Debt. Subject to regulatory approval, the Company periodically issues long-term debt to fund its investments in utility plant and other assets. To the extent possible, the Company finances qualifying capital projects under SRF loan programs in New Jersey and Delaware. These government programs provide financing at interest rates that are typically below rates available in the broader financial markets. A portion of the borrowings under the New Jersey SRF is interest-free. We participated in the New Jersey SRF loan program during 2014 and have qualified to participate in the 2015 New Jersey SRF program with an expected closing date in May 2015.

In October 2014, Tidewater completed a \$15.0 million debt transaction. In December 2014 and February 2015, Tidewater borrowed \$8.0 million and \$3.0 million, respectively, under the loan agreement, which allows Tidewater to borrow, in increments at its discretion, until April 30, 2015. The interest rate on the \$11.0 million is 4.46%. The proceeds were used to pay down short-term debt and for other general corporate purposes. The interest rate on any borrowings from the remaining \$4.0 million proceeds will be set at the time of the borrowing. Those funds are expected to be used to fund a portion of Tidewater's ongoing capital program. The final maturity date of all borrowings under this loan agreement is April 1, 2040.

In May 2014, Middlesex borrowed approximately \$3.8 million through the New Jersey Environmental Infrastructure Trust (NJEIT) under the New Jersey SRF loan program and issued first mortgage bonds designated as Series VV (approximately \$2.8 million) and Series WW (approximately \$0.9 million). The interest rate on the Series VV bond is zero and the interest rate on the Series WW bond ranges from 3.0% to 5.0% depending on the serial maturity date. The final maturity date for both bonds is August 1, 2033. Proceeds were recorded as Restricted Cash and can only be used for the Middlesex 2014 RENEW project, which is part of a program to clean and cement all unlined mains in the Middlesex system. As of December 31, 2014, there remains \$1.4 million of proceeds available to Middlesex.

In 2014, Tidewater borrowed \$0.6 million, which represented the balance of a \$1.1 million project specific loan with the Delaware SRF at an interest rate of 3.45% and final maturity of August 1, 2031.

In May 2013, Middlesex borrowed \$3.9 million through the NJEIT under the New Jersey SRF loan program and issued First Mortgage Bonds (Bonds) designated as Series TT (\$2.9 million) and Series UU (\$1.0 million). The interest rate on the Series TT Bonds is zero and the interest rate on the Series UU Bonds ranges from 3.0% to 3.25% depending on the serial maturity date. The final maturity date for the Bonds is August 1, 2032. Proceeds were used for the Middlesex 2013 RENEW Program.

Substantially all of the Utility Plant of the Company is subject to the lien of its mortgage, which includes debt service and capital ratio covenants. The Company is in compliance with all of its mortgage covenants and restrictions.

Common Stock. The Company periodically issues shares of common stock in connection with its DRP. The Company raised \$1.5 million through the issuance of 0.1 million shares under the DRP during 2014. In February 2015, the Company filed a petition with the NJBPU seeking approval to increase the number of shares authorized under the DRP from 2.3 million shares to 3.0 million shares.

Contractual Obligations

In the course of normal business activities, the Company enters into a variety of contractual obligations and commercial commitments. Some of these items result in direct obligations on the Company's balance sheet while others are commitments, some firm and some based on uncertainties, which are disclosed in the Company's consolidated financial statements.

The table below presents our known contractual obligations for the periods specified as of December 31, 2014.

Payment Due by Period
(Millions of Dollars)

	Total	Less than 1 Year	2-3 Years	4-5 Years	More than 5 Years
Long Term Debt*	\$140.0	\$ 5.9	\$ 12.3	\$ 12.6	\$ 109.2
Notes Payable	19.0	19.0	-	-	-
Interest on Long-term Debt	83.4	5.6	10.5	9.5	57.8
Purchased Water Contracts	26.0	5.5	5.6	5.1	9.8
Wastewater Operations	21.8	5.3	11.0	5.5	-
Total	\$290.2	\$ 41.3	\$ 39.4	\$ 32.7	\$ 176.8

^{*}Does not include Premium on Long-term Debt

The table above does not reflect any anticipated cash payments for postretirement benefit plan obligations. The effect on the timing and amount of these payments resulting from potential changes in actuarial assumptions and returns on plan assets cannot be estimated. In 2014, the Company contributed \$5.3 million to its postretirement benefit plans and expects to contribute approximately \$5.0 million in 2015.

Adoption of Tangible Property Treasury Regulations

The Internal Revenue Service (IRS) has issued final regulations pertaining to the deductibility of costs that qualify as repairs on tangible property. The regulations, which are required to be adopted for the tax year beginning January 1, 2014, redefine the characteristics previously used by the Company to determine tax deductibility of expenditures associated with tangible property. Under the regulations, the IRS has provided guidelines for certain industries, but not for regulated public water utilities. Consequently, the Company has undertaken a comprehensive study to support the integration of the new regulations into its tax policies prospectively, and to determine the level of deductibility for income tax purposes, if any, for expenditures incurred on projects completed in prior years where such expenditures were capitalized, but may now be considered currently deductible as repairs under the new regulations. Initial information obtained from the study, while preliminary and therefore inconclusive at this time, indicates there may be up to \$6.8 million of refundable taxes previously paid to the IRS. Absent specific IRS guidelines, the Company is in the process of reviewing and assessing the results of the preliminary study. However, it is probable that any net tax benefits that may result from adopting, partially or in full, the findings from the study and results in a change in the accounting method for these type of expenditures will be considered in determining the revenue requirement used to set base rates for the Company in a future regulatory proceeding, after formal adoption by the Company of the tangible property regulations. The Company will adopt the regulations by filing a change in accounting method request with its 2014 Federal income tax return due no later than September 15, 2015. Consequently, due to the uncertainty regarding the amount of any net tax benefit, as well as the regulatory treatment probability described above, adoption of the new regulations will not have a significant impact on the Company's financial statements or effective tax rate

Critical Accounting Policies and Estimates

The application of accounting policies and standards often requires the use of estimates, assumptions and judgments. The Company regularly evaluates these estimates, assumptions and judgments, including those related to the calculation of pension and postretirement benefits, unbilled revenues, and the recoverability of certain assets, including regulatory assets. The Company bases its estimates, assumptions and judgments on historical experience and current operating environment. Changes in any of the variables that are used for the Company's estimates, assumptions and judgments may lead to significantly different financial statement results.

Our critical accounting policies are set forth below.

Regulatory Accounting

We maintain our books and records in accordance with accounting principles generally accepted in the United States of America. Middlesex and certain of its subsidiaries, which account for approximately 88% of Operating Revenues and 99% of Total Assets, are subject to regulation in the states in which they operate. Those companies are required to maintain their accounts in accordance with regulatory authorities' rules and guidelines, which may differ from other authoritative accounting pronouncements. In those instances, the Company follows the guidance in the Financial Accounting Standards Board Accounting Standards Codification Topic 980 *Regulated Operations* (Regulatory Accounting).

In accordance with Regulatory Accounting, costs and obligations are deferred if it is probable that these items will be recognized for rate-making purposes in future rates. Accordingly, we have recorded costs and obligations, which will be amortized over various future periods. Any change in the assessment of the probability of rate-making treatment will require us to change the accounting treatment of the deferred item. We have no reason to believe any of the deferred items that are recorded will be treated differently by the regulators in the future.

Revenues

Revenues from metered customers include amounts billed on a cycle basis and unbilled amounts estimated from the last meter reading date to the end of the accounting period. The estimated unbilled amounts are determined by utilizing factors which may include historical consumption usage, current weather patterns and economic conditions. Differences between estimated revenues and actual billings are recorded in a subsequent period.

Revenues from unmetered customers are billed at a fixed tariff rate in advance at the beginning of each service period and are recognized in revenue ratably over the service period.

Revenues from the Perth Amboy management contract are comprised of fixed and variable fees. Fixed fees, which have been set for the life of the contract, are billed monthly and recorded as earned. Variable fees, which are based on billings and other factors, are recorded upon approval of the amount by Perth Amboy. The variable fees are not a material component of the management contract.

Revenues from USA's operations and maintenance contract for the Avalon water utility, sewer utility and storm water system are fixed for the life of the contract, are billed monthly and recorded as earned. USA also provides services to Avalon in addition to the base services provided under the operation and maintenance contract. These additional services are recorded as earned and billed upon approval of Avalon.

Retirement Benefit Plans

The costs for providing retirement benefits are dependent upon numerous factors, including actual plan experience and assumptions of future experience. Future retirement benefit plan obligations and expense will depend on future investment performance, changes in future discount rates and various other demographic factors related to the population participating in the Company's retirement benefit plans, all of which can change significantly in future years.

We maintain a noncontributory defined benefit pension plan (Pension Plan) which covers all currently active employees who were hired prior to April 1, 2007. In addition, the Company maintains an unfunded supplemental plan for its executive officers.

The Company has a retirement benefit plan other than pensions (Other Benefits Plan) for substantially all of its retired employees. Employees hired after March 31, 2007 are not eligible to participate in the Other Benefits Plan. Coverage includes healthcare and life insurance.

The allocation by asset category of retirement benefit plan assets at December 31, 2014 and 2013 is as follows:

	Pension	Pension Plan		fits Plan		
Asset Category	<u>2014</u>	<u>2013</u>	<u>2014</u>	<u>2013</u>	Target	Range
Equity Securities	60.7%	65.4%	49.5%	47.8%	60%	30-70%
Debt Securities	35.8%	32.1%	47.5%	47.9%	38%	25-70%
Cash	1.2%	0.8%	2.8%	3.6%	2%	0-10%
Real Estate/Commodities	2.3%	1.7%	0.2%	0.7%	0%	0-5%
Total	100.0%	100.0%	100.0%	100.0%		

The discount rate, compensation increase rate and long-term rate of return utilized for determining our postretirement benefit plans' future obligations as of December 31, 2014 are as follows:

	Pension Plan	Other Benefits Plan
Discount Rate	3.91%	3.91%
Compensation Increase	3.00%	3.00%
Long-term Rate of Return	7.50%	7.50%

The Company adopted the use of the recently issued Society of Actuaries' mortality table (RP 2014). RP 2014 was used in the determination of our postretirement benefit obligations as of December 31, 2014 and costs for 2015. Use of the RP 2014 mortality table, which extends the assumed life expectancies of our postretirement benefit plan participants, resulted in significant increases to our postretirement benefit obligations as of December 31, 2014 and is expected to increase our costs in 2015.

For the 2014 valuation, costs and obligations for our Other Benefits Plan assumed a 9.0% annual rate of increase in the per capita cost of covered healthcare benefits in 2015 with the annual rate of increase declining 1.0% per year for 2016-2018 and 0.5% per year for 2019-2020, resulting in an annual rate of increase in the per capita cost of covered healthcare benefits of 5% by year 2020.

The following is a sensitivity analysis for certain actuarial assumptions used in determining projected benefit obligations (PBO) and expenses for our postretirement benefit plans:

Pension Plan

	Estimated Increase/ (Decrease) on PBO	Estimated Increase/ (Decrease) on Expense		
Actuarial Assumptions	(000s)	(000s)		
Discount Rate 1% Increase	\$ (11,229)	\$ (637)		
Discount Rate 1% Decrease	14,446	971		

Other Benefits Plan

	Estimated Increase/ (Decrease) on PBO		Inc (Dec	mated rease/ crease) xpense
Actuarial Assumptions	(000s)		(0	00s)
Discount Rate 1% Increase	\$	(8,216)	\$	(626)
Discount Rate 1% Decrease		10,855		780
Healthcare Cost Trend Rate 1% Increase		9,404		1,070
Healthcare Cost Trend Rate 1% Decrease		(7,298)		(842)

The discount rates used at our December 31 measurement date for determining future postretirement benefit plans' obligations and costs are determined based on market rates for long-term, high-quality corporate bonds specific to our Pension Plan and Other Benefits Plan's asset allocation. The expected long-term rate of return for Pension Plan and Other Benefits Plan assets is determined based on historical returns and our asset allocation.

Recent Accounting Standards

See Note 1(q) of the Notes to Consolidated Financial Statements for a discussion of recent accounting pronouncements.

ITEM 7A. QUALITATIVE AND QUANTITATIVE DISCLOSURES ABOUT MARKET RISK.

We are exposed to market risk associated with changes in interest rates and commodity prices. The Company is subject to the risk of fluctuating interest rates in the normal course of business. Our policy is to manage interest rates through the use of fixed rate long-term debt and, to a lesser extent, variable rate long-term and short-term debt. The Company's interest rate risk related to existing fixed rate, long-term debt is not material due to the term of the majority of our First Mortgage Bonds, which have final maturity dates ranging from 2018 to 2047. Over the next twelve months, approximately \$5.9 million of the current portion of 42 existing long-term debt instruments will mature. The Company manages its interest rate risk related to existing variable-rate long-term and short-term debt by limiting our variable rate exposure. Applying a hypothetical change in the rate of interest charged by 10% on those fixed- and variable-rate borrowings would not have a material effect on our earnings.

Our risks associated with commodity price increases for chemicals, electricity and other commodities are reduced through contractual arrangements and the ability to recover price increases through rates. Non-performance by these commodity suppliers could have a material adverse impact on our results of operations, financial position and cash flows.

We are exposed to credit risk for both our Regulated and Non-Regulated business segments. Our Regulated operations serve residential, commercial, industrial and municipal customers while our Non-Regulated operations engage in business activities with developers, government entities and other customers. Our primary credit risk is exposure to customer default on contractual obligations and the associated loss that may be incurred due to the non-payment of customer accounts receivable balances. Our credit risk is managed through established credit and collection policies which are in compliance with applicable regulatory requirements and involve monitoring of customer exposure and the use of credit risk mitigation measures such as letters of credit or prepayment arrangements. Our credit portfolio is diversified with no significant customer or industry concentrations. In addition, our Regulated businesses are generally able to recover all prudently incurred costs including uncollectible customer accounts receivable expenses and collection costs through rates.

The Company's retirement benefit plan assets are exposed to the market prices of debt and equity securities. Changes to the Company's retirement benefit plan assets' value can impact the Company's retirement benefit plan expense, funded status and future minimum funding requirements. Our risk is reduced through our ability to recover retirement benefit plan costs through rates.

ITEM 8. FINANCIAL STATEMENTS AND SUPPLEMENTARY DATA.

REPORT OF INDEPENDENT REGISTERED PUBLIC ACCOUNTING FIRM

Board of Directors and Stockholders Middlesex Water Company

We have audited the accompanying consolidated balance sheets and consolidated statements of capital stock and long-term debt of Middlesex Water Company (the "Company") as of December 31, 2014 and 2013, and the related consolidated statements of income, common stockholders' equity, and cash flows for each of the years in the three-year period ended December 31, 2014. These consolidated financial statements are the responsibility of the Company's management. Our responsibility is to express an opinion on these consolidated financial statements based on our audits.

We conducted our audits in accordance with the standards of the Public Company Accounting Oversight Board (United States). Those standards require that we plan and perform the audit to obtain reasonable assurance about whether the financial statements are free of material misstatement. An audit includes examining, on a test basis, evidence supporting the amounts and disclosures in the financial statements. An audit also includes assessing the accounting principles used and significant estimates made by management, as well as evaluating the overall financial statement presentation. We believe that our audits provide a reasonable basis for our opinion.

In our opinion, the consolidated financial statements referred to above present fairly, in all material respects, the financial position of Middlesex Water Company as of December 31, 2014 and 2013, and the results of their operations and their cash flows for each of the years in the three-year period ended December 31, 2014, in conformity with accounting principles generally accepted in the United States of America.

We also have audited, in accordance with the standards of the Public Company Accounting Oversight Board (United States), Middlesex Water Company's internal control over financial reporting as of December 31, 2014, based on criteria established in *Internal Control—Integrated Framework* issued by the Committee of Sponsoring Organizations of the Treadway Commission (2013 framework), and our report dated March 5, 2015 expressed an unqualified opinion.

/s/ Baker Tilly Virchow Krause, LLP

Philadelphia, Pennsylvania

March 5, 2015

MIDDLESEX WATER COMPANY CONSOLIDATED BALANCE SHEETS

(In thousands)

UTILITY PLANT: Water Production	ASSETS		Dec	cember 31,	Dec	ember 31,
Transmission and Distribution \$38,14 \$3.99 General \$8.51 \$5.5 Construction Work in Progress \$8.145 \$8.851 \$5.5 Construction Work in Progress \$8.145 \$8.392 \$5.5 Less Accumalacet Depreciation \$117,980 \$110,30 UITLITY PLANT-NET \$46.5 \$446.6 \$446.6 CURRENT ASSETS: Cash and Cash Equivalents \$2.673 \$4.8 Accounts Receivable, net \$10,012 \$11.6 Unbrilled Revenues \$5.937 \$5.5 Materials and Supplies (at average cost) \$2.255 \$1.9 Prepayaments \$1.980 \$1.7 TOTAL CURRENT ASSETS: \$2.864 \$2.5 Prepayaments \$1.980 \$1.7 TOTAL CURRENT ASSETS \$2.864 \$2.5 AND OTHER ASSETS: Preliminary Survey and Investigation Charges \$3.474 \$3.5 Regulatory Assets \$6.6216 \$3.4 Regulatory Assets \$6.6216 \$3.4 Regulatory Assets \$6.6216 \$3.4 Regulatory Assets \$6.6216 \$3.4 Regulatory Assets \$7.572 \$5.500 Restricted Cash \$8.575 \$5.500 TOTAL DETERRED CHARGES AND OTHER ASSETS \$7.572 \$5.500 CAPITALIZATION AND LIABILITIES \$8.575,72 \$5.500 CAPITALIZATION AND LIABILITIES \$8.575,72 \$5.500 CAPITALIZATION AND LIABILITIES \$8.575,72 \$5.500 Retained Farmings \$4.8623 \$4.500 Retained Farmings \$4.8623 \$4.500 Retained Farmings \$4.8623 \$4.500 Retained Farmings \$8.500 \$4.500 Re		Water Production	· ·		•	
Contraction Work in Progress \$8,851 5.56 Construction Work in Progress \$8,1392 5.56 Construction Work in Progress \$8,392 5.56 Construction Work in Progress \$8,392 5.56 Construction Work in Progress \$8,392 5.56 Course Receivable and Construction \$1,796 1.10 Course Receivable and C	UIILIII FLANI.		J		Ф	
Construction Work in Progress						55,670
TOTAL S83,392 556,8						8,410
Less Accumulated Depreciation 117,986 110.3 111.117 111.117 146.466 446.						556,845
CURRENT ASSETS: Cash and Cash Equivalents						110,366
Accounts Receivable, net 10,012 11,6 11,6 11,6 12,7 13,5 13,6 14,6				465,406		446,479
Unbilded Revenues 5,937 5,56 19 19 19 19 19 19 19 1	CURRENT ASSETS:					4,834
Materials and Supplies (at average cost) 2.253 1.9 Prepayments 1.989 1.7 TOTAL CURRENT ASSETS 2.864 2.5.8 DEFERRED CHARGES Unamortized Debt Expense 3.474 3.5 AND OTHER ASSETS Preliminary Survey and Investigation Charges 2.211 4.7 Regulatory Assets 66.216 3.3.1 Operations Contracts, Developer and Other Receivables 3.313 2.7 Restricted Cash 0.573 2.4 Non-utility Assets - Net 9,197 9,4 Other 518 7.7 7.0 5.8 TOTAL DEFERRED CHARGES AND OTHER ASSETS 8.75,072 8.30,3 TOTAL ASSETS 8.75,772 8.30,3 CAPITALIZATION AND I.IABILITIES CAPITALIZATION AND I.IABILITIES Common Stock, No Par Value 8.46,23 42,5 TOTAL COMMON EQUITY 197,291 188.7 Preferred Stock 2.436 2.8 Long-term Debt 136,099 129,7 TOTAL COMMON EQUITY 197,291 188.7 Accounts Payable 1,000 2.84 Accounted Taxes 8,948 8,11 Accounts Payable 6,354 6,35 Accumel Interest 1,104 1,11 Unearmed Revenues and Advanced Service Fees 8,99 8.8 Accumel Interest 1,000 1,000 2.9 TOTAL COMMON EQUITY 1,000 2.9 ACCOUNTINGENT LIABILITIES (Note 4) COMMITMENTS AND CONTINGENT LIABILITIES (Note 4) COMMITMENTS AND CONTINGENT LIABILITIES (Note 4) COMMITMENTS AND CONTINGENT LIABILITIES (Note 4) Continued to Deferred Investment Tax Credits 910 9.00 Accumulated Deferred Investment Tax Credits 910 9.00		· · · · · · · · · · · · · · · · · · ·		,		11,640
Prepayments 1,989 1,7 TOTAL CURRENT ASSETS 22,864 25,8 DEFERRED CHARGES Unamortized Debt Expense 3,474 3,5 AND OTHER ASSETS: Preliminary Survey and Investigation Charges 2,211 4,7 Regulatory Assets 66,216 34,3 Operations Contracts, Developer and Other Receivables 3,313 2,7 Restricted Cash 9,197 9,4 Other 518 7,7 TOTAL DEFERRED CHARGES AND OTHER ASSETS 87,502 580,0 TOTAL ASSETS \$ 575,772 \$ 530,3 CAPITALIZATION AND LIABILITIES CAPITALIZATION AND LIABILITIES 148,668 146,1 CAPITALIZATION Extra to the common Stock, No Par Value \$ 148,668 \$ 146,1 Retained Earnings 48,623 42,5 TOTAL COMMON EQUITY 197,291 1887, TOTAL COMMON EQUITY 197,291 1887, TOTAL COMMON EQUITY 197,291 1887, TOTAL CAPITALIZATION 335,766 321,4 CURRENT Current Portion of Long-term Debt 136,039 129,7 TOTAL CAPITALIZATION 335,766 321,4 Accrued Interest 1,134 1,1 Long-arend Revenues and Advanced Service Fees 839 8 Other 1,687 2,3 TOTAL CURRENT LIABILITIES 2,3 COMMITMENTS AND CONTINGENT LIABILITIES Customer Advances for Construction 43,872 5,26 COMMITMENTS AND CONTINGENT LIABILITIES Customer Advances for Construction 47,316 39,11 Regulatory Liability - Cost of Utility Plant Removal 10,273 9,6 Other 1,277 1,3 TOTAL DEFERRED CREDITS 46,879 94,2 CONTRIBUTIONS IN AID OF CONSTRUCTION 69,255 61,9 Contract and the construction 69,255 61,9						5,652
TOTAL CURRENT ASSETS 22,864 25,8				,		1,984
DEFERRED CHARGES						1,728
AND OTHER ASSETS: Preliminary Survey and Investigation Charges 66,216 3.43. Regulatory Assets 66,216 3.43. Operations Contracts, Developer and Other Receivables 3.313 2.7. Restricted Cash 0.2,573 2.24. Non-utility Assets - Net 9,197 9.4. Other 518 7.7. TOTAL DEFERRED CHARGES AND OTHER ASSETS 8.7,502 5.80. TOTAL ASSETS \$ 575,772 \$ 530.3. **CAPITALIZATION AND LIABILITIES** **CURRENT AND CONTINUED AND LIABILITIES** **CURRENT Current Portion of Long-term Debt 3.5.10 3.5.766 3.21.4 **CURRENT Current Portion of Long-term Debt 5.910 2.5.3 **CURRENT Current Portion of Long-term Debt 5.910 2.5.3 **CURRENT Current Portion of Long-term Debt 5.910 2.5.4 **COUNTS Payable 9.94.8 **COUNTS Payable 9.94.8 **COUNTS Payable 9.94.8 **COUNTS Payable 9.94.8 **COUNTINUENTS AND CONTINUENT LIABILITIES** **COUNTINUENTS AND CONTINUENT LIABILITIES** **COUNTINUENTS AND CONTINUENT LIABILITIES** **COUNTINUENTS AND CONTINUENT LIABILITIES** **COUNTINUENTS AND OTHER LIABILITIES** **COUNTINUENT AND OTHER LIABILITIES**		TOTAL CURRENT ASSETS		22,864		25,838
Regulatory Assets	DEFERRED CHARGES					3,526
Operations Contracts, Developer and Other Receivables	AND OTHER ASSETS:			· · · · · · · · · · · · · · · · · · ·		4,728
Restricted Cash 2,573 2,4 Non-utility Assets - Net 9,197 9,14 Other 518 7,7502 58,0 TOTAL DEFERRED CHARGES AND OTHER ASSETS 87,502 58,0 TOTAL ASSETS 5,75,72 5,30,3 CAPITALIZATION AND LIABILITIES				,		34,386
Non-utility Assets - Net 9,197 0,40 Other						2,744
Other				,		2,473
TOTAL DEFERRED CHARGES AND OTHER ASSETS \$7,502 \$8,0 TOTAL ASSETS \$75,772 \$530,3 CAPITALIZATION AND LIABILITIES		•				9,440
TOTAL ASSETS \$ 575,772 \$ 530,3						727
CAPITALIZATION AND LIABILITIES Common Stock, No Par Value \$ 148,668 \$ 146,11						58,024
Common Stock, No Par Value		TOTAL ASSETS	\$	575,772	\$	530,341
Retained Earnings				110.110		11610
TOTAL COMMON EQUITY 197,291 188.7 Preferred Stock 2,436 2,8 Long-term Debt 136,039 129,7 TOTAL CAPITALIZATION 335,766 321,4	CAPITALIZATION:		\$		\$	146,185
Preferred Stock						42,560
Long-term Debt 136,039 129,7						
TOTAL CAPITALIZATION 335,766 321,4				,		
Notes Payable						321,429
Notes Payable	CURRENT	Current Portion of Long-term Debt		5,910		5,386
Accounts Payable 6,354 6,3 Accrued Taxes 8,948 8,1 Accrued Interest 1,134 1,1 Unearned Revenues and Advanced Service Fees 839 8 Other 1,687 2,3 TOTAL CURRENT LIABILITIES 43,872 52,6 COMMITMENTS AND CONTINGENT LIABILITIES (Note 4) DEFERRED CREDITS Customer Advances for Construction 21,978 21,8 AND OTHER LIABILITIES: Accumulated Deferred Investment Tax Credits 910 9 Accumulated Deferred Income Taxes 47,306 39,1 Employee Benefit Plans 45,135 21,3 Regulatory Liability - Cost of Utility Plant Removal 10,273 9,6 Other 1,277 1,3 TOTAL DEFERRED CREDITS AND OTHER LIABILITIES 126,879 94,2 CONTRIBUTIONS IN AID OF CONSTRUCTION 69,255 61,9	LIABILITIES:					28,450
Accrued Taxes				,		6,328
Accrued Interest 1,134 1,1 Unearned Revenues and Advanced Service Fees 839 8 Other 1,687 2,3 TOTAL CURRENT LIABILITIES 43,872 52,6				8,948		8,132
Unearned Revenues and Advanced Service Fees 839 0ther 1,687 2,3 TOTAL CURRENT LIABILITIES 43,872 52,6 COMMITMENTS AND CONTINGENT LIABILITIES (Note 4)				1,134		1,151
Other 1,687 2,3 TOTAL CURRENT LIABILITIES 43,872 52,6 COMMITMENTS AND CONTINGENT LIABILITIES (Note 4) DEFERRED CREDITS Customer Advances for Construction 21,978 21,8 AND OTHER LIABILITIES: Accumulated Deferred Investment Tax Credits 910 9 Accumulated Deferred Income Taxes 47,306 39,1 Employee Benefit Plans 45,135 21,3 Regulatory Liability - Cost of Utility Plant Removal 10,273 9,6 Other 1,277 1,3 TOTAL DEFERRED CREDITS AND OTHER LIABILITIES 126,879 94,2 CONTRIBUTIONS IN AID OF CONSTRUCTION 69,255 61,9		Unearned Revenues and Advanced Service Fees		,		837
TOTAL CURRENT LIABILITIES 43,872 52,6						2,394
DEFERRED CREDITS						52,678
AND OTHER LIABILITIES: Accumulated Deferred Investment Tax Credits 910 9 Accumulated Deferred Income Taxes 47,306 39,1 Employee Benefit Plans 45,135 21,3 Regulatory Liability - Cost of Utility Plant Removal 10,273 9,6 Other 1,277 1,3 TOTAL DEFERRED CREDITS AND OTHER LIABILITIES 126,879 94,2 CONTRIBUTIONS IN AID OF CONSTRUCTION 69,255 61,9	COMMITMENTS AND CONTI	NGENT LIABILITIES (Note 4)				
AND OTHER LIABILITIES: Accumulated Deferred Investment Tax Credits 910 9 Accumulated Deferred Income Taxes 47,306 39,1 Employee Benefit Plans 45,135 21,3 Regulatory Liability - Cost of Utility Plant Removal 10,273 9,6 Other 1,277 1,3 TOTAL DEFERRED CREDITS AND OTHER LIABILITIES 126,879 94,2 CONTRIBUTIONS IN AID OF CONSTRUCTION 69,255 61,9	DEFERRED CREDITS	Customer Advances for Construction		21,978		21,837
Accumulated Deferred Income Taxes 47,306 39,1	AND OTHER LIABILITIES:	Accumulated Deferred Investment Tax Credits				989
Employee Benefit Plans		Accumulated Deferred Income Taxes		47,306		39,110
Regulatory Liability - Cost of Utility Plant Removal 10,273 9,6 Other		Employee Benefit Plans				21,335
Other 1,277 1,3 TOTAL DEFERRED CREDITS AND OTHER LIABILITIES 126,879 94,2 CONTRIBUTIONS IN AID OF CONSTRUCTION 69,255 61,9				,		9,639
TOTAL DEFERRED CREDITS AND OTHER LIABILITIES 126,879 94,2 CONTRIBUTIONS IN AID OF CONSTRUCTION 69,255 61,9						1,348
						94,258
	CONTRIBUTIONS IN AID OF O	CONSTRUCTION		69,255		61,976
		TOTAL CAPITALIZATION AND LIABILITIES	\$	575,772	\$	530,341

MIDDLESEX WATER COMPANY CONSOLIDATED STATEMENTS OF INCOME

(In thousands except per share amounts)

Years Ended December 31,

		is Ended December		J1,		
	2014		2013		2012	
Operating Revenues	\$ 117,139	\$	114,846	\$	110,379	
Operating Expenses:						
Operations and Maintenance	59,129		60,748		60,458	
Depreciation	11,444		10,988		10,409	
Other Taxes	12,174		12,140		11,865	
Total Operating Expenses	82,747		83,876		82,732	
Operating Income	34,392		30,970		27,647	
Other Income (Expense):						
Allowance for Funds Used During Construction	317		314		484	
Other Income	281		183		517	
Other Expense	(1,001)		(406)		(144)	
Total Other Income (Expense), net	(403)		91		857	
Interest Charges	5,607		5,807		6,725	
Income before Income Taxes	28,382		25,254		21,779	
Income Taxes	9,937		8,621		7,383	
Net Income	18,445		16,633		14,396	
Preferred Stock Dividend Requirements	151		190		206	
Earnings Applicable to Common Stock	\$ 18,294	\$	16,443	\$	14,190	
Earnings per share of Common Stock:						
Basic	\$ 1.14	\$	1.04	\$	0.90	
Diluted	\$ 1.13	\$	1.03	\$	0.90	
Average Number of						
Common Shares Outstanding:						
Basic	16,052		15,868		15,733	
Diluted	16,226		16,110		15,995	
Cash Dividends Paid per Common Share	\$ 0.763	\$	0.753	\$	0.743	

MIDDLESEX WATER COMPANY CONSOLIDATED STATEMENTS OF CASH FLOWS

(In thousands)

		1	2012			
CASH FLOWS FROM OPERATING ACTIVITIES:	•	10.445	•	16 633	•	14.206
Net Income Adjustments to Reconcile Net Income to	\$	18,445	\$	16,633	\$	14,396
Net Cash Provided by Operating Activities:						
Depreciation and Amortization		12,191		11,858		11,232
Provision for Deferred Income Taxes and Investment Tax Credits		3,130		2,915		3,959
Equity Portion of Allowance for Funds Used During Construction (AFUDC)		(207)		(201)		(309)
Cash Surrender Value of Life Insurance		(108)		(226)		(151)
Stock Compensation Expense		539		493		553
Changes in Assets and Liabilities:						
Accounts Receivable		1,950		1,201		2,441
Unbilled Revenues		(285)		(169)		(641)
Materials & Supplies		(269)		(581) 527		620
Prepayments Accounts Payable		(261) 26		2,520		(633) (1,898)
Accrued Taxes		816		(1,134)		1,419
Accrued Interest		(17)		196		(673)
Employee Benefit Plans		(3,243)		(1,140)		270
Unearned Revenue & Advanced Service Fees		2		81		22
Other Assets and Liabilities		(138)		832		(1,035)
NET CASH PROVIDED BY OPERATING ACTIVITIES		32,571		33,805		29,572
CASH FLOWS FROM INVESTING ACTIVITIES:						
Utility Plant Expenditures, Including AFUDC of \$110 in 2014, \$113 in 2013 and \$175 in 2012		(22,596)		(20,080)		(21,578)
Restricted Cash		(100)		323		464
Distribution From/(Investment In) Joint Venture		857		(1,655)		(1,200)
NET CASH USED IN INVESTING ACTIVITIES CASH FLOWS FROM FINANCING ACTIVITIES:		(21,839)		(21,412)		(22,314)
Redemption of Long-term Debt		(5,481)		(11,230)		(56,725)
Proceeds from Issuance of Long-term Debt		12,246		4,045		60,350
Net Short-term Bank Borrowings		(9,450)		500		3,700
Deferred Debt Issuance Expense		(141)		(57)		(1,160)
Premium on Long-term Debt		-		- 1		2,236
Restricted Cash		-		6,070		(6,223)
Proceeds from Issuance of Common Stock		1,493		1,368		1,587
Payment of Common Dividends		(12,231)		(11,943)		(11,679)
Payment of Preferred Dividends		(151)		(190)		(206)
Construction Advances and Contributions-Net		822		853		781
NET CASH USED IN FINANCING ACTIVITIES NET CHANGES IN CASH AND CASH EQUIVALENTS		(12,893) (2,161)		(10,584) 1,809		(7,339)
CASH AND CASH EQUIVALENTS AT BEGINNING OF PERIOD		4,834		3,025		3,106
CASH AND CASH EQUIVALENTS AT END OF PERIOD	\$	2,673	\$	4,834	\$	3,025
	-		-	.,,,,,		
SUPPLEMENTAL DISCLOSURE OF NON-CASH ACTIVITY:						
Utility Plant received as Construction Advances and Contributions	\$	6,598	\$	3,176	\$	1,015
Long-term Debt Deobligation	\$	-	\$	64	\$	255
SUPPLEMENTAL DISCLOSURE OF CASH FLOWS INFORMATION:						
Cash Paid During the Year for:		_		_		
Interest	\$	5,745	\$	5,743	\$	7,537
Interest Capitalized	\$	110	\$	113	\$	175
Income Taxes	\$	5,903	\$	7,009	\$	2,349

MIDDLESEX WATER COMPANY CONSOLIDATED STATEMENTS OF CAPITAL STOCK AND LONG-TERM DEBT

(In thousands)

	Dec	December 31, 2014			
Common Stock, No Par Value					
Shares Authorized -	40,000		140.660	6	146 105
Shares Outstanding -	2014 - 16,124	\$	148,668	\$	146,185
	2013 - 15,963				
Retained Earnings			48,623		42,560
TOTAL COMMON	EQUITY	\$	197,291	\$	188,745
Cumulative Preferred Stock, 1	No Par Value				
Shares Authorized -	126				
Shares Outstanding -	24 - 2014; 28 - 2013				
Convertible:					
	0 Series - 2014-10; 2013-14		1,007		1,457
Shares Outstanding, \$8.0			349		349
Nonredeemable:					
Shares Outstanding, \$7.0	0 Series - 1		80		80
Shares Outstanding, \$4.7			1,000		1,000
TOTAL PREFERRI	ED STOCK	\$	2,436	\$	2,886
Long-term Debt:					
8.05%, Amortizing Secured	Note, due December 20, 2021	\$	1,825	\$	2,005
6.25%, Amortizing Secured	Note, due May 19, 2028		5,635		6,055
6.44%, Amortizing Secured	Note, due August 25, 2030		4,387		4,667
6.46%, Amortizing Secured	Note, due September 19, 2031		4,667		4,947
4.22%, State Revolving Tru	st Note, due December 31, 2022		421		465
3.60%, State Revolving Tru	st Note, due May 1, 2025		2,463		2,654
3.30% State Revolving Trus	t Note, due March 1, 2026		506		541
3.49%, State Revolving Tru	st Note, due January 25, 2027		536		569
4.03%, State Revolving Tru	st Note, due December 1, 2026		697		742
4.00% to 5.00%, State Revo	lving Trust Bond, due August 1, 2021		299		343
0.00%, State Revolving Fur	d Bond, due August 1, 2021		241		281
3.64%, State Revolving Tru	st Note, due July 1, 2028		313		330
3.64%, State Revolving Tru	st Note, due January 1, 2028		104		110
3.45%, State Revolving Tru			1,115		467
6.59%, Amortizing Secured	-		4,999		5,348
7.05%, Amortizing Secured			3,771		4,021
5.69%, Amortizing Secured			7,735		8,248
-	ecured Note, due April 20, 2040		8,000		-
3.75%, State Revolving Tru			2,411		2,515
-	st Note, due November 30, 2030		1,276		1,333
First Mortgage Bonds:	. 1 1 2010		24.5		2.00
0.00%, Series X, due Se			215		268
	Y, due September 1, 2018		245		300
0.00%, Series Z, due Se			559		671
	AA, due September 1, 2019		700 845		830
0.00%, Series BB, due S	CC, due September 1, 2021				965
0.00%, Series EE, due A	*		1,025 3,550		1,145 3,968
3.00% to 5.50%, Series	_		4,900		5,335
0.00%, Series GG, due A			1,083		1,171
4.00% to 5.00%, Series	•		1,390		1,475
0.00%, Series II, due Au	_		881		971
3.40% to 5.00%, Series	~ ·		1,090		1,165
0.00%, Series KK, due A			1,255		1,346
5.00% to 5.50%, Series	•		1,435		1,505
0.00%, Series MM, due			1,537		1,637
	s NN, due August 1, 2030		1,755		1,835
0.00%, Series OO, due A			2,559		2,709
2.00% to 5.00%, Series	•		850		885
5.00%, Series QQ, due Q			9,915		9,915
3.80%, Series RR, due (22,500		22,500
4.25%, Series SS, due C			23,000		23,000
0.00%, Series TT, due A			2,709		2,860
3.00% to 3.25%, Series	-		975		1,015
0.00%, Series VV, due A			2,720		-
	WW, due August 1, 2033		935		
SUBTOTAL LONG	-		140,029		133,112
	Add: Premium on Issuance of Long-term Debt		1,920		2,072
	Less: Current Portion of Long-term Debt		(5,910)		(5,386)
	TOTAL LONG-TERM DEBT	\$	136,039	\$	129,798

MIDDLESEX WATER COMPANY CONSOLIDATED STATEMENTS OF COMMON STOCKHOLDERS' EQUITY

(In thousands)

	Common Stock Shares	Common Stock Amount	Retained Earnings	Total
Balance at January 1, 2012	15,682	\$ 141,432	\$ 35,549	\$ 176,981
Net Income			14,396	14,396
Dividend Reinvestment & Common Stock Purchase Plan	86	1,587		1,587
Restricted Stock Award, Net - Employees	21	448		448
Stock Award - Board Of Directors	6	105		105
Cash Dividends on Common Stock			(11,679)	(11,679)
Cash Dividends on Preferred Stock			(206)	(206)
Balance at December 31, 2012	15,795	\$ 143,572	\$ 38,060	\$ 181,632
Net Income			16,633	16,633
Dividend Reinvestment & Common Stock Purchase Plan	82	1,653	ŕ	1,653
Restricted Stock Award, Net - Employees	26	388		388
Stock Award - Board Of Directors	5	105		105
Conversion of \$8.00 Convertible Preferred Stock	55	467		467
Cash Dividends on Common Stock			(11,943)	(11,943)
Cash Dividends on Preferred Stock			(190)	(190)
Balance at December 31, 2013	15,963	\$ 146,185	\$ 42,560	\$ 188,745
Net Income			18,445	18,445
Dividend Reinvestment & Common Stock Purchase Plan	71	1,493	,	1,493
Restricted Stock Award, Net - Employees	33	434		434
Stock Award - Board Of Directors	5	105		105
Conversion of \$7.00 Convertible Preferred Stock	52	451		451
Cash Dividends on Common Stock			(12,231)	(12,231)
Cash Dividends on Preferred Stock			(151)	(151)
Balance at December 31, 2014	16,124	\$ 148,668	\$ 48,623	\$ 197,291

MIDDLESEX WATER COMPANY NOTES TO CONSOLIDATED FINANCIAL STATEMENTS

Note 1 - Organization, Summary of Significant Accounting Policies and Recent Developments

(a) Organization - Middlesex Water Company (Middlesex) is the parent company and sole shareholder of Tidewater Utilities, Inc. (Tidewater), Tidewater Environmental Services, Inc. (TESI), Pinelands Water Company (Pinelands Water) and Pinelands Wastewater Company (Pinelands Wastewater) (collectively, Pinelands), Utility Service Affiliates, Inc. (USA), Utility Service Affiliates (Perth Amboy) Inc. (USA-PA) and Twin Lakes Utilities, Inc. (Twin Lakes). Southern Shores Water Company, LLC (Southern Shores) and White Marsh Environmental Systems, Inc. (White Marsh) are wholly-owned subsidiaries of Tidewater.

Middlesex Water Company has operated as a water utility in New Jersey since 1897, in Delaware, through our wholly-owned subsidiary, Tidewater, since 1992 and in Pennsylvania, through our wholly-owned subsidiary, Twin Lakes, since 2009. We are in the business of collecting, treating, distributing and selling water for domestic, commercial, municipal, industrial and fire protection purposes. We also operate New Jersey municipal water, wastewater and storm water systems under contract and provide unregulated water and wastewater services in New Jersey and Delaware through our subsidiaries. We also have an investment in a joint venture, Ridgewood Green RME, LLC, that owns and operates facilities which optimize the production of electricity at the Village of Ridgewood, New Jersey wastewater treatment plant and other municipal facilities. Our rates charged to customers for water and wastewater services, the quality of services we provide and certain other matters are regulated in New Jersey, Delaware and Pennsylvania by the New Jersey Board of Public Utilities (NJBPU), Delaware Public Service Commission (DEPSC) and Pennsylvania Public Utilities Commission (PAPUC), respectively. Our USA, USA-PA and White Marsh subsidiaries are not regulated utilities.

Certain reclassifications have been made to the prior year financial statements to conform with current period presentation. The reclassifications are immaterial to the overall presentation of our consolidated financial statements.

- **(b) Principles of Consolidation** The financial statements for Middlesex and its wholly-owned subsidiaries (the Company) are reported on a consolidated basis. All significant intercompany accounts and transactions have been eliminated. Other financial investments in which the Company holds a 50% or less voting interest and cannot exercise control over the operation and policies of the investments are accounted for under the equity method of accounting. Under the equity method of accounting, the Company records its investment interests in Non Utility Assets and its percentage share of the earnings or losses of the investees in Other Income (Expense).
- **(c) System of Accounts** Middlesex, Pinelands Water and Pinelands Wastewater maintain their accounts in accordance with the Uniform System of Accounts prescribed by the NJBPU. Tidewater, TESI and Southern Shores maintain their accounts in accordance with DEPSC requirements. Twin Lakes maintains its accounts in accordance with PAPUC requirements.
- **(d) Regulatory Accounting** We maintain our books and records in accordance with accounting principles generally accepted in the United States of America. Middlesex and certain of its subsidiaries, which account for 88% of Operating Revenues and 99% of Total Assets, are subject to regulation in the state in which they operate. Those companies are required to maintain their accounts in accordance with regulatory authorities' rules and guidelines, which may differ from other authoritative accounting pronouncements. In those instances, the Company follows the guidance provided in Accounting Standards Codification (ASC) 980, *Regulated Operations*.

In accordance with ASC 980, *Regulated Operations*, costs and obligations are deferred if it is probable that these items will be recognized for rate-making purposes in future rates. Accordingly, we have recorded costs and obligations, which will be amortized over various future periods. Any change in the assessment of the probability of rate-making treatment will require us to change the accounting treatment of the deferred item. We have no

reason to believe any of the deferred items that are recorded will be treated differently by the regulators in the future. For additional information, see Note 2 – Rate and Regulatory Matters.

(e) Retirement Benefit Plans - We maintain a noncontributory defined benefit pension plan (Pension Plan) which covers substantially all active employees who were hired prior to April 1, 2007. In addition, the Company maintains an unfunded supplemental plan for its executive officers. The Company has a retirement benefit plan other than pensions (Other Benefits Plan) for substantially all of its retired employees. Employees hired after March 31, 2007 are not eligible to participate in this plan. Coverage includes healthcare and life insurance.

The Company's costs for providing retirement benefits are dependent upon numerous factors, including actual plan experience and assumptions of future experience. Retirement benefit plan obligations and expense are determined based on investment performance, discount rates and various other demographic factors related to the population participating in the Company's retirement benefit plans, all of which can change significantly in future years. For more information on the Company's Retirement Benefit Plans, see Note 7 – Employee Benefit Plans.

- **(f) Utility Plant** Utility Plant is stated at original cost as defined for regulatory purposes. Property accounts are charged with the cost of betterments and major replacements of property. Cost includes direct material, labor and indirect charges for pension benefits and payroll taxes. The cost of labor, materials, supervision and other expenses incurred in making repairs and minor replacements and in maintaining the properties is charged to the appropriate expense accounts. At December 31, 2014, there was no event or change in circumstance that would indicate that the carrying amount of any long-lived asset was not recoverable.
- **(g) Depreciation** Depreciation is computed by each regulated member of the Company utilizing a rate approved by the applicable regulatory authority. The Accumulated Provision for Depreciation is charged with the cost of property retired, less salvage. The following table sets forth the range of depreciation rates for the major utility plant categories used to calculate depreciation for the years ended December 31, 2014, 2013 and 2012. These rates have been approved by the NJBPU, DEPSC or PAPUC:

Source of Supply	1.15% - 3.44%	Transmission and Distribution (T&D):
Pumping	2.87% - 5.39%	T&D – Mains 1.10% - 3.13%
Water Treatment	1.65% - 7.09%	T&D – Services 2.12% - 3.16%
General Plant	2.08% - 17.84%	T&D - Other 1.61% - 4.63%

Non-regulated fixed assets consist primarily of office buildings, furniture and fixtures, and transportation equipment. These assets are recorded at original cost and depreciation is calculated based on the estimated useful lives, ranging from 3 to 40 years.

- (h) Preliminary Survey and Investigation (PS&I) Costs In the design of water and wastewater systems that the Company ultimately intends to construct, own and operate certain expenditures are incurred to advance those project activities. These PS&I costs are recorded as deferred charges on the balance sheet because these costs are expected to be recovered through future rates charged to customers as the underlying projects are placed into service as utility plant. If it is subsequently determined that costs for a project recorded as PS&I are not recoverable through rates charged to our customers, the applicable PS&I costs are recorded as Other Expense on the income statement at that time.
- (i) Customers' Advances for Construction (CAC) Utility plant and/or cash advances are provided to the Company by customers, real estate developers and builders in order to extend utility service to their properties. These transactions are recorded as CAC. Contractual Refunds of CACs in the form of cash are made by the Company and are based on either additional operating revenues generated from new customers or as new customers are connected to the respective system. After all refunds are made and/or contract terms have expired, any remaining balance is transferred to Contributions in Aid of Construction.

Contributions in Aid of Construction (CIAC) – CIAC include direct non-refundable contributions of utility plant and/or cash and the portion of CAC that becomes non-refundable.

CAC and CIAC are not depreciated in accordance with regulatory requirements. In addition, these amounts reduce the investment base for purposes of setting rates.

(j) Allowance for Funds Used During Construction (AFUDC) - Middlesex and its regulated subsidiaries capitalize AFUDC, which represents the cost of financing projects during construction. AFUDC is added to the construction costs of individual projects exceeding specific cost and construction period thresholds established for each company and then depreciated along with the rest of the utility plant's costs over its estimated useful life. AFUDC is calculated using each company's weighted cost of debt and equity as approved in their most recent respective regulatory rate order. The AFUDC rates for the years ended December 31, 2014, 2013 and 2012 for Middlesex and Tidewater are as follows:

	<u>2014</u>	<u>2013</u>	<u>2012</u>
Middlesex	7.03%	7.34%	7.34%
Tidewater	7.91%	7.91%	7.91%

- **(k)** Accounts Receivable We record bad debt expense based on historical write-offs combined with an evaluation of current conditions. The allowance for doubtful accounts was \$0.7 million and \$0.6 million as of December 31, 2014 and 2013, respectively. For each of the years ended December 31, 2014, 2013, and 2012, bad debt expense was \$0.7 million. For the years ended December 31, 2014, 2013, and 2012, write-offs were \$0.6 million, \$0.9 million and \$0.6 million, respectively. Receivables not expected to be received in 2015 are included as non-current assets in Operations Contracts, Developer and Other Receivables.
- (I) Revenues Retail customer invoices for regulated utility service are typically comprised of two components; a fixed service charge and a volumetric or consumption charge. Revenues from retail customers, except Tidewater fixed service charges, include amounts billed in arrears on a cycle basis and unbilled amounts estimated from the last meter reading date to the end of the accounting period. The estimated unbilled amounts are determined by utilizing factors which include historical volumetric or consumption usage and current climate and economic conditions. Actual billings may differ from our estimates. Tidewater customers are billed in advance for their fixed service charge and these revenues are recognized as the service is provided to the customer.

Southern Shores is an unmetered system. Customers are billed a fixed service charge in advance at the beginning of each month and revenues are recognized as earned.

Customers in portions of the TESI system are billed a fixed service charge in arrears.

Revenues from the City of Perth Amboy management contract are comprised of fixed and variable fees. Fixed fees, which have been set for the life of the contract, are billed monthly and recorded as earned. Variable fees, which are not significant, are recorded upon approval of the amount by the City of Perth Amboy.

Revenues from USA's operations and maintenance contract for the Borough of Avalon, New Jersey (Avalon) water utility, sewer utility and storm water system are fixed for the life of the contract, are billed monthly and recorded as earned. USA also provides services to Avalon in addition to the base services provided under the operation and maintenance contract. These additional services are recorded as earned and billed upon approval of Avalon.

- (m) Deferred Charges and Other Assets Unamortized Debt Expense is amortized over the lives of the related issues. Restricted Cash represents proceeds from loans entered into through state financing programs and is held in trusts. The proceeds are restricted for specific capital expenditures and debt service requirements.
- (n) Income Taxes Middlesex files a consolidated federal income tax return for the Company and income taxes are allocated based on the separate return method. Investment tax credits have been deferred and are amortized

over the estimated useful life of the related property. For more information on income taxes, see Note 3 – Income Taxes.

- (o) Statements of Cash Flows For purposes of reporting cash flows, the Company considers all highly liquid investments with original maturity dates of three months or less to be cash equivalents. Cash and cash equivalents represent bank balances and money market funds with investments maturing in less than 90 days.
- **(p)** Use of Estimates Conformity with accounting principles generally accepted in the United States of America requires management to make estimates and assumptions that affect the reported amounts in the financial statements. Actual results could differ from those estimates.

(q) Recent Accounting Pronouncements

Revenue Recognition - In May 2014, the Financial Accounting Standards Board issued an update to authoritative guidance related to revenue from contracts with customers. The update replaces most of the existing guidance with a single set of principles for recognizing revenue from contracts with customers. The guidance will be effective for the Company beginning January 1, 2017. Early adoption is not permitted. The new guidance must be applied retrospectively to each prior period presented or retrospectively via a cumulative effect upon the date of initial application. We are currently evaluating the impact that the adoption will have on our consolidated financial statements and related disclosures.

There are no other new adopted or proposed accounting guidance that the Company is aware of that could have a material impact on the Company's financial statements.

(r) Recent Developments

Middlesex and Tidewater Implement Base Water Rate Increases – In the second quarter of 2014, Middlesex and Tidewater implemented base water rate increases of \$4.2 million and \$0.8 million, respectively. These increases were necessitated by capital investments made, increased operations and maintenance costs and Middlesex industrial and wholesale customer losses, for which we were given appropriate recognition in the base water rate increases. See Note 2 – *Rate and Regulatory Matters* below for further discussion of these base water rate increases.

Dover Air Force Base – In April 2014, the DEPSC approved Tidewater's 50-year agreement with the United States Department of Defense for the privatization of the water system of Dover Air Force Base (DAFB) in Dover, Delaware. On October 1, 2014, Tidewater assumed ownership of the DAFB water utility assets and began providing regulated water service to DAFB under Tidewater's DEPSC approved tariff rates.

Note 2 - Rate and Regulatory Matters

Rate Matters

Middlesex – In June 2014, Middlesex's petition to the NJBPU seeking permission to increase base water rates was partially approved, granting an increase in annual operating revenues of \$4.2 million. The originally-filed base water rate increase request of \$10.6 million, filed in November 2013 (subsequently revised to \$8.1 million, primarily resulting from lower employee benefit plan costs), was necessitated by capital investments Middlesex had made, or committed to make, increased operations and maintenance costs and reduced revenues resulting from the expiration of a wholesale water sales contract with the Borough of Sayreville, New Jersey in August 2013. In addition, Middlesex's largest retail water customer, Hess Corporation, ceased its oil refining operations at its Port Reading, New Jersey facility in February 2013. The new base water rates are designed to recover the increased costs and lost revenues, as well as a return on invested capital in rate base of \$208.6 million, based on a return on equity of 9.75%. The rate increase became effective on July 20, 2014.

In May 2014, Middlesex filed a petition with the NJBPU seeking approval of foundational information (Foundational Filing) that would allow for the implementation of a Distribution System Improvement Charge (DSIC). A DSIC is a rate-mechanism that allows water utilities to recover investments in, and generate a return

on, capital improvements to their water distribution system made between base rate proceedings. In August 2014, the Foundational Filing was approved by the NJBPU, which allows Middlesex to implement a DSIC rate to recover costs for qualifying projects that are placed in service in the six-month post-approval period. The DSIC rate is allowed to increase in three subsequent six month periods for any additional qualifying projects placed in service during those time periods. The maximum annual revenue allowed to be recovered under the approved Foundational Filing is \$3.6 million. The DSIC rate for the first six-month period costs is expected to become effective in May 2015 and generate \$0.3 million of annual revenues.

In July 2012, the NJBPU approved an \$8.1 million increase in Middlesex's annual base water rates. A base rate increase request of \$11.3 million was filed in January 2012 seeking recovery of increased costs of operations, chemicals, fuel, electricity, taxes, labor and benefits, and decreases in industrial and commercial customer demand patterns, as well as capital investment in utility plant.

Tidewater - The DEPSC approved a \$0.8 million increase in Tidewater's annual base water rates, effective August 19, 2014. The originally-filed base water rate increase request of \$3.9 million, filed in November 2013 (subsequently revised to \$2.5 million, primarily resulting from lower employee benefit plan costs), was necessitated by capital investments Tidewater had made, or committed to make, as well as increased operations and maintenance costs. In connection with the rate increase application, Tidewater implemented a DEPSC approved 6.5% interim rate increase, subject to refund, on February 6, 2014. Since the final required and approved rate increase was less than the interim rate increase, Tidewater refunded \$0.4 million of previously deferred revenues to customers in the form of a one-time credit to each customer account.

Effective January 1, 2015, Tidewater implemented a DEPSC-approved DSIC rate increase which is expected to generate revenues of less than \$0.1 million annually.

In June 2012, the DEPSC approved a \$3.9 million increase in Tidewater's annual base water rates. A base rate increase request of \$6.9 million was filed in September 2011 seeking recovery of increased costs for operations, maintenance and taxes, as well as capital investment.

TESI - On October 1, 2013, TESI closed on its DEPSC-approved purchase of the wastewater utility assets of the Plantations development (the Plantations) for \$0.4 million and began providing wastewater services to the 600 residential customers in the Plantations in Delaware. Upon commencing service to the Plantations, annual revenues were approximately \$0.2 million. In October 2014, TESI implemented a 33.5% Plantations base wastewater rate increase (approximately \$0.1 million annually).

In June 2012, the DEPSC approved a \$0.6 million increase in TESI's annual base wastewater rates, a portion of which is to be phased in through 2015. A base rate increase request of \$0.8 million was filed in July 2011 seeking recovery of increased operation and maintenance costs, as well as capital investment.

Pinelands - In March 2013, the NJBPU approved a combined \$0.2 million increase in Pinelands Water and Pinelands Wastewater's annual base water and wastewater revenues. In its initial request, filed in August 2012, Pinelands had sought an increase of \$0.3 million on a combined basis. The rate increase for water service, which is approximately 50% of the approved increase, was phased-in over one year.

Southern Shores - Under the terms of a multi-year DEPSC-approved agreement expiring in 2020, customer rates will increase on January 1st of each year to generate additional annual revenue of \$0.1 million with each increase.

Twin Lakes - The PAPUC approved a \$0.1 million, three-year phased-in base water rate increase effective March 3, 2012. This increase was designed to recover capital investment in the upgrade and renovation of the Twin Lakes System, as well as increased operating costs.

Regulatory Matters

We have recorded certain costs as regulatory assets because we expect full recovery of, or are currently recovering, these costs in the rates we charge customers. These deferred costs have been excluded from rate base and, therefore, we are not earning a return on the unamortized balances. These items are detailed as follows:

	(Thousands o	f Dollars)	
	Decemb	Remaining	
Regulatory Assets	<u>2014</u>	<u>2013</u>	Recovery Periods
Retirement Benefits	\$47,868	\$20,826	Various
Income Taxes	17,195	12,207	Various
Rate Cases, Tank Painting, and Other	1,153	1,353	2-9 years
Total	\$66,216	\$34,386	

Retirement benefits include pension and other retirement benefits that have been recorded on the Consolidated Balance Sheet in accordance with the guidance provided in ASC 715, Compensation – Retirement Benefits. These amounts represent obligations in excess of current funding, which the Company believes will be fully recovered in rates set by the regulatory authorities.

The recovery period for income taxes is dependent upon when the temporary differences between the tax and book treatment of various items reverse.

The Company uses composite depreciation rates for its regulated utility assets, which is currently an acceptable method under generally accepted accounting principles and is widely used in the utility industry. Historically, under the composite depreciation method, the anticipated costs of removing assets upon retirement are provided for over the life of those assets as a component of depreciation expense. The Company recovers certain asset retirement costs through rates charged to customers as an approved component of depreciation expense. As of December 31, 2014 and 2013, the Company has approximately \$10.3 million and \$9.6 million, respectively, of expected costs of removal recovered currently in rates in excess of actual costs incurred as regulatory liabilities.

The Company is recovering in current rates acquisition premiums totaling \$0.6 million over the remaining lives of the underlying Utility Plant. These deferred costs have been included in rate base as utility plant and a return is being earned on the unamortized balances during the recovery periods.

Note 3 – Income Taxes

Income tax expense differs from the amount computed by applying the statutory rate on book income subject to tax for the following reasons:

	(Thousands of Dollars) Years Ended December 31,				
	2014	2013	2012		
Income Tax at Statutory Rate	\$9,786	\$8,638	\$7,420		
Tax Effect of:					
Utility Plant Related	(572)	(527)	(442)		
State Income Taxes – Net	711	546	420		
Employee Benefits	(6)	(46)	(23)		
Other	18	10	8		
Total Income Tax Expense	\$9,937	\$8,621	\$7,383		

Income tax expense is comprised of the following:

	(Thousands of Dollars)					
	Years Ended December 31,					
	2014	2013	2012			
Current:						
Federal	\$5,920	\$5,018	\$2,994			
State	887	688	430			
Deferred:						
Federal	3,018	2,855	3,832			
State	191	139	206			
Investment Tax Credits	(79)	(79)	(79)			
Total Income Tax Expense	\$9,937	\$8,621	\$7,383			

The statutory review periods for income tax returns for the years prior to 2011 have been closed. In the event that there is interest and penalties associated with income tax adjustments in future examinations, these amounts will be reported under interest expense and other expense, respectively. There are no unrecognized tax benefits resulting from prior period tax positions. The Company is not aware of any uncertain tax positions that could result in a future tax liability.

Deferred income taxes reflect the net tax effect of temporary differences between the carrying amounts of assets and liabilities for financial purposes and the amounts used for income tax purposes. The components of the net deferred tax liability are as follows:

	December 31,		
	2014	2013	
Utility Plant Related	\$43,996	\$41,912	
Customer Advances	(3,570)	(3,598)	
Employee Benefits	7,223	1,121	
Investment Tax Credits (ITC)	910	989	
Other	(343)	(325)	
Total Deferred Tax Liability and ITC	\$48,216	\$40,099	

The Internal Revenue Service (IRS) has issued final regulations pertaining to the deductibility of costs that qualify as repairs on tangible property. The regulations, which are required to be adopted for the tax year beginning January 1, 2014, redefine the characteristics previously used by the Company to determine tax deductibility of expenditures associated with tangible property. Under the regulations, the IRS has provided guidelines for certain industries, but not for regulated public water utilities. Consequently, the Company has undertaken a comprehensive study to support the integration of the new regulations into its tax policies prospectively, and to determine the level of deductibility for income tax purposes, if any, for expenditures incurred on projects completed in prior years where such expenditures were capitalized, but may now be considered currently deductible as repairs under the new regulations. Initial information obtained from the study, while preliminary and therefore inconclusive at this time, indicates there may be up to \$6.8 million of refundable taxes previously paid to the IRS. Absent specific IRS guidelines, the Company is in the process of reviewing and assessing the results of the preliminary study. However, it is probable that any net tax benefits that may result from adopting, partially or in full, the findings from the study and results in a change in the accounting method for these type of expenditures will be considered in determining the revenue requirement used to set base rates for the Company in a future regulatory proceeding, after formal adoption by the Company of the tangible property

regulations. The Company will adopt the regulations by filing a change in accounting method request with its 2014 Federal income tax return due no later than September 15, 2015. Consequently, due to the uncertainty regarding the amount of any net tax benefit, as well as the regulatory treatment probability described above, adoption of the new regulations will not have a significant impact on the Company's financial statements or effective tax rate.

Note 4 - Commitments and Contingent Liabilities

Water Supply - Middlesex has an agreement with the New Jersey Water Supply Authority (NJWSA) for the purchase of untreated water through November 30, 2023, which provides for an average purchase of 27.0 million gallons a day (mgd). Pricing is set annually by the NJWSA through a public rate making process. The agreement has provisions for additional pricing in the event Middlesex overdrafts or exceeds certain monthly and annual thresholds.

Middlesex also has an agreement with a non-affiliated regulated water utility for the purchase of treated water. This agreement, which expires February 27, 2016, provides for the minimum purchase of 3.0 mgd of treated water with provisions for additional purchases.

Tidewater contracts with the City of Dover, Delaware to purchase treated water 15.0 million gallons annually.

Purchased water costs are shown below:

		(Millions of Doll	ars)
	Y	ears Ended Decen	ıber 31,
Purchased Water	<u>2014</u>	<u>2013</u>	<u>2012</u>
Untreated	\$2.4	\$2.4	\$2.4
Treated	_3.1	3.2	3.1
Total Costs	<u>\$5.5</u>	<u>\$5.6</u>	\$5.5

Contract Operations - USA-PA operates the City of Perth Amboy, New Jersey's (Perth Amboy) water and wastewater systems under a 20-year agreement, which expires in 2018. In connection with the agreement with Perth Amboy, USA-PA entered into a 20-year subcontract with a wastewater operating company for the operation and maintenance of the Perth Amboy wastewater collection system. The subcontract provides for the sharing of certain fixed and variable fees and operating expenses.

Guarantees - In September 2013, Middlesex entered into an agreement with the County of Monmouth, New Jersey (Monmouth County) to serve as guarantor of the performance of Applied Water Management, Inc. (AWM) to design, construct and operate a leachate pretreatment facility at the Monmouth County Reclamation Center in Tinton Falls, New Jersey. Middlesex expects to act as guarantor of AWM's performance through at least August 2018 and is contractually obligated to act as guarantor of AWM's performance through 2028 unless another guarantor, acceptable to Monmouth County, is identified. Construction of the facility is being financed by Monmouth County and began in September 2014. In addition, Middlesex entered into agreements with AWM and Natural Systems Utilities, Inc. (NSU), the parent company of AWM, whereby, Middlesex earns a fee for providing the guaranty of AWM's performance to Monmouth County, Middlesex provides operational support to the project, and AWM and NSU, serving as guarantor to Middlesex with respect to the performance of AWM, indemnify Middlesex against any claims that may arise under the Middlesex guaranty to Monmouth County.

Middlesex believes it is unlikely any payments would need to be made under Middlesex's guaranty of AWM's performance to Monmouth County. If asked to perform under the guaranty to Monmouth County, and, if AWM and NSU, as guarantor to Middlesex, do not fulfill their obligations to indemnify Middlesex against any claims that may arise under the Middlesex guaranty to Monmouth County, Middlesex would be required to fulfill the construction and operational commitments of AWM. As of December 31, 2014 and December 31, 2013, the liability recognized in Other Non-Current Liabilities on the balance sheet for the guaranty is approximately \$0.3 million and \$0.4 million, respectively.

Construction – The Company may spend up to \$28.6 million in 2015, \$33.9 million in 2016 and \$33.1 million in 2017 on its construction program. The actual amount and timing of capital expenditures is dependent on customer growth, residential new home construction and sales and project scheduling. There is no assurance that projected customer growth and residential new home construction and sales will occur.

Litigation – The Company is a defendant in lawsuits in the normal course of business. We believe the resolution of pending claims and legal proceedings will not have a material adverse effect on the Company's consolidated financial statements.

Change in Control Agreements – The Company has Change in Control Agreements with certain of its officers that provide compensation and benefits in the event of termination of employment in connection with a change in control of the Company.

Note 5 – Short-term Borrowings

Information regarding the Company's short-term borrowings for the years ended December 31, 2014 and 2013 is summarized below:

	(Millions o	f Dollars)
	2014	2013
Established Lines at Year-End	\$60.0	\$60.0
Maximum Amount Outstanding	33.5	30.5
Average Outstanding	27.4	27.7
Notes Payable at Year-End	19.0	28.5
Weighted Average Interest Rate	1.41%	1.41%
Weighted Average Interest Rate at		
Year-End	1.17%	1.47%

The maturity dates for the Notes Payable as of December 31, 2014 are all in January 2015 and are extendable at the discretion of the Company.

Interest rates for short-term borrowings are below the prime rate with no requirement for compensating balances.

Note 6 - Capitalization

All the transactions discussed below related to the issuance of securities were approved by either the NJBPU or DEPSC, except where otherwise noted.

Common Stock

The number of shares authorized under the Dividend Reinvestment and Common Stock Purchase Plan (DRP) is 2.3 million shares. In February 2015, the Company filed a petition with the NJBPU seeking approval to increase the number of shares authorized under the DRP from 2.3 million shares to 3.0 million shares. The cumulative number of shares issued under the DRP at December 31, 2014 is 2.2 million. For the years ended December 31, 2014, 2013 and 2012, the Company raised approximately \$1.5 million, \$1.7 million and \$1.6 million, respectively, through the issuance of shares under the DRP.

The Company issues shares under a restricted stock plan for certain management employees, which is described in Note 7 – Employee Benefit Plans.

The Company maintains a stock plan for its outside directors (the Outside Director Stock Compensation Plan). For the years ended December 31, 2014, 2013 and 2012, 5,082, 5,432 shares and 5,768 shares, respectively, of common stock were granted and issued to the Company's outside directors under the Outside Director Stock Compensation Plan and 76,915 shares remain available for future awards. The maximum number of shares authorized for grant under the Outside Director Stock Compensation Plan is 100,000.

In the event dividends on the preferred stock are in arrears, no dividends may be declared or paid on the common stock of the Company. At December 31, 2014, no preferred stock dividends were in arrears.

Preferred Stock

If four or more quarterly dividends are in arrears, the preferred shareholders, as a class, are entitled to elect two members to the Board of Directors in addition to Directors elected by holders of the common stock.

At December 31, 2014 and 2013, there were 0.1 million shares of preferred stock authorized and less than 0.1 million shares of preferred stock outstanding. There were no preferred stock dividends in arrears.

The Company may not pay any dividends on its common stock unless full cumulative dividends to the preceding dividend date for all outstanding shares of preferred stock have been paid or set aside for payment. All such preferred dividends have been paid. In addition, if Middlesex were to liquidate, holders of preferred stock would be paid back the stated value of their preferred shares before any distributions could be made to common stockholders.

The conversion feature of the no par \$7.00 Series Cumulative and Convertible Preferred Stock allows the security holders to exchange one convertible preferred share for twelve shares of the Company's common stock. In addition, the Company may redeem up to 10% of the outstanding convertible stock in any calendar year at a price equal to the fair value of twelve shares of the Company's common stock for each share of convertible stock redeemed. In 2014, 4,293 shares (approximately \$0.5 million) of the Company's no par \$7.00 Series Cumulative and Convertible Preferred Stock were converted into 51,516 shares of common stock.

The conversion feature of the no par \$8.00 Series Cumulative and Convertible Preferred Stock allows the security holders to exchange one convertible preferred share for 13.714 shares of the Company's common stock. The preferred shares are convertible into common stock at the election of the security holder or Middlesex. In 2013, 4,000 shares (approximately \$0.5 million) of the Company's no par \$8.00 Series Cumulative and Convertible Preferred Stock were converted into 54,856 shares of common stock.

Long-term Debt

In October 2014, Tidewater completed a \$15.0 million debt transaction. In December 2014 and February 2015, Tidewater borrowed \$8.0 million and \$3.0 million, respectively, under the loan agreement, which allows Tidewater to borrow, in increments at its discretion, until April 30, 2015. The interest rate on the \$11.0 million is 4.46%. The proceeds were used to pay down short-term debt and for other general corporate purposes. The interest rate on any borrowings from the remaining \$4.0 million proceeds will be set at the time of the borrowing. Those funds are expected to be used to fund a portion of Tidewater's ongoing capital program. The final maturity date of all borrowings under this loan agreement is April 1, 2040.

In May 2014, Middlesex borrowed approximately \$3.8 million through the New Jersey Environmental Infrastructure Trust (NJEIT) under the New Jersey State Revolving Fund (SRF) loan program and issued first mortgage bonds designated as Series VV (approximately \$2.8 million) and Series WW (approximately \$0.9 million). The interest rate on the Series VV bond is zero and the interest rate on the Series WW bond ranges from 3.0% to 5.0% depending on the serial maturity date. The final maturity date for both bonds is August 1, 2033. Proceeds were recorded as Restricted Cash and can only be used for the Middlesex 2014 RENEW project, which is part of a program to clean and cement all unlined mains in the Middlesex system. As of December 31, 2014, there remains \$1.4 million of proceeds available to Middlesex.

In 2014, Tidewater borrowed \$0.6 million, which represented the balance of a \$1.1 million project specific loan with the Delaware SRF at an interest rate of 3.45% and final maturity of August 1, 2031.

In May 2013, Middlesex borrowed \$3.9 million through the NJEIT under the New Jersey SRF loan program and issued First Mortgage Bonds (Bonds) designated as Series TT (\$2.9 million) and Series UU (\$1.0 million). The interest rate on the Series TT Bonds is zero and the interest rate on the Series UU Bonds ranges from 3.0% to

3.25% depending on the serial maturity date. The final maturity date for both bonds is August 1, 2032. Proceeds were used for the Middlesex 2013 RENEW Program.

Bond Series QQ through SS are term bonds with single maturity dates subsequent to 2019. Principal repayments for all series of the Company's long-term debt except for Bond Series X and Y extend beyond 2019. The aggregate annual principal repayment obligations for all long-term debt over the next five years are shown below:

	(Millions of Dollars)
Year	Annual Maturities
2015	\$ 5.9
2016	\$ 6.1
2017	\$ 6.2
2018	\$ 6.3
2019	\$ 6.3

The weighted average interest rate on all long-term debt at both December 31, 2014 and 2013 was 3.99% and 4.23%, respectively. Except for the Amortizing Secured Notes, all of the Company's outstanding long-term debt has been issued through the NJEDA (\$55.4 million), the NJEIT program (\$33.8 million) and the Delaware SRF program (\$9.8 million).

Restricted cash proceeds are from various New Jersey SRF loans and are held in trusts until authorized for distribution. Series VV and WW proceeds can only be used for the 2014 RENEW Program. All other restricted cash proceeds are for debt service requirements on the New Jersey SRF loans.

In 2013 and 2012, the NJEIT de-obligated principal payments of \$0.1 million and \$0.3 million, respectively, on several series of SRF long-term debt. There were no de-obligated principal payments in 2014.

Substantially all of the Utility Plant of the Company is subject to the lien of its mortgage, which includes debt service and capital ratio covenants. The Company is in compliance with all of its mortgage covenants and restrictions.

Earnings Per Share

The following table presents the calculation of basic and diluted earnings per share (EPS) for the three years ended December 31, 2014. Basic EPS is computed on the basis of the weighted average number of shares outstanding. Diluted EPS assumes the conversion of both the Convertible Preferred Stock \$7.00 Series and \$8.00 Series.

(In Thousands Event Day Chans Amounts)

	(In Thousands, Except Per Share Amounts)									
	201	4	201	13	2012					
Basic:	Income Shares		Income	Shares	Income	Shares				
Net Income	\$18,445	16,052	\$16,633	15,868	\$14,396	15,733				
Preferred Dividend	(151) (190)		(151) (190)		(151) (190)		(190)		(206)	
Earnings Applicable to Common Stock	\$18,294	16,052	\$16,443	15,868	\$14,190	15,733				
Basic EPS	\$1.14		\$1.04		\$0.90					
Diluted:										
Earnings Applicable to Common Stock	\$18,294	16,052	\$16,443	15,868	\$14,190	15,733				
\$7.00 Series Dividend	74	133	97	166	97	166				
\$8.00 Series Dividend	24	41	40	76	56	96				
Adjusted Earnings Applicable to Common										
Stock	\$18,392	16,226	\$16,580	16,110	\$14,343	15,995				
Diluted EPS	\$1.13		\$1.03		\$0.90					

Fair Value of Financial Instruments

The following methods and assumptions were used by the Company in estimating its fair value disclosure for financial instruments for which it is practicable to estimate that value. The carrying amounts reflected in the consolidated balance sheets for cash and cash equivalents, accounts receivable, accounts payable and notes payable approximate their respective fair values due to the short-term maturities of these instruments. The fair value of the Company's long-term debt relating to Bonds and SRF Notes is based on quoted market prices for similar issues. Under the fair value hierarchy, the fair value of cash and cash equivalents is classified as a Level 1 measurement and the fair value of notes payable and the Bonds and SRF Bonds in the table below are classified as Level 2 measurements. The carrying amount and fair value of the Company's bonds were as follows:

(Thousands of Dollars) At December 31, 2014 2013 Carrying Fair Carrying Fair Amount Amount Value Value \$88,628 \$90,115 \$87,471 \$79,733 Bonds \$ 542 State Revolving Notes \$ 540 \$ 625 \$ 628

For other long-term debt for which there was no quoted market price and there is not an active trading market, it was not practicable to estimate their fair value (for details, including carrying value, interest rate and due date on these series of long-term debt, please refer to those series noted as "Amortizing Secured Note" and "State Revolving Trust Note" on the Consolidated Statements of Capital Stock and Long-Term Debt). The carrying amount of these instruments was \$50.8 million and \$45.0 million at December 31, 2014 and 2013, respectively. Customer advances for construction have a carrying amount of \$22.0 million and \$21.8 million at December 31, 2014 and 2013, respectively. Their relative fair values cannot be accurately estimated since future refund payments depend on several variables, including new customer connections, customer consumption levels and future rate increases.

Note 7 - Employee Benefit Plans

Pension Benefits

The Company's Pension Plan covers all active employees hired prior to April 1, 2007. Employees hired after March 31, 2007 are not eligible to participate in this plan, but can participate in a defined contribution profit sharing plan that provides an annual contribution at the discretion of the Company, based upon a percentage of the participants' compensation. In order to be eligible for contribution, the eligible employee must be employed by the Company on December 31st of the year to which the contribution relates. In addition, the Company maintains an unfunded supplemental plan for its executive officers. The Accumulated Benefit Obligation for the Company's Pension Plan at December 31, 2014 and 2013 was \$61.9 million and \$47.5 million, respectively.

Other Benefits

The Company's Other Benefits Plan covers substantially all of its current retired employees. Employees hired after March 31, 2007 are not eligible to participate in this plan. Coverage includes healthcare and life insurance. Accrued retirement benefit costs are recorded each year. Effective January 1, 2013, the Company amended a provision of the Other Benefits Plan that requires employees retiring in 2013 and beyond to contribute a higher percentage towards their healthcare insurance premiums. The amendment resulted in a \$10.2 million decrease in the Company's Employee Benefit Plans' Liability, and related Regulatory Asset, as of January 1, 2013.

Regulatory Treatment of Over/Underfunded Retirement Obligations

Because the Company is subject to regulation in the states in which it operates, it is required to maintain its accounts in accordance with the regulatory authority's rules and guidelines, which may differ from other authoritative accounting pronouncements. In those instances, the Company follows the guidance of ASC 980, *Regulated Operations*. Based on prior regulatory practice, and in accordance with the guidance in ASC 980, *Regulated Operations*, the Company records underfunded Pension Plan and Other Benefits Plan obligation costs, which otherwise would be recognized in Other Comprehensive Income under ASC 715, *Compensation – Retirement Benefits*, as a Regulatory Asset, and expects to recover those costs in rates charged to customers.

The Company uses a December 31 measurement date for all of its employee benefit plans. The table below sets forth information relating to the Company's Pension Plan and Other Benefits Plan for 2014 and 2013.

(Thousands of Dollars)

	(Inousands of Dollars)							
		Pensio	lan	Other Bei	ts Plan			
		December 31,						
		2014		2013		2014		2013
Change in Projected Benefit Obligation:								
Beginning Balance	\$	56,041	\$	62,817	\$	37,212	\$	50,608
Plan Amendment*		-		-		-		(10,244)
Service Cost		1,894		2,300		1,032		1,338
Interest Cost		2,682		2,468		1,792		1,594
Actuarial (Gain) Loss		16,429		(9,694)		10,092		(5,595)
Benefits Paid		(2,003)		(1,850)		(550)		(489)
Ending Balance	\$	75,043	\$	56,041	\$	49,578	\$	37,212

^{*}See discussion of Other Benefits Plan amendment in "Other Benefits" above.

	(Thousands of Dollars)								
		Pension Plan O					Other Benefits Plan		
		December 31,							
		2014		2013		2014	2013		
Change in Fair Value of Plan Assets:									
Beginning Balance	\$	46,443	\$	37,904	\$	25,145	\$	20,408	
Actual Return on Plan Assets		3,603		6,779		1,243		2,553	
Employer Contributions		3,580		3,610		1,697		2,673	
Benefits Paid		(2,003)		(1,850)		(550)		(489)	
Ending Balance	\$	51,623	\$	46,443	\$	27,535	\$	25,145	
Funded Status	\$	(23,420)	\$	(9,598)	\$	(22,043)	\$	(12,067)	

(Thousands of Dollars)

Pension Plan	Other Benefits Plan
Decem	ber 31,

	2014	2013	2014		2013
Amounts Recognized in the Consolidated					
Balance Sheets consist of:					
Current Liability	328	330		-	-
Noncurrent Liability	23,092	9,268	22	,043	12,067
Net Liability Recognized	\$ 23,420	\$ 9,598	\$ 22,	043 \$	12,067

(Thousands of Dollars)

	Pension Plan						Other Benefits Plan					
				\mathbf{Y}	ear	's Ended	De	December 31,				
		2014		2013		2012		2014		2013		2012
Components of Net Periodic Benefit Cost												
Service Cost	\$	1,894	\$	2,300	\$	2,198	\$	1,032	\$	1,338	\$	1,784
Interest Cost		2,682		2,468		2,417		1,792		1,594		1,868
Expected Return on Plan Assets		(3,534)		(2,894)		(2,458)		(1,937)		(1,622)		(1,258)
Amortization of Net Transition Obligation		-		-		-		-		-		135
Amortization of Net Actuarial Loss		416		1,632		1,549		1,413		2,066		1,765
Amortization of Prior Service Cost/(Credit)		2		10		10		(1,728)		(1,728)		
Net Periodic Benefit Cost	\$	1,460	\$	3,516	\$	3,716	\$	572	\$	1,648	\$	4,294

Amounts that are expected to be amortized from Regulatory Assets into Net Periodic Benefit Cost in 2015 are as follows:

	(Thousands	of Dollars)
		Other
	Pension	Benefits
	Plan	Plan
Actuarial Loss	\$1,646	\$2,261
Prior Service Credit	-	(1,728)

The discount rate and compensation increase rate for determining our postretirement benefit plans' benefit obligations and costs as of December 31, 2014, 2013 and 2012, respectively, are as follows:

		Pension Pla	an	Other Benefits Plan			
	2014	2013	2012	<u>2014</u>	<u>2013</u>	<u>2012</u>	
Weighted Average Assumptions:							
Expected Return on Plan Assets	7.50%	7.50%	7.50%	7.50%	7.50%	7.50%	
Discount Rate for:							
Benefit Obligation	3.91%	4.87%	3.99%	3.91%	4.87%	3.99%	
Benefit Cost	4.87%	3.99%	4.37%	4.87%	3.99%	4.37%	
Compensation Increase for:							
Benefit Obligation	3.00%	3.00%	3.00%	3.00%	3.00%	3.00%	
Benefit Cost	3.00%	3.00%	3.00%	3.00%	3.00%	3.00%	

The compensation increase assumption for the Other Benefits Plan is attributable to life insurance provided to qualifying employees upon their retirement. The insurance coverage will be determined based on the employee's base compensation as of their retirement date.

The Company adopted the use of the recently issued Society of Actuaries' mortality table (RP 2014). RP 2014 was used in the determination of our postretirement benefit obligations as of December 31, 2014 and costs for 2015. Use of the RP 2014 mortality table, which extends the assumed life expectancies of our postretirement benefit plan participants, resulted in significant increases to our postretirement benefit obligations as of December 31, 2014 and is expected to increase our costs in 2015.

For the 2014 valuation, costs and obligations for our Other Benefits Plan assumed a 9.0% annual rate of increase in the per capita cost of covered healthcare benefits in 2015 with the annual rate of increase declining 1.0% per year for 2016-2018 and 0.5% per year for 2019-2020, resulting in an annual rate of increase in the per capita cost of covered healthcare benefits of 5% by year 2020.

A one-percentage point change in assumed healthcare cost trend rates would have the following effects on the Other Benefits Plan:

	(Thousand	s of Dollars)
	1 Percen	tage Point
	Increase	Decrease
Effect on Current Year's Service and Interest Cost	\$ 570	\$ (443)
Effect on Projected Benefit Obligation	\$ 9,404	\$ (7,298)

The following benefit payments, which reflect expected future service, are expected to be paid:

	(Thousan	ds of Dollars)
Year	Pension Plan	Other Benefits Plan
2015	\$ 2,056	\$ 885
2016	2,031	1,051
2017	2,315	1,269
2018	2,392	1,443
2019	2,405	1,629
2020-2024	_17,554	10,060
Totals	\$28,753	\$16,337

Benefit Plans Assets

The allocation of plan assets at December 31, 2014 and 2013 by asset category is as follows:

	Pension	Plan	Other Bene	fits Plan		
Asset Category	<u>2014</u>	<u>2013</u>	<u>2014</u>	<u>2013</u>	Target	Range
Equity Securities	60.7%	65.4%	49.5%	47.8%	60%	30-70%
Debt Securities	35.8%	32.1%	47.5%	47.9%	38%	25-70%
Cash	1.2%	0.8%	2.8%	3.6%	2%	0-10%
Real Estate/Commodities	2.3%	1.7%	0.2%	0.7%	0%	0-5%
Total	100.0%	100.0%	100.0%	100.0%		

Two outside investment firms each manage a portion of the Pension Plan asset portfolio. One of those investment firms also manages the Other Benefits Plan asset portfolio. Quarterly meetings are held between the Company's Pension Committee of the Board of Directors and the investment managers to review their performance and asset allocation. If the actual asset allocation is outside the targeted range, the Pension Committee reviews current

market conditions and advice provided by the investment managers to determine the appropriateness of rebalancing the portfolio.

The objective of the Company is to maximize the long-term return on retirement plan assets, relative to a reasonable level of risk, maintain a diversified investment portfolio and maintain compliance with the Employee Retirement Income Security Act of 1974. The expected long-term rate of return is based on the various asset categories in which plan assets are invested and the current expectations and historical performance for these categories.

Equity securities include Middlesex common stock in the amounts of \$0.9 million (1.8% of total Pension Plan assets) and \$0.8 million (1.8% of total Pension Plan assets) as of December 31, 2014 and 2013, respectively.

Fair Value Measurements

Accounting guidance provides a fair value hierarchy that prioritizes the inputs to valuation techniques used to measure fair value. The hierarchy gives the highest priority to unadjusted quoted prices in active markets for identical assets or liabilities (Level 1 measurements) and the lowest priority to unobservable inputs (Level 3 measurements). The three levels of the fair value hierarchy are described as follows:

- Level 1 Inputs to the valuation methodology are unadjusted quoted market prices for identical assets or liabilities in accessible active markets.
- Level 2 Inputs to the valuation methodology that are observable, either directly or indirectly, such as quoted prices for similar assets or liabilities; quoted prices in markets that are not active; or other inputs that are observable or can be corroborated by observable market data for substantially the full term of the assets or liabilities. If the asset or liability has a specified contractual term, the Level 2 input must be observable for substantially the full term of the asset or liability.
- Level 3 Inputs to the valuation methodology are unobservable and significant to the fair value measurement.

Certain investments in cash and cash equivalents, equity securities, and commodities are valued based on quoted market prices in active markets and are classified as Level 1 investments. Certain investments in cash and cash equivalents, equity securities and fixed income securities are valued using prices received from pricing vendors that utilize observable inputs and are therefore classified as Level 2 investments.

The following table presents Middlesex's Pension Plan assets measured and recorded at fair value within the fair value hierarchy as of December 31, 2014 (amounts in thousands):

	Level 1	Leve	Level 2 L		Level 3		Total
Mutual Funds:							
Small Cap Core	\$ 261	\$	-	\$	-		261
Small Cap Value	876		-		-		876
Mid Cap Core	1,013		-		-		1,013
Mid Cap Value	627		-		-		627
Large Cap Blend	1,187		-		-		1,187
Large Cap Core	15,321		-		-		15,321
Foreign Large Core	989		-		-		989
Foreign Large Growth	449		-		-		449
Foreign Large Blend	2,566		-		-		2,566
Diversified Emerging Markets	737		-		-		737
Intermediate Term Bond	9,824		-		-		9,824
World Bond	8,668		-		-		8,668
Money Market Funds:							
Cash and Cash Equivalents	127		386		-		513
Common Equity Securities:							
Non-Financial Services	280		-		-		280
Financial Services	1,656		-		-		1,656
Utilities	1,504		-		-		1,504
Consumer Growth	1,123		-		-		1,123
Consumer Staples	459		-		-		459
Consumer Cyclicals	922		-		-		922
Industrial Resources	155		-		-		155
Capital Equipment	453		-		-		453
Technology	1,328		-		-		1,328
Energy	712				-		712
Total Investments	\$ 51,237	\$	386	\$	-	\$	51,623

The following table presents Middlesex's Pension Plan assets measured and recorded at fair value within the fair value hierarchy as of December 31, 2013 (amounts in thousands):

	Level 1		Level 2	\mathbf{L}	evel 3	Total
Mutual Funds:						
Small Cap Core	\$ 191	\$	-	\$	-	191
Small Cap Value	278		-		-	278
Mid Cap Growth	1,015		-		-	1,015
Mid Cap Value	555		-		-	555
Large Cap Core	13,916		-		-	13,916
Foreign Small Mid Growth	298		-		-	298
Foreign Large Core	863		-		-	863
Foreign Large Growth	457					457
Foreign Large Blend	2,439		-		-	2,439
Pacific Asia/ex-Japan Stock	157					157
Diversified Emerging Markets	590		-		-	590
Intermediate Term Bond	14,909		-		-	14,909
Real Asset	1,074		-		-	1,074
Money Market Funds:						
Cash and Cash Equivalents	44		313		-	357
Common Equity Securities:						
Non-Financial Services	147		-		-	147
Financial Services	1,882		-		-	1,882
Utilities	1,433		-		-	1,433
Consumer Growth	1,665		-		-	1,665
Consumer Staples	392		-		-	392
Consumer Cyclicals	1,063		-		-	1,063
Industrial Resources	149		-		-	149
Capital Equipment	419		-		-	419
Technology	1,319		-		-	1,319
Energy	875		-		-	875
Total Investments	\$ 46,130	\$	313	\$	-	\$ 46,443

The following table presents Middlesex's Other Benefits Plan assets measured and recorded at fair value within the fair value hierarchy as of December 31, 2014 (amounts in thousands):

	Level 1	Level 2	Level 3	Total
Mutual Funds:				
Small Cap Core	\$ 491	\$ -	\$ -	\$ 491
Small Cap Growth	82	-	-	82
Mid Cap Core	292	-	-	292
Mid Cap Growth	121	-	-	121
Mid Cap Value	768	-	-	768
Large Cap Core	10,516	-	-	10,516
Foreign Small Mid Growth	119	-	-	119
Foreign Large Core	735	-	-	735
Foreign Large Value	113	-	-	113
Diversified Emerging Markets	371	-	-	371
Real Estate Index	62	-	-	62
Money Market Funds:				
Cash and Cash Equivalents	450	332	-	782
Preferred Equity Securities	221	-	-	221
Agency/US/State/Municipal Debt	 -	12,862	-	12,862
Total Investments	\$ 14,341	\$ 13,194	\$ -	\$ 27,535

The following table presents Middlesex's Other Benefits Plan assets measured and recorded at fair value within the fair value hierarchy as of December 31, 2013 (amounts in thousands):

	 Level 1	Level 2	Level 3	Total
Mutual Funds:				
Small Cap Core	\$ 290	\$ -	\$ -	\$ 290
Mid Cap Core	264	-	-	264
Mid Cap Growth	470	-	-	470
Mid Cap Value	658	-	-	658
Large Cap Core	8,650	-	-	8,650
Foreign Small Mid Growth	361	-	-	361
Foreign Large Core	780	-	-	780
Foreign Large Growth	151	-	-	151
Foreign Large Value	86	-	-	86
Pacific Asia/ex-Japan Stock	125			125
Diversified Emerging Markets	195	-	-	195
Preferred Stock Index	110	-	-	110
Real Estate Index	59	-	-	59
Money Market Funds:				
Cash and Cash Equivalents	-	895	-	895
Agency/US/State/Municipal Debt	767	11,161	-	11,928
Commodities	123	-	-	123
Total Investments	\$ 13,089	\$ 12,056	\$ -	\$ 25,145

Benefit Plans Contributions

For the Pension Plan, Middlesex made total cash contributions of \$3.6 million in 2014 and expects to make approximately \$3.3 million of cash contributions in 2015.

For the Other Benefits Plan, Middlesex made total cash contributions of \$1.7 million in 2014 and expects to make approximately \$1.7 million of cash contributions in 2015.

401(k) Plan

The Company has a 401(k) defined contribution plan, which covers substantially all employees with more than 1,000 hours of service. Under the terms of the Plan, the Company matches 100% of a participant's contributions, which do not exceed 1% of a participant's compensation, plus 50% of a participant's contributions exceeding 1%, but not more than 6%. The Company's matching contributions were \$0.6 million, \$0.5 million and \$0.5 million for the years ended December 31, 2014, 2013 and 2012, respectively.

For those employees hired after March 31, 2007 and still actively employed on December 31, 2014, the Company approved and will fund discretionary contribution of \$0.3 million, which was based on 5.0% of eligible 2014 compensation. For the years ended December 31, 2013 and 2012, the Company made discretionary contributions of \$0.3 million and \$0.2 million, respectively, for those qualifying employees.

Stock-Based Compensation

The Company has a stock compensation plan for certain management employees (the 2008 Restricted Stock Plan). The Company maintains an escrow account for 0.1 million shares of the Company's common stock for the 2008 Restricted Stock Plan. Such stock is subject to an agreement requiring forfeiture by the employee in the event of termination of employment within five years of the award other than as a result of retirement, death, disability or change in control. The maximum number of shares authorized for grant under the 2008 Restricted Stock Plan is 0.3 million shares, for which 0.2 million remain as unissued shares.

The Company recognizes compensation expense at fair value for the restricted stock awards in accordance with ASC 718, *Compensation – Stock Compensation*. Compensation expense is determined by the market value of the stock on the date of the award and is being amortized over a five-year period.

The following table presents information on the 2008 Restricted Stock Plan:

		Unearned	Weighted
	Shares	Compensation	Average
	(thousands)	(thousands)	Grant Price
Balance, January 1, 2012	108	\$1,079	
Granted	21	408	\$19.35
Vested	(15)	-	
Forfeited	-	-	
Amortization of Compensation Expense	-	(448)	
Balance, December 31, 2012	114	\$1,039	
Granted	28	589	\$21.20
Vested	(24)	-	
Forfeited	(1)	(12)	
Amortization of Compensation Expense	-	(400)	
Balance, December 31, 2013	117	\$1,216	
Granted	33	711	\$21.46
Vested	(22)	-	
Forfeited	(1)	(10)	
Amortization of Compensation Expense		(434)	
Balance, December 31, 2014	127	\$1,483	

The fair value of vested restricted shares was \$0.5 million, \$0.5 million and \$0.3 million for the years ended December 31, 2014, 2013 and 2012, respectively.

Note 8 – Business Segment Data

The Company has identified two reportable segments. One is the regulated business of collecting, treating and distributing water on a retail and wholesale basis to residential, commercial, industrial and fire protection customers in parts of New Jersey, Delaware and Pennsylvania. This segment also includes regulated wastewater systems in New Jersey and Delaware. The Company is subject to regulations as to its rates, services and other matters by the states of New Jersey, Delaware and Pennsylvania with respect to utility service within these states. The other segment is primarily comprised of non-regulated contract services for the operation and maintenance of municipal and private water and wastewater systems in New Jersey and Delaware.

Inter-segment transactions relating to operational costs are treated as pass-through expenses. Finance charges on inter-segment loan activities are based on interest rates that are below what would normally be charged by a third party lender.

(Thousands of Dollars) Years Ended December 31,

	y ears En	iaea December 31,	
Operations by Segments:	2014	2013	2012
Revenues:			
Regulated	\$ 103,556	\$ 100,910	\$ 98,021
Non – Regulated	14,143	14,463	12,851
Inter-segment Elimination	(560)	(527)	(493)
Consolidated Revenues	\$ 117,139	\$ 114,846	\$ 110,379
Consolidated Revenues	Ψ 117,137	ψ 11+,0+0	\$ 110,577
Operating Income:			
Regulated	\$ 32,000	\$ 28,744	\$ 25,944
Non – Regulated	2,392	2,226	1,703
Consolidated Operating Income	\$ 34,392	\$ 30,970	\$ 27,647
Depreciation:			
Regulated	\$ 11,262	\$ 10,807	\$ 10,241
Non – Regulated	182	181	168
Consolidated Depreciation	\$ 11,444	\$ 10,988	\$ 10,409
Other Income (Expense), Net:	4.55	Φ 020	Ф. 1.400
Regulated	\$ 157	\$ 828	\$ 1,489
Non – Regulated	(75)	(14)	94
Inter-segment Elimination	(485)	(723)	(726)
Consolidated Other Income (Expense), Net	\$ (403)	\$ 91	\$ 857
Interest Communication			
Interest Expense:	¢ 5.607	¢ 5007	¢ (725
Regulated	\$ 5,607	\$ 5,807	\$ 6,725
Non – Regulated	91	97	96
Inter-segment Elimination	(91)	(97)	(96)
Consolidated Interest Charges	\$ 5,607	\$ 5,807	\$ 6,725
Income Taxes:			
Regulated	\$ 8,907	\$ 7,635	\$ 6,579
Non – Regulated	1,030	986	804
Consolidated Income Taxes	\$ 9,937	\$ 8,621	\$ 7,383
Consolidated income Taxes	\$ 9,931	\$ 0,021	\$ 7,363
Net Income:			
Regulated	\$ 17,249	\$ 15,504	\$ 13,500
Non – Regulated	1,196	1,129	896
Consolidated Net Income	\$ 18,445	\$ 16,633	\$ 14,396
	÷ 10,	+ +0,000	+,
Capital Expenditures:			
Regulated	\$ 22,498	\$ 19,894	\$ 21,149
Non – Regulated	98	186	429
Total Capital Expenditures	\$ 22,596	\$ 20,080	\$ 21,578
<u> </u>	<u> </u>	<u> </u>	

(Thousands of Dollars)

	As of December 31, 2014	As of December 31, 2013	
Assets:			
Regulated	\$574,854	\$529,381	
Non – Regulated	7,252	8,887	
Inter-segment Elimination	(6,334)	(7,927)	
Consolidated Assets	\$575,772	\$530,341	

Note 9 - Quarterly Operating Results - Unaudited

Operating results for each quarter of 2014 and 2013 are as follows:

(Thousands of Dollars, Except per Share Data)

2014	1 st	2^{nd}	3 rd	4 th	Total
Operating Revenues	\$ 27,173	\$ 29,190	\$ 32,669	\$ 28,107	\$ 117,139
Operating Income	5,967	8,747	11,620	8,058	34,392
Net Income	3,169	4,728	6,758	3,790	18,445
Basic Earnings per Share	\$ 0.20	\$ 0.29	\$ 0.42	\$ 0.23	\$ 1.14
Diluted Earnings per Share	\$ 0.20	\$ 0.29	\$ 0.42	\$ 0.22	\$ 1.13
2013	1 st	2^{nd}	3^{rd}	4 th	Total
2013	1 st	2 nd	3 rd	4 th	Total
2013 Operating Revenues	1 st \$ 27,038	2 nd \$ 29,102	3 rd \$ 31,285	4 th \$ 27,421	Total \$ 114,846
	1	_		<u> </u>	
Operating Revenues	\$ 27,038	\$ 29,102	\$ 31,285	\$ 27,421	\$ 114,846
Operating Revenues Operating Income	\$ 27,038 5,865	\$ 29,102 8,171	\$ 31,285 10,270	\$ 27,421 6,664	\$ 114,846 30,970

The information above, in the opinion of the Company, includes all adjustments consisting only of normal recurring accruals necessary for a fair presentation of such amounts. The business of the Company is subject to seasonal fluctuation with the peak period usually occurring during the summer months. The quarterly earnings per share amounts above may differ from previous filings due to the effects of rounding.

ITEM 9. CHANGES IN AND DISAGREEMENTS WITH ACCOUNTANTS ON ACCOUNTING AND FINANCIAL DISCLOSURE.

None.

ITEM 9A. CONTROLS AND PROCEDURES

(1) Disclosure controls and procedures are controls and other procedures that are designed to ensure that information required to be disclosed in Company reports filed or submitted under the Exchange Act is recorded, processed, summarized and reported, within the time periods specified in the Securities and Exchange Commission's rules and forms. Disclosure controls and procedures include, without limitation, controls and procedures designed to ensure that information required to be disclosed in Company reports filed under the Exchange Act is accumulated and communicated to management, including the Company's Chief Executive Officer and Chief Financial Officer as appropriate, to allow timely decisions regarding disclosure.

As required by Rule 13a-15 under the Exchange Act, an evaluation of the effectiveness of the design and operation of the Company's disclosure controls and procedures was conducted by the Company's Chief Executive Officer along with the Company's Chief Financial Officer for the quarter ended December 31, 2014. Based upon that evaluation the Company's Chief Executive Officer and the Company's Chief Financial Officer concluded:

- (a) Disclosure controls and procedures were effective as of the end of the period covered by this report.
- (b) No changes in internal control over financial reporting occurred during our most recent fiscal quarter that has materially affected, or are reasonably likely to materially affect, internal control over financial reporting. Accordingly, management believes the consolidated financial statements included in this report fairly present in all material respects our financial condition, results of operations and cash flows for the periods presented.

(2) Management's Report on Internal Control Over Financial Reporting

The management of Middlesex Water Company (Middlesex or the Company) is responsible for establishing and maintaining adequate internal control over financial reporting as defined in Exchange Act Rule 13A-15(f) and 15d-15(f). Middlesex's internal control system was designed to provide reasonable assurance to the Company's management and Board of Directors of adequate preparation and fair presentation of the published financial statements.

All internal control systems, no matter how well designed, have inherent limitations. Therefore, even those systems determined to be effective can provide only reasonable assurance with respect to the adequacy of financial statement preparation and presentation. Middlesex's management assessed the effectiveness of the Company's internal control over financial reporting as of December 31, 2014. In making this assessment, management used the criteria set forth by the Committee of Sponsoring Organizations of the Treadway Commission (COSO) in *Internal Control-Integrated Framework* (2013 framework). Based on our assessment, we believe that as of December 31, 2014, the Company's internal control over financial reporting is operating as designed and is effective based on those criteria.

Middlesex's independent registered public accounting firm has audited the effectiveness of our internal control over financial reporting as of December 31, 2014 as stated in their report which is included herein.

/s/ Dennis W. Doll
Dennis W. Doll
President and
Chief Executive Officer

/s/ A. Bruce O'Connor
A. Bruce O'Connor
Vice President, Treasurer and
Chief Financial Officer

Iselin, New Jersey March 5, 2015

(3) Report of Independent Registered Public Accounting Firm

Report of Independent Registered Public Accounting Firm

Board of Directors and Stockholders Middlesex Water Company

We have audited Middlesex Water Company's (the "Company") internal control over financial reporting as of December 31, 2014 based on criteria established in *Internal Control—Integrated Framework* issued by the Committee of Sponsoring Organizations of the Treadway Commission (2013 framework). Middlesex Water Company's management is responsible for maintaining effective internal control over financial reporting, and for its assessment of the effectiveness of internal control over financial reporting, included in the accompanying Management's Report on Internal Control over Financial Reporting. Our responsibility is to express an opinion on the Company's internal control over financial reporting based on our audit.

We conducted our audit in accordance with the standards of the Public Company Accounting Oversight Board (United States). Those standards require that we plan and perform the audit to obtain reasonable assurance about whether effective internal control over financial reporting was maintained in all material respects. Our audit of internal control over financial reporting included obtaining an understanding of internal control over financial reporting, assessing the risk that a material weakness exists, and testing and evaluating the design and operating effectiveness of internal control based on the assessed risk. Our audit also included performing such other procedures as we considered necessary in the circumstances. We believe that our audit provides a reasonable basis for our opinion.

An entity's internal control over financial reporting is a process designed to provide reasonable assurance regarding the reliability of financial reporting and the preparation of financial statements for external purposes in accordance with accounting principles generally accepted in the United States of America. An entity's internal control over financial reporting includes those policies and procedures that (1) pertain to the maintenance of records that, in reasonable detail, accurately and fairly reflect the transactions and dispositions of the assets of the entity; (2) provide reasonable assurance that transactions are recorded as necessary to permit preparation of financial statements in accordance with generally accepted accounting principles, and that receipts and expenditures of the entity are being made only in accordance with authorizations of management and directors of the entity; and (3) provide reasonable assurance regarding prevention or timely detection of unauthorized acquisition, use, or disposition of the entity's assets that could have a material effect on the financial statements.

Because of its inherent limitations, internal control over financial reporting may not prevent or detect misstatements. Also, projections of any evaluation of effectiveness to future periods are subject to the risk that controls may become inadequate because of changes in conditions, or that the degree of compliance with the policies or procedures may deteriorate.

In our opinion, Middlesex Water Company maintained, in all material respects, effective internal control over financial reporting as of December 31, 2014, based on criteria established in *Internal Control—Integrated Framework* issued by the Committee of Sponsoring Organizations of the Treadway Commission (2013 framework).

We also have audited, in accordance with the standards of the Public Company Accounting Oversight Board (United States), the consolidated balance sheets and consolidated statements of capital stock and long-term debt and the related consolidated statements of income, common stockholders' equity, and cash flows of Middlesex Water Company and our report dated March 5, 2015 expressed an unqualified opinion.

/s/ Baker Tilly Virchow Krause, LLP

Philadelphia, Pennsylvania March 5, 2015

ITEM 9B. OTHER INFORMATION.

None.

PART III

ITEM 10. DIRECTORS, EXECUTIVE OFFICERS AND CORPORATE GOVERNANCE.

Information with respect to Directors of Middlesex Water Company is included in Middlesex Water Company's Proxy Statement for the 2015 Annual Meeting of Stockholders and is incorporated herein by reference.

Information regarding the Executive Officers of Middlesex Water Company is included under Item 1. in Part I of this Annual Report.

ITEM 11. EXECUTIVE COMPENSATION.

This Information for Middlesex Water Company is included in Middlesex Water Company's Proxy Statement for the 2015 Annual Meeting of Stockholders and is incorporated herein by reference.

ITEM 12. SECURITY OWNERSHIP OF CERTAIN BENEFICIAL OWNERS AND MANAGEMENT AND RELATED STOCKHOLDER MATTERS.

This information for Middlesex Water Company is included in Middlesex Water Company's Proxy Statement for the 2015 Annual Meeting of Stockholders and is incorporated herein by reference.

ITEM 13. CERTAIN RELATIONSHIPS AND RELATED TRANSACTIONS, AND DIRECTOR INDEPENDENCE.

This information for Middlesex Water Company is included in Middlesex Water Company's Proxy Statement for the 2015 Annual Meeting of Stockholders and is incorporated herein by reference.

ITEM 14. PRINCIPAL ACCOUNTING FEES AND SERVICES.

This information for Middlesex Water Company is included in Middlesex Water Company's Proxy Statement for the 2015 Annual Meeting of Stockholders and is incorporated herein by reference.

PART IV

ITEM 15. EXHIBITS AND FINANCIAL STATEMENT SCHEDULES.

1. The following Financial Statements and Supplementary Data are included in Part II- Item 8. of this Annual Report:

Consolidated Balance Sheets at December 31, 2014 and 2013.

Consolidated Statements of Income for each of the three years in the period ended December 31, 2014.

Consolidated Statements of Cash Flows for each of the three years in the period ended December 31, 2014.

Consolidated Statements of Capital Stock and Long-term Debt as of December 31, 2014 and 2013.

Consolidated Statements of Common Stockholders' Equity for each of the three years in the period ended December 31, 2014.

Notes to Consolidated Financial Statements.

2. Financial Statement Schedules

All Schedules are omitted because of the absence of the conditions under which they are required or because the required information is shown in the financial statements or notes thereto.

3. Exhibits

See Exhibit listing immediately following the signature page.

SIGNATURES

Pursuant to the requirements of Section 13 or 15(d) of the Securities and Exchange Act of 1934, the registrant has duly caused this report to be signed on its behalf by the undersigned, thereunto duly authorized.

MIDDLESEX WATER COMPANY

By: /s/ Dennis W. Doll

Dennis W. Doll

President and Chief Executive Officer

Date: March 5, 2015

Pursuant to the requirements of the Securities and Exchange Act of 1934, this report has been signed below by the following persons, on behalf of the registrant and in the capacities indicated on March 5, 2015.

By: /s/ A. Bruce O'Connor

A. Bruce O'Connor

Vice President, Treasurer and Chief Financial Officer

(Principal Financial Officer and Principal Accounting Officer)

By: /s/ Dennis W. Doll

Dennis W. Doll

Chairman of the Board, President, Chief Executive Officer and Director

(Principal Executive Officer)

By: /s/ James F. Cosgrove Jr.

James F. Cosgrove Jr.

Director

By: /s/ John C. Cutting

John C. Cutting

Director

By: /s/ Steven M. Klein

Steven M. Klein

Director

By: /s/ Amy B. Mansue

Amy B. Mansue

Director

By: /s/ John R. Middleton, M.D.

John R. Middleton, M.D.

Director

By: /s/ Walter G. Reinhard

Walter G. Reinhard

Director

By: /s/ Jeffries Shein

Jeffries Shein

Director

Exhibits designated with an asterisk (*) are filed herewith. The exhibits not so designated have heretofore been filed with the Commission and are incorporated herein by reference to the documents indicated in the previous filing columns following the description of such exhibits. Exhibits designated with a dagger (t) are management contracts or compensatory plans.

		Previous Registration	Filing's Exhibit
Exhibit No.	Document Description	No.	No.
3.1	Certificate of Amendment to the Restated Certificate of Incorporation, filed with the State of New Jersey on June 19, 1997, included as Exhibit 3.1 to the Company's Current Report on Form 8-K filed April 30, 2010.		
3.2	Certificate of Amendment to the Restated Certificate of Incorporation, filed with the State of New Jersey on May 27, 1998, filed as Exhibit 3.1 of the Company's 1998 Form 10-K.		
3.3	Certificate of Correction of Middlesex Water Company filed with the State of New Jersey on April 30, 1999, filed as Exhibit 3.3 of the Company's 2003 Form 10-K/A-2.		
3.4	Certificate of Amendment to the Restated Certificate of Incorporation Middlesex Water Company, filed with the State of New Jersey on February 17, 2000, filed as Exhibit 3.4 of the Company's 2003 Form 10-K/A-2.		
3.5	Certificate of Amendment to the Restated Certificate of Incorporation Middlesex Water Company, filed with the State of New Jersey on June 5, 2002, filed as Exhibit 3.5 of the Company's 2003 Form 10-K/A-2.		
3.6	Certificate of Amendment to the Restated Certificate of Incorporation, filed with the State of New Jersey on June 10, 1998, filed as Exhibit 3.1 of the Company's 1998 Form 10-K.		
3.7	Bylaws of the Company, as amended, filed as Exhibit 4.1 of the Company's 2010 Second Quarter Form 10-Q.		
4.1	Form of Common Stock Certificate.	2-55058	2(a)
10.1	Copy of Purchased Water Agreement between the Company and Elizabethtown Water Company, filed as Exhibit 10 of the Company's 2006 First Quarter Form 10-Q.		
10.2	Copy of Mortgage, dated April 1, 1927, between the Company and Union County Trust Company, as Trustee, as supplemented by Supplemental Indentures, dated as of October 1, 1939 and April 1, 1949.	2-15795	4(a)-4(f)
10.3	Copy of Supplemental Indenture, dated as of July 1, 1964 and June 15, 1991, between the Company and Union County Trust Company, as Trustee.	33-54922	10.4-10.9
10.4	Copy of Supply Agreement, dated as of July 27, 2011, between the Company and the Old Bridge Municipal Utilities Authority filed as Exhibit No. 10.4 of the Company's 2011 Third Quarter Form 10-Q.		

Exhibit No.	Document Description	Previous Registration No.	Filing's Exhibit No.
10.5	Copy of Supply Agreement, dated as of July 14, 1987, between	33-31476	10.13
10.5		33-314/0	10.13
	the Company and the Marlboro Township Municipal Utilities		
10.6	Authority, as amended.		
10.6	Copy of Water Purchase Contract, dated as of		
	September 25, 2003, between the Company and the New Jersey		
	Water Supply Authority, filed as Exhibit No. 10.7 of the		
10.7	Company's 2003 Form 10-K.	22 21 4776	10.17
10.7	Copy of Treating and Pumping Agreement, dated April 9, 1984,	33-31476	10.17
10.0	between the Company and the Township of East Brunswick.	22 54022	10.24
10.8	Copy of Supply Agreement, dated June 4, 1990, between the	33-54922	10.24
10.0	Company and Edison Township.		
10.9	Copy of amended Supply Agreement, between the Company and		
	the Borough of Highland Park, filed as Exhibit No. 10.1 of the		
(1)10.10	Company's 2006 First Quarter Form 10-Q.		
(t)10.10	Copy of Supplemental Executive Retirement Plan, filed as Exhibit		
(1)10 11()	10.13 of the Company's 1999 Third Quarter Form 10-Q.		
(t)10.11(a)	Copy of 2008 Restricted Stock Plan, filed as Appendix A to the		
	Company's Definitive Proxy Statement, dated and filed		
(1)10 11 (1)	April 11, 2008.		
(t)10.11(b)	Copy of 2008 Outside Director Stock Compensation Stock Plan,		
	filed as Appendix B to the Company's Definitive Proxy		
(1)10.10()	Statement, dated and filed April 11, 2008.		
(t)10.12(a)	Change in Control Termination Agreement between Middlesex		
	Water Company and Dennis W. Doll, filed as Exhibit 10.13(a) of		
(1)10 10(1)	the Company's 2008 Form 10-K.		
(t)10.12(b)	Change in Control Termination Agreement between Middlesex		
	Water Company and A. Bruce O'Connor, filed as Exhibit		
(1)10 12()	10.13(b) of the Company's 2008 Form 10-K.		
(t)10.12(c)	Change in Control Termination Agreement between Middlesex		
	Water Company and Richard M. Risoldi, filed as Exhibit 10.13(d)		
(A) 1.0 1.2(A)	of the Company's 2008 Form 10-K.		
(t)10.12(d)	Change in Control Termination Agreement between Middlesex		
	Water Company and Lorrie B. Ginegaw, filed as Exhibit 10.13(e)		
(4)10 12(a)	of the Company's 2011 Form 10-K.		
(t)10.12(e)	Change in Control Termination Agreement between Tidewater		
	Utilities, Inc. and Gerard L. Esposito, filed as Exhibit 10.13(g) of		
(A) 1 0 1 2 (B)	the Company's 2008 Form 10-K.		
(t)10.12(f)	Change in Control Termination Agreement between Middlesex		
	Water Company and Bernadette M. Sohler, filed as Exhibit		
(t)10 12(~)	10.13(h) of the Company's 2008 Form 10-K. Change in Control Termination Agreement between Middlesey		
(t)10.12(g)	Change in Control Termination Agreement between Middlesex		
	Water Company and Jay L. Kooper, filed as Exhibit 10.13(g) of		
	the Company's 2014 Second Quarter Form 10-Q.		

		Previous Registration	Filing's Exhibit
Exhibit No.	Document Description	No.	No.
10.13	Copy of Transmission Agreement, dated October 16, 1992, between the Company and the Township of East Brunswick.	33-54922	10.23
10.14	Copy of Supplemental Indenture dated October 15, 1998 between Middlesex Water Company and First Union National Bank, as Trustee. Copy of Loan Agreement dated November 1, 1998 between the New Jersey Environmental Infrastructure Trust and Middlesex Water Company (Series X), filed as Exhibit No. 10.22 of the Company's 1998 Third Quarter Form 10-Q.		
10.15	Copy of Supplemental Indenture dated October 15, 1998 between Middlesex Water Company and First Union National Bank, as Trustee. Copy of Loan Agreement dated November 1, 1998 between the State of New Jersey Environmental Infrastructure Trust and Middlesex Water Company (Series Y), filed as Exhibit No. 10.23 of the Company's 1998 Third Quarter Form 10-Q.		
10.16	Copy of Operation, Maintenance and Management Services Agreement dated January 1, 1999 between the Company, City of Perth Amboy, Middlesex County Improvement Authority and Utility Service Affiliates, Inc.	333-66727	10.24
10.17	Copy of Supplemental Indenture dated October 15, 1999 between Middlesex Water Company and First Union National Bank, as Trustee and copy of Loan Agreement dated November 1, 1999 between the State of New Jersey and Middlesex Water Company (Series Z), filed as Exhibit No. 10.25 of the Company's 1999 Form 10-K.		
10.18	Copy of Supplemental Indenture dated October 15, 1999 between Middlesex Water Company and First Union National Bank, as Trustee and copy of Loan Agreement dated November 1, 1999 between the New Jersey Environmental Infrastructure Trust and Middlesex Water Company (Series AA), filed as Exhibit No. 10.26 of the Company's 1999 Form 10-K.		
10.19	Copy of Supplemental Indenture dated October 15, 2001 between Middlesex Water Company and First Union National Bank, as Trustee and copy of Loan Agreement dated November 1, 2001 between the State of New Jersey and Middlesex Water Company (Series BB). Filed as Exhibit No. 10.22 of the Company's 2001 Form 10-K.		

E 1914 N		Previous Registration	Filing's Exhibit
Exhibit No.	Document Description	No.	No.
10.20	Copy of Supplemental Indenture dated October 15, 2001		
	between Middlesex Water Company and First Union		
	National Bank, as Trustee and copy of Loan Agreement		
	dated November 1, 2001 between the New Jersey		
	Environmental Infrastructure Trust and Middlesex Water		
	Company (Series CC). Filed as Exhibit No. 10.22 of the		
10.01	Company's 2001 Form 10-K.		
10.21	Copy of Supplemental Indenture dated October 15, 2004		
	between Middlesex Water Company and Wachovia Bank, as		
	Trustee and copy of Loan Agreement dated November 1,		
	2004 between the State of New Jersey and Middlesex Water		
	Company (Series EE), filed as Exhibit No. 10.26 of the		
10.00	Company's 2004 Form 10-K.		
10.22	Copy of Supplemental Indenture dated October 15, 2004		
	between Middlesex Water Company and Wachovia Bank, as		
	Trustee and copy of Loan Agreement dated November 1,		
	2004 between the New Jersey Environmental Infrastructure		
	Trust and Middlesex Water Company (Series FF), filed as		
*10.22 (1)	Exhibit No. 10.27 of the Company's 2004 Form 10-K.		
*10.23 (1)	Copy of Promissory Notes and Amendment to Combination Water Utility Real Estate Mortgage and Security Agreement,		
	by Tidewater Utilities, Inc., dated October 15, 2015.		
10.24	Copy of Supply Agreement, between the Company and the		
10.24	City of Rahway, filed as Exhibit No. 10.2 of the Company's		
	2006 First Quarter Form 10-Q.		
10.25	Copy of Supplemental Indenture dated October 15, 2006		
10.23	between Middlesex Water Company and U.S. Bank National		
	Association, as Trustee and copy of Loan Agreement dated		
	November 1, 2006 between the State of New Jersey and		
	Middlesex Water Company (Series GG), filed as Exhibit No.		
	10.30 of the Company's 2006 Form 10-K.		
10.26	Copy of Supplemental Indenture dated October 15, 2006		
	between Middlesex Water Company and U.S. Bank National		
	Association, as Trustee and copy of Loan Agreement dated		
	November 1, 2006 between the New Jersey Environmental		
	Infrastructure Trust and Middlesex Water Company (Series		
	HH), filed as Exhibit No. 10.31 of the Company's 2006 Form		
	10-K.		
10.27	Copy of Loan Agreement By and Between New Jersey		
	Environmental Infrastructure Trust and Middlesex Water		
	Company dated as of November 1, 2007 (Series II), filed as		
	Exhibit No. 10.32 of the Company's 2007 Form 10-K.		

		Previous Registration	Filing's Exhibit
Exhibit No.	Document Description	No.	No.
10.28	Copy of Loan Agreement By and Between The State of New Jersey, Acting By and Through The New Jersey Department of Environmental Protection, and Middlesex Water Company dated as of November 1, 2007 (Series JJ), filed as Exhibit 10.33 of the Company's 2007 Form 10-K.		
10.29	Copy of Loan Agreement By and Between New Jersey Environmental Infrastructure Trust and Middlesex Water Company dated as of November 1, 2008 (Series KK), filed as Exhibit 10.34 of the Company's 2008 Form 10-K.		
10.30	Copy of Loan Agreement By and Between The State of New Jersey, Acting By and Through The New Jersey Department of Environmental Protection, and Middlesex Water Company dated as of November 1, 2008 (Series LL)), filed as Exhibit 10.35 of the Company's 2008 Form 10-K.		
10.31	Registration Statement, Form S-3, under Securities Act of 1933 filed July 23, 2009, relating to the Dividend Reinvestment and Common Stock Purchase Plan.	333-160757	
10.32	Renewal of Amended and Restated Line of Credit Note between registrant and PNC Bank, originally filed as Exhibit 10.33 of the Company's 2013 Second Quarter Form 10-Q.		
10.33	Uncommitted Line of Credit Letter Agreement and Master Promissory Note between registrant and Bank of America, N.A, filed as Exhibit 10.33 of the Company's 2014 Second Quarter Form 10-Q.		
10.34	Uncommitted Line of Credit Letter Agreement between registrant's wholly-owned subsidiary Utility Services Affiliates (Perth Amboy) Inc. and Bank of America, N.A, filed as Exhibit 10.34 of the Company's 2014 Second Quarter Form 10-Q.		
*10.35 (1)	Amended Promissory Note for a committed line of credit between registrant's wholly-owned subsidiary Tidewater Utilities, Inc. and CoBank, ACB.		
10.36	Copy of Loan Agreement By and Between The state of New Jersey, Acting By and Through The New Jersey Department of Environmental Protection and Middlesex Water Company, dated as of December 1, 2010 (Series MM), filed as Exhibit 10.41 of the Company's 2010 Form 10-K.		
10.37	Copy of Loan Agreement By and Between New Jersey Environmental Infrastructure Trust and Middlesex Water Company dated as of December 1, 2010 (Series NN), filed as Exhibit 10.42 of the Company's 2010 Form 10-K.		

Evbibit No	Degrament Degravinties	Previous Registration No.	Filing's Exhibit
Exhibit No.	Document Description	110.	No.
10.38	Copy of Loan Agreement By and Between The State of New Jersey, Acting By and Through The New Jersey Department of Environmental Protection and Middlesex Water Company, dated as of May 1, 2012 (Series OO), filed as Exhibit 10.43 of the Company's 2012 Second Quarter Form 10-Q.		
10.39	Copy of Loan Agreement by and Between New Jersey Environmental Infrastructure Trust and Middlesex Water Company dated as of May 1, 2012 (Series PP), filed as Exhibit 10.44 of the Company's 2012 Second Quarter Form 10-Q.		
10.40	Copy of Loan Agreement By and Between the New Jersey Economic Development Authority and Middlesex Water Company dated as of November 1, 2012 (Series QQ, RR & SS), filed as Exhibit 10.41 of the Company's 2012 Form 10-K.		
10.41	Copy of Loan Agreement By and Between The State of New Jersey, Acting By and Through The New Jersey Department of Environmental Protection and Middlesex Water Company, dated as of May 1, 2013 (Series TT), filed as Exhibit 10.42 of the Company's 2013 Second Quarter Form 10-Q.		
10.42	Copy of Loan Agreement by and Between New Jersey Environmental Infrastructure Trust and Middlesex Water Company dated as of May 1, 2013 (Series UU), filed as Exhibit 10.43 of the Company's 2013 Second Quarter Form 10-Q.		
10.43	Copy of Loan Agreement by and Between New Jersey Environmental Infrastructure Trust and Middlesex Water Company dated as of May 1, 2014 (Series VV), filed as Exhibit 10.43 of the Company's 2014 Second Quarter Form 10-Q.		
10.42	Copy of Loan Agreement by and Between New Jersey Environmental Infrastructure Trust and Middlesex Water Company dated as of May 1, 2014 (Series WW), filed as Exhibit 10.43 of the Company's 2014 Second Quarter Form 10-Q.		
*21 (1)	Middlesex Water Company Subsidiaries.		
*23.1 (1)	Consent of Independent Registered Public Accounting Firm, Baker Tilly Virchow Krause, LLP.		
*31 (1)	Section 302 Certification by Dennis W. Doll pursuant to Rules 13a-14 and 15d-14 of the Securities Exchange Act of 1934.		
*31.1 (1)	Section 302 Certification by A. Bruce O'Connor pursuant to Rules 13a-14 and 15d-14 of the Securities Exchange Act of 1934.		
*32 (1)	Section 906 Certification by Dennis W. Doll pursuant to 18 U.S.C.§1350.		
*32.1 (1)	Section 906 Certification by A. Bruce O'Connor pursuant to 18 U.S.C.§1350.		

Exhibit No.	Document Description	Previous Registration No.	Filing's Exhibit No.
		110.	110.
101.INS	XBRL Instance Document		
101.LAB	XBRL Labels Linkbase Document		
101.PRE	XBRL Presentation Linkbase Document		
101.DEF	XBRL Definition Linkbase Document		
101.SCH	XBRL Schema Document		
101.CAL	XBRL Calculation Linkbase Document		

⁽¹⁾ These documents were included in the 2014 Form 10-K, as filed with the United States Securities and Exchange Commission, and will be provided upon specific request.

BOARD OF DIRECTORS

James F. Cosgrove, Jr., P.E. ^{3, 4, 5, 6} Vice President and Principal Kleinfelder

John C. Cutting, Ph.D. 1,5,6 Senior Engineer (retired) Science Applications International Corporation

Dennis W. Doll

Chairman of the Board, President and Chief Executive Officer Middlesex Water Company

Steven M. Klein 1,2,5 President and Chief Operating Officer Northfield Bancorp, Inc., Northfield Bank

Amy B. Mansue ^{1, 2, 3, 4} President and Chief Executive Officer Children's Specialized Hospital

John R. Middleton, M.D. ^{1, 2, 3, 4} Engaged in Private Practice, ID Care

Walter G. Reinhard, Esq. 3,5 Partner Norris, McLaughlin & Marcus, P.A.

Jeffries Shein ^{2, 3, 4, 6}
Managing Partner

JGT Management Co., LLC

Committees
1 Audit

2 Compensation 3 Corporate Governance 4 Nominating

5 Pension

6 Ad Hoc Pricing

EXECUTIVE MANAGEMENT TEAM

Dennis W. Doll

Chairman of the Board, President and Chief Executive Officer

Gerard L. Esposito

President, Tidewater Utilities, Inc.

Lorrie B. Ginegaw

Vice President - Human Resources

Jay L. Kooper

Vice President, General Counsel and Secretary

A. Bruce O'Connor

Vice President, Treasurer and Chief Financial Officer

Richard M. Risoldi

Vice President - Operations and Chief Operating Officer

Bernadette M. Sohler

Vice President - Corporate Affairs

COMPANY HEADQUARTERS

Middlesex Water Company 1500 Ronson Road Iselin, NJ 08830 Telephone: 732-634-1500 www.middlesexwater.com

TRANSFER AGENT AND REGISTRAR

Broadridge Corporate Issuer Solutions (Broadridge) P.O. Box 1342 Brentwood, NY 11717 Telephone: 1-888-211-0641

E-mail: shareholder@broadridge.com/ Website: http://shareholder.broadridge.com/

middlesexwater

SHAREHOLDER ACCOUNT INQUIRIES

To review the status of your shareholder account or dividend payments, transfer shares, report a change of address or other related matters, please contact Broadridge directly by calling 1-888-211-0641.

INDEPENDENT REGISTERED PUBLIC ACCOUNTING FIRM

Baker Tilly Virchow Krause, LLP 2609 Keiser Boulevard Wyomissing, PA 19610 Telephone: 610-927-4910

MORTGAGE TRUSTEE

U.S. Bank National Association 21 South Street, 3rd Floor Morristown, NJ 07960

INVESTOR RELATIONS

Shareholders, analysts and others seeking information about Middlesex Water are invited to contact our Investor Relations Department at:

Telephone: 732-638-7549 Fax: 732-638-7515

E-mail: bsohler@middlesexwater.com

Copies of our periodic filings with the United States Securities and Exchange commission (SEC), including quarterly and annual reports, earnings releases, dividend announcements and other releases are available without charge upon request. These documents are also typically available on the Investor Relations section of our website at www.middlesexwater.com within minutes of being filed with the SEC. Shareholders wishing to receive email notification each time a press release, SEC filing or corporate event is posted to our website may arrange to do so by clicking on Investor Email Alerts on our website homepage at www.middlesexwater.com and following the prompts.

ANNUAL MEETING

The Annual Meeting of shareholders of Middlesex Water Company will be held on Tuesday, May 19, 2015, at 11:00 a.m. at the Company's Headquarters, The J. Richard Tompkins Center, 1500 Ronson Road, in Iselin, New Jersey. Shareholders of record as of March 20, 2015 will be eligible to receive notice of, and to vote at, the 2015 Annual Meeting.

STOCK LISTING

The Company's common shares trade on the NASDAQ GS (NASDAQ) Global Select Market under the trading symbol MSEX.

The following table sets forth the high and low sales price of the common stock for the periods indicated, as reported by NASDAQ, and dividends paid.

		2014			2013	
	High	Low	Dividend Paid	High	Low	Dividend Paid
Q4	\$23.68	\$19.50	\$0.1925	\$22.14	\$20.06	\$0.1900
Q3	21.76	19.60	0.1900	22.46	19.66	0.1875
Q2	22.01	19.78	0.1900	20.00	18.58	0.1875
Q1	22.09	19.06	0.1900	20.06	18.95	0.1875

DIVIDEND REINVESTMENT AND COMMON STOCK PURCHASE PLAN

The Company offers a Dividend Reinvestment Plan and Common Stock Purchase Plan which provides new and existing shareholders of its common stock with a convenient way to build ownership in the Company through the purchase of common shares from the Company and the reinvestment of their cash dividends. The Prospectus and enrollment form are available from Broadridge at http://shareholder.broadridge.com/middlesexwater and may also be accessed in the Investor Relations section at www.middlesexwater.com

2015 DIVIDEND SCHEDULE*

	Record Dates	Payment Dates
Common	February 13 May 15 August 14 November 12	March 2 June 1 September 1 December 1
Preferred	January 15 April 15 July 15 October 15	February 3 May 1 August 3 November 3

^{*}Subject to approval by Board of Directors.



A Provider of Water, Wastewater and Related Products and Services

1500 Ronson Road Iselin, New Jersey 08830-0452 732.634.1500

www.middlesexwater.com

